

Years

2019

2020

Quarter

QTR 1

QTR 3

QTR 2

QTR 4

Date

1/1/2019



12/1/2020



127.41M

Total Revenue (\$)

Smartphones

Best Selling Category

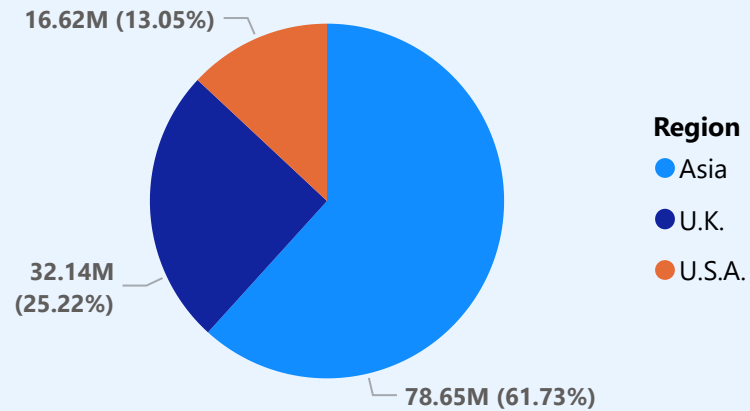
3264

Total Transactions

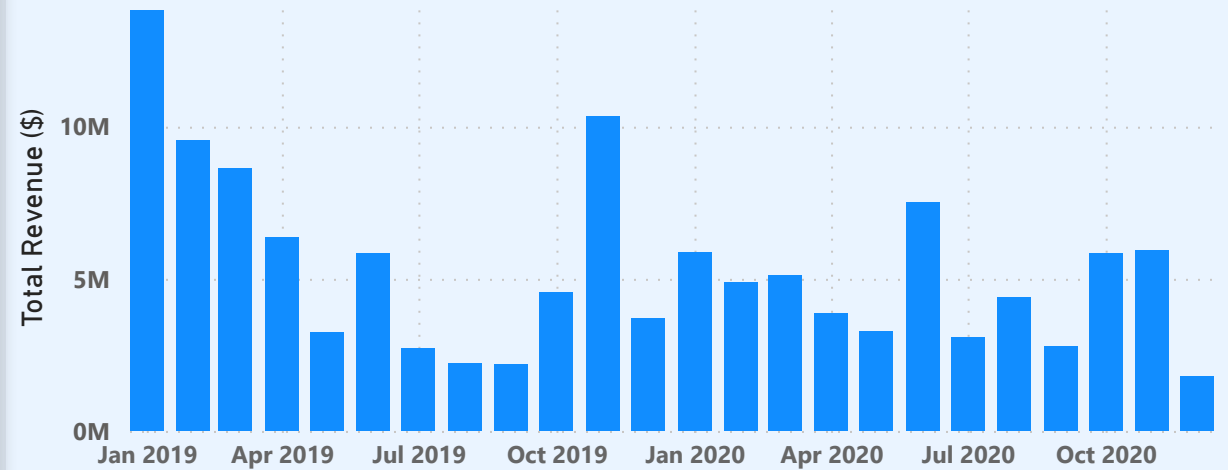
9

Market Regions


Total Revenue (\$) by Region



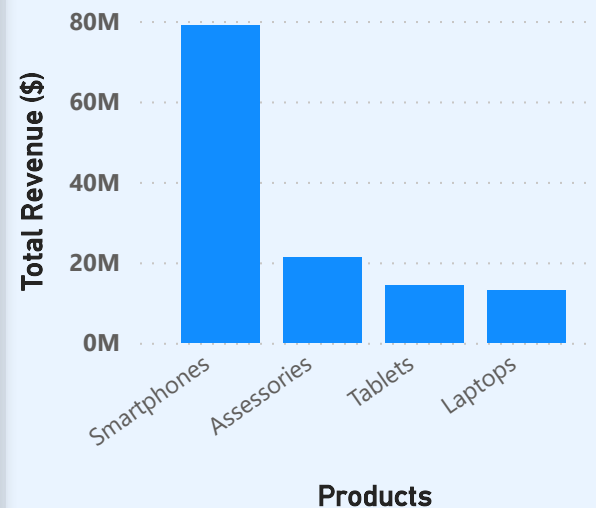
Total Revenue (\$) by Date



Total Revenue (\$) by Rank



Total Revenue (\$) by Products



Sales Reps	Total Revenue (\$)	Total Transactions
Aaron C.	2,163,330.71	192
Andrew T.	20,920,686.97	192
Bryan K.	8,273,187.89	192
Claire P.	6,930,946.28	192
Dennis C.	8,649,488.06	192
Edson L.	3,453,300.71	192
Emma J.	2,200,990.77	192
George C.	6,147,842.04	192
Jansen B.	13,743,773.06	192
Jason W.	8,313,976.45	192
Louis N.	19,008,610.84	192
Total	127,414,058.93	3264