

The Basics



Next

The
Basics



Search Results

Search
Doc ID

Barcode
Scan

Field Active List

Support

Click For Instructions	Help
Click Camera Icon  below to scan Barcode	
To SEARCH: Type in Document Identifier OR Legacy Identifier <small>Note: located on the back of printed materials in the lower left corner. Examples PP-RB-US-3558 or PPRBUS3558, or RB93558</small>	<input type="text" value="Document ID or Legacy ID"/> Search
Current Material Status	
Click to view Field Active List	Field Active List



The Material Status App allows you to search promotional materials status using 3 different methods:

1. Type the document ID
2. Scan a bar code (*starts May 1st*)
3. Run a Field Active List



You must be connected to the internet on your iPad



Only works for Lilly Promotional Pieces



Status is always up to date, including the field active list!



The Material Status App does not replace the current CIQ requirement for the Track & Retire process



Search Results

[< Previous](#)[Next >](#)

The Basics

Search Results

Search Doc ID

Barcode Scan

Field Active List

Support



No matter which search method you use, the search results are 1 of 4 possibilities:

1

Approved for Distribution
2015 6th Edition PPT 33341

- ✓ Material is allowed to be used
- ✓ It's a best practice to check the titles to ensure they match

2

Approved for Distribution
2015 6th Edition PPT 33341
Expires: 02-29-2016 ←

- ✓ Material is allowed to be used but will expire within 15 days!
- ✓ Check the expiration date

3

NOT Approved for Distribution
2015 6th Edition PPT 33341

- ✗ Material is not allowed to be used

4

Item Not Found

- ! An error was made check the ID entered or rescan the barcode

Search Doc ID



Previous Next

The Basics

Search Results

Search Doc ID

Barcode Scan

Field Active List

Support

1

Find the doc ID or legacy ID on the promotional piece

Hint: Typically located on the back left corner



doc ID

legacy ID

2

From the app homepage, type the ID #

- ☺ Don't worry about capitalizing letters
- ☺ Don't need to include slashes, just the letters and numbers

3

Select search

4

Review results from the homepage

Current Material Status



Barcode Scan

[Previous](#)[Next](#)

The
Basics

Search
Results

Search
Doc ID

Barcode
Scan

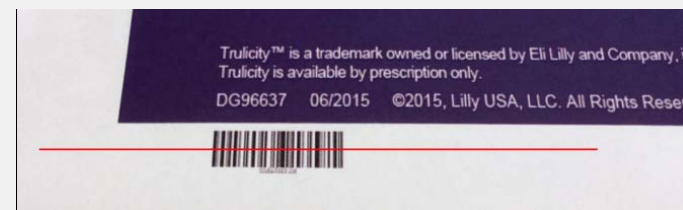
Field Active List

Support

1

Locate the bar code
on the back of the
promotional material

**If no barcode is present use an
alternative search method*



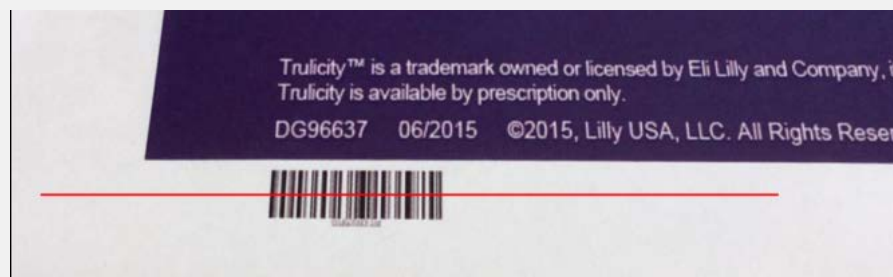
2

From the App homepage select (located at the bottom center)



3

Position the **red line** across the barcode from about 3" (8cm) and hold steady for a few seconds, the **red line** will change to **green** and beep when the scan is complete



4

Review results from the homepage

Current Material Status



Field Active List

Previous Next

The Basics

Search Results

Search Doc ID

Barcode Scan

Field Active List

Support

1

From the homepage select

Field Active List

2

The field active list view will appear, from the dropdown select a **product** and **user group** (will default to correct group sales representative)

Field Active List View

Select Product --None-- ☐

Select User Group Sales Representatives ☐

Back to App View Email

Show 5 entries

Search

3

Check document status

Return to homepage

View or email a PDF

Display more items per page

Use arrows to filter columns

Back to App View Email

Doc Name	Document Number	Document Status	Product	Audience	Approved User Group	Trackable Item	Approximate Retail Value	Cost Per Unit	Legacy Identifier
"Now Approved" Sticker for Tablet/P Panel	PP-NE-US-0014	Approved for Distribution	Portrazza	HCP	Sales Representatives	No	0.0	0.0	
Portrazza Product Guide: Print	PP-NE-US-0014	Approved for Distribution	Portrazza	HCP Payer	KAM- Key Account Manager Account Manager NAM- National Account Manager Sales Representatives	No	0.0	0.99	
Portrazza Product Guide: Electronic	PP-NE-US-0015	Approved for Distribution	Portrazza	HCP Payer	KAM- Key Account Manager Account Manager NAM- National Account Manager Sales Representatives	No	0.0	0.0	
PORTRAZZA Nurse/Pharmacist Dosing Guide- Print	PP-NE-US-0020	Approved for Distribution	Portrazza	HCP	Direct to HCP Sales Representatives	No	0.0	0.55	
PORTRAZZA Nurse/Pharmacist Dosing Guide- Electronic	PP-NE-US-0021	Approved for Distribution	Portrazza	HCP	Direct to HCP Sales Representatives	No	0.0	0.0	

Showing 1 to 5 of 58 entries

First Previous 1 2 3 4 5 ... 12 Next Last

Navigate pages



Support

Previous

The Basics

Search Results

Search Doc ID

Barcode Scan

Field Active List

Support



For app instructions select **HELP**

Material Status App

Click For Instructions

Help

Click Camera Icon below to scan Barcode



For Technical assistance call 1-800-222-INDY (4639)