

Credit Card Customer Report

Revenue

55M

Amount

576M

Income

7.84M

CSS

3.2

Q2

2.54K

Q3

2.54K

Q1

2.53K

Q4

2.50K

Week_Start_Date

All

M

30M

F

25M

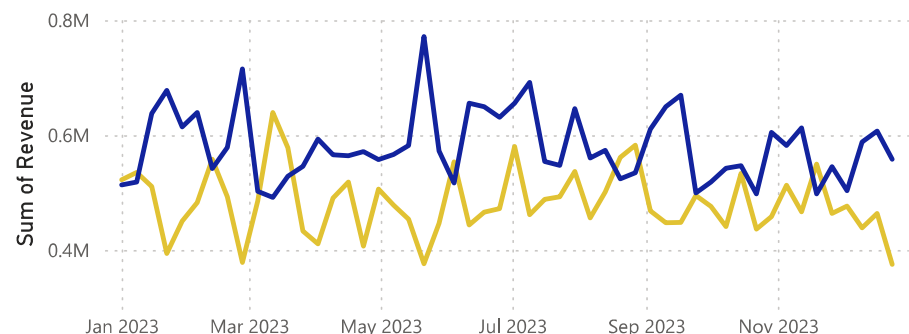
Blue

Swipe

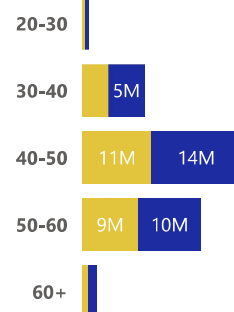
Chip

Revenue by Week

Gender ● F ● M

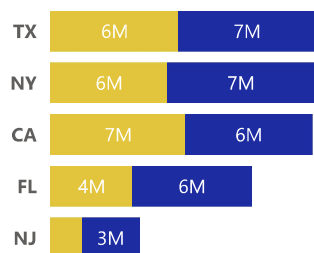


AgeGroup

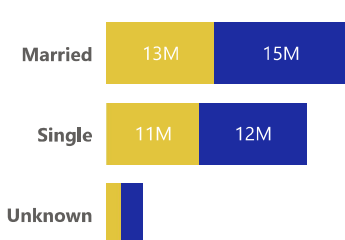


Customer_Job	Sum of Income	Sum of Revenue	Sum of Interest_Earned
Blue-collar	72262158	6904279	9,52,800.57
Businessman	186959919	17387832	25,39,390.31
Govt	88773989	8111701	11,60,016.37
Retirees	48675030	4535184	6,30,359.24
Selfemployeed	75313288	8261758	11,19,741.81
White-collar	103930055	10114656	14,41,073.93
Total	575914439	55315410	78,43,382.23

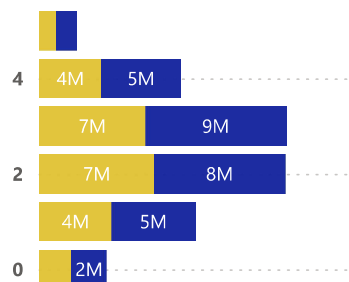
Top 5 State



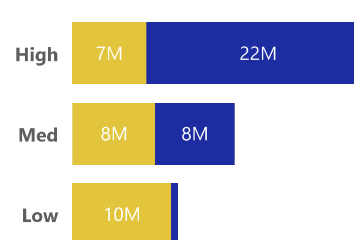
Marital_Status



Dependent Count



Revenue by Income Group



Education

