



UrbanRetail Co - Inventory Health Monitor

Region

(All)

Store Id

(All)

Category

(All)

Product Id

(All)

Projected Stockout Loss (Next 24h)

₹ 69,178 AT RISKStock below tomorrow's forecast for **33 SKUs**

Low Inventory Level SKUs

5.33% AT RISKTotal Inventory Below 2 Days for **8 SKUs**

Capital Locked In Overstock Items

₹ 289,905 AT RISKProjected DoS exceeds 4 for **4 SKUs**

Average Life on Shelf

1.46 DaysFastest/slowest SKUs: **1.26 - 1.75 days**

Forecast Deviation (WAPE)

11.67 % Avg Absolute ErrorOver-forecast errors higher (**14.3% vs 5.0%**)

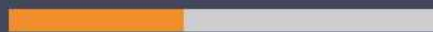
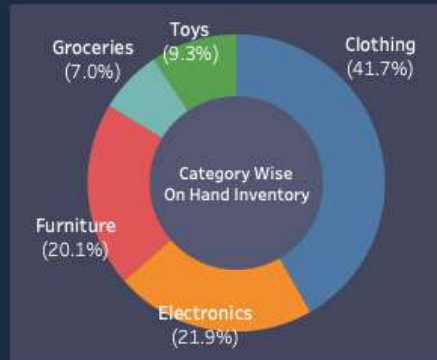
Total Inventory

 ₹21.69 L

On Hand Inventory

 ₹12.89 L

On Order Inventory

 ₹8.79 L

Working Capital

October 2023



Monthly Turnover

December 2023

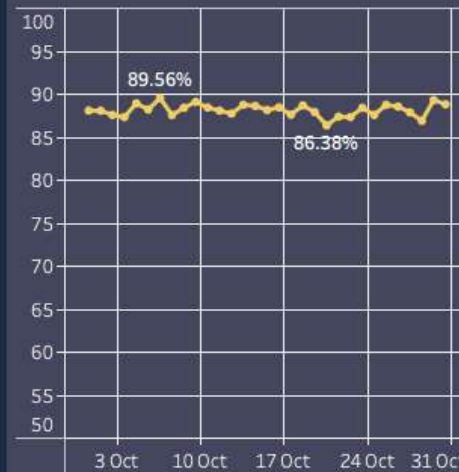
	S001	S002	S003	S004	S005
P0016	16	18	17	18	16
P0017	17	16	17	16	16
P0031	16	15	15	16	15
P0046	17	18	17	17	17
P0057	17	17	18	18	16
P0061	18	18	18	17	18
P0066	19	18	18	16	17
P0067	15	17	16	16	16
P0068	15	15	16	16	16
P0069	16	17	18	17	16
P0070	15	17	15	16	16
P0079	17	16	15	17	16
P0083	15	17	16	16	15
P0085	17	15	16	16	17
P0094	16	17	17	14	16
P0096	16	16	16	16	16
P0116	15	15	16	17	15
P0125	17	18	17	17	17
P0126	17	17	18	18	17
P0129	17	16	17	15	16
P0133	18	18	18	18	18
P0149	17	17	18	16	16
P0153	16	15	17	16	18
P0159	15	17	16	16	15
P0166	15	18	14	15	16
P0171	16	16	16	15	15
P0175	15	14	16	16	14
P0178	18	17	17	17	18
P0183	15	17	16	14	15
P0187	17	18	17	18	18

Inventory Health

Store Id	Product Id	Category	Inventory Level	Units Ordered	DoS	Inventory Health	Required Action
S001	P0016	Clothing	239	188	3.2	Healthy	No action required
	P0017	Toys	151	114	3.2	Healthy	No action required
	P0031	Electronics	188	130	4.2	Excess	Cancel order & Run discount
	P0046	Clothing	181	157	2	Critical	Delivery by tomorrow
	P0057	Clothing	134	115	2.1	Critical	Delivery by tomorrow
	P0061	Clothing	192	160	4.2	Excess	Cancel order & Run discount
	P0066	Clothing	160	78	3.3	Healthy	No action required
	P0067	Furniture	173	95	3.1	Healthy	No action required

Forecast Accuracy

October 2023



Inventory Health

Inventory Snapshot

UrbanRetail Co - Daily Inventory Snapshot

◀ Previous Day

Select Date: 24/12/2023

Region (All) ▼

Store Id (All) ▼

Category (All) ▼

Product Id (All) ▼

Next Day ▶

Region	Store Id	Product Id	Category	Inventory Level	Units Sold	Units Ordered	Demand Forecast	Selling Price	Weather Condition	Is Promotion Active
East	S001	P0016	Clothing	239	157	188	156.65	26.83	Rainy	False
		P0017	Toys	151	115	114	140.37	69.5	Sunny	False
		P0031	Electronics	188	110	130	127.68	23.53	Sunny	False
		P0046	Clothing	181	141	157	144.58	84.8	Rainy	False
		P0057	Clothing	134	132	115	122.08	37.94	Rainy	False
		P0061	Clothing	192	137	160	129.48	17.35	Rainy	False
		P0066	Clothing	160	97	78	108.31	39.52	Cloudy	False
		P0067	Furniture	173	81	95	100.43	99.72	Sunny	False
		P0068	Electronics	98	86	89	105.83	69.51	Snowy	False
		P0069	Clothing	300	192	225	253.06	61.4	Snowy	False
		P0070	Electronics	91	55	61	65.65	71.7	Snowy	False
		P0079	Furniture	169	98	104	126.48	87.39	Snowy	False
		P0083	Toys	178	109	125	113.78	72.87	Sunny	True
		P0085	Electronics	111	68	69	87.33	57.83	Snowy	False
		P0094	Groceries	144	59	63	84.63	74.53	Snowy	False
		P0096	Toys	117	81	89	102.86	45.66	Snowy	False
		P0116	Furniture	88	64	56	91.81	74.82	Sunny	False
		P0125	Clothing	167	125	146	120.08	28.24	Rainy	False
		P0126	Clothing	159	108	129	119.26	67.4	Snowy	False
		P0129	Furniture	144	63	67	89.78	71.34	Sunny	False