

STUDENT DETAIL

Name : Avinash Atmaram Daud

Address : At post janephal taluka bhokardan district jalna pincode 431112.

Github Link : <https://github.com/avinashdaud001>.

Linkdin : <https://www.linkedin.com/in/avinash-daud-559703157>

Ajanta Education and Military Preparatory Institute's

INDRARAJ ARTS COMMERCE AND SCIENCE COLLAGE SILLOD.DIST

AURANGABAD.MH-43112

"DEPARTMENT OF COMPUTER SCIENCE"



CERTIFICATE

This Is To Certify That Mr / Miss : AVINASH ATMARAM DAUD

**OF-B.SC(COMPUTER SCIENCE)III Year,Semister Xi Satisfactorly Completed Project
On Hotel Booking Websitefor The Partialfillmtn Of Bachelor's Degree Of
Dr.Babasaheb Ambedkar Marathwada Univercity, Aurangabad For The Acadmic
Year 2021-2022**

Head Of Dept

Dr V. G Kawal

In Charge

Mrs . U. R. Kalatre

Examiner

Date : / / 2022.

DECLARATION BY THE CANDIDATE

I the undersigned solemnly declare that the project report < Hotel Booking Website

> is based on my own work carried out during the Last year of

our study under the supervision of <Mrs . U.R.Kalatre>.

I assert the statements made and conclusions drawn are an

outcome of my research work. I further certify that

I. The work contained in the report is original and has been

done by me under the general supervision of my

supervisor.

II. The work has not been submitted to any other Institution

for any other degree/diploma/certificate in this university

or any other University of India or abroad.

III. We have followed the guidelines provided by the

university in writing the report.

IV. Whenever we have used materials (data, theoretical

analysis, and text) from other sources, we have given due

credit to them in the text of the report and giving their

details in the references.

Name : Avinash Daud

(Roll No.)

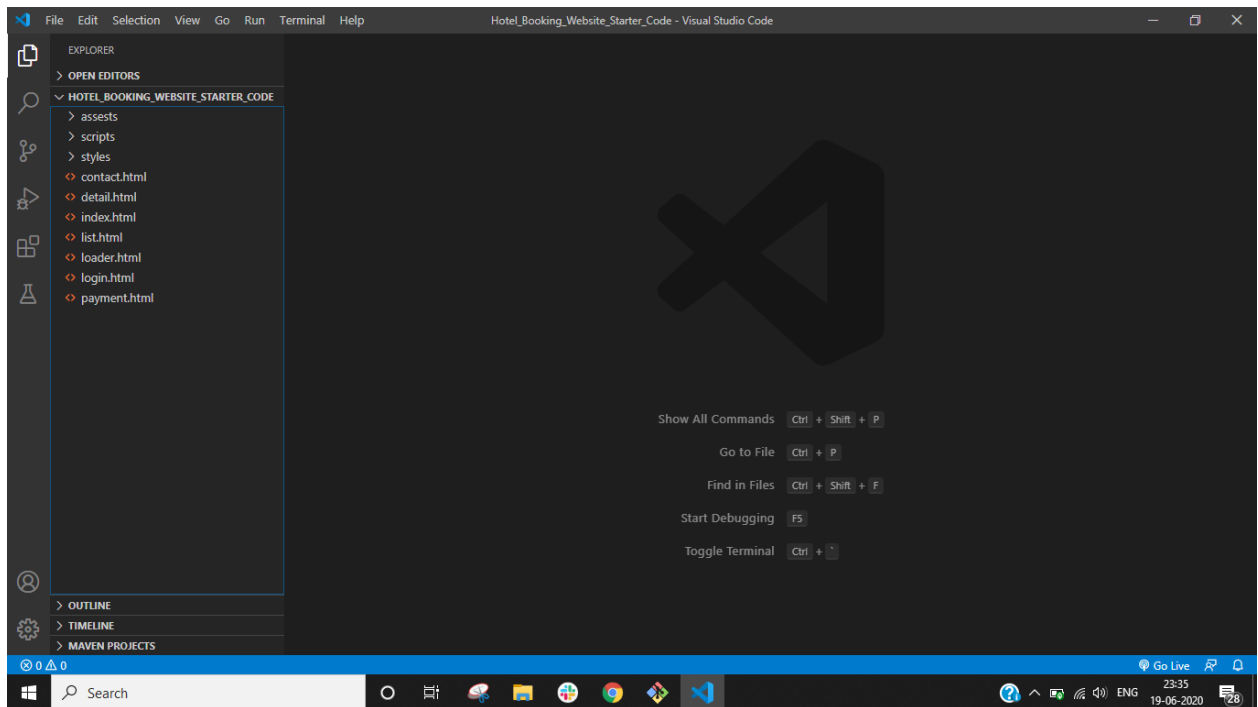
Project Overview

In this project, required to build a dynamic Hotel Booking Website using HTML and CSS. The website will allow you to choose or search for a hotel in a city of your choice and book a room in that hotel.

Configuration Guidelines

After you have Copied the project file containing the Starter Code of the project, follow the guidelines mentioned below to import the project in the Visual Studio Code, and get started the project Using Live Server.

- The project folder will open in the Visual Studio Code, and you can view all the folders and files as shown in the screenshot given below.



Hooray! You have successfully imported the Code in the Visual Studio Code and you can now see the project .

Project Structure

The project consists of the following HTML, CSS and JavaScript files along with the assets that will be required in the project:

- **contact.html:** This HTML file contains the structure of the Contact Us form.
- **detail.html:** This HTML file contains the structure of the Hotel Details Web Page.
- **list.html:** This HTML file contains the structure of the Hotel List Web Page.
- **index.html:** This HTML file contains the structure of the Main Web Page.
- **loader.html:** This HTML file contains the structure of the Loader.
- **login.html:** This HTML file contains the structure of the Login form.
- **payment.html:** This HTML file contains the structure of the Payments Web Page.

- **assets:** This folder contains all the assets required to build the project, which are as follows:
- images: This folder contains all the static images that you will need for the Project, which are as follows:
 - facebook.png
 - instagram.png
 - twitter.png
 - logo.png
- image-urls.txt: This file contains the URLs of different images that you will need while building the project.
- **styles:** This folder contains all the CSS files, which are as follows:
- common.css: This CSS file contains the styles that will be common across all the HTML files.
- detail.css: This CSS file contains the styles required for the detail.html file.
- list.css: This CSS file contains the styles required for the list.html file.
- index.css: This CSS file contains the styles required for the index.html file.
- loader.css: This CSS file contains the styles required for the loader.html file.
- payment.css: This CSS file contains the styles required for the payment.html file.
-

- common.js: This JavaScript file contains the JavaScript code that will be common for all the pages.
- detail.js: This JavaScript file contains the required JavaScript code for the detail.html file.
- list.js: This JavaScript file contains the required JavaScript code for the list.html file.
- index.js: This JavaScript file contains the required JavaScript code for the index.html file.
- payment.js: This JavaScript file contains the required JavaScript code for the payment.html file

Basic Structure

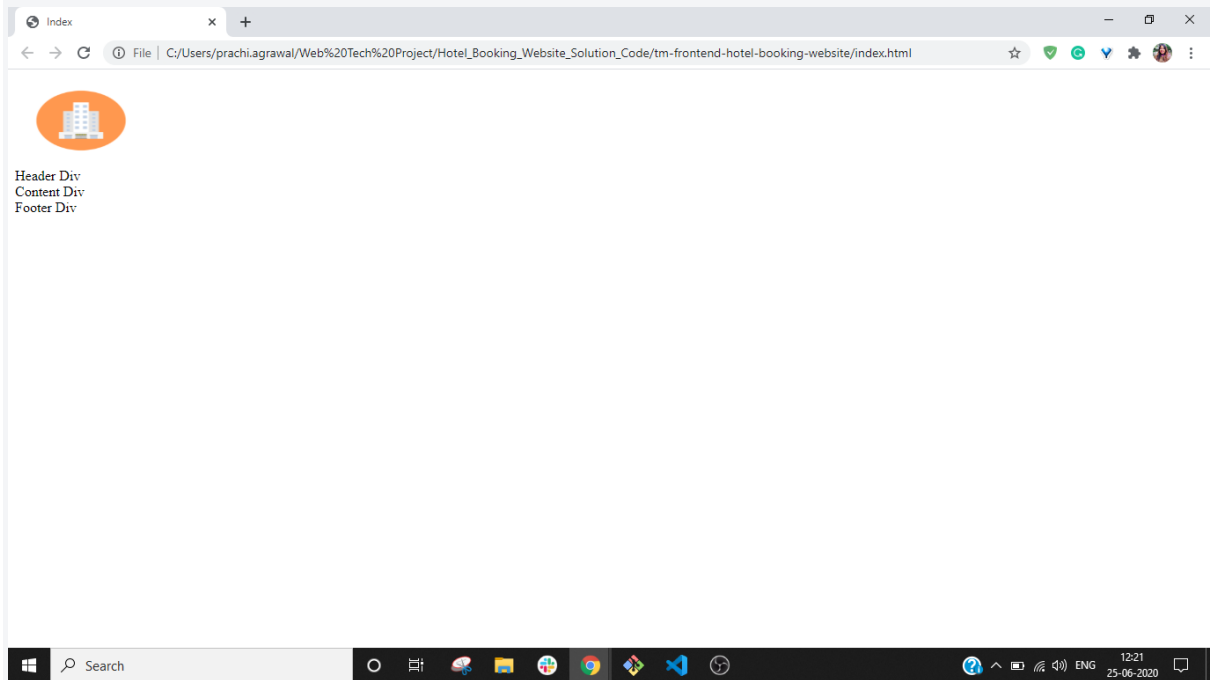
Additional Information:

Checkpoint 1.

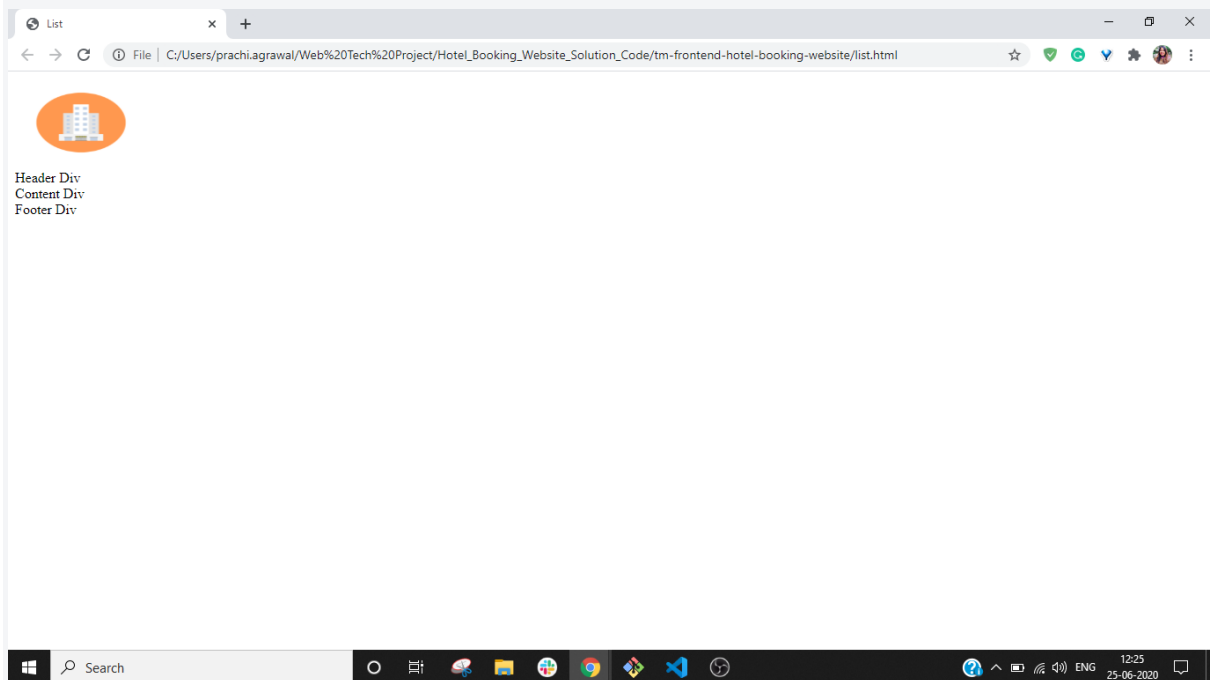
- If the logo does not load, then the alternative text should be ‘logo’.

Note: You can also See each web page with the below screenshots as well.

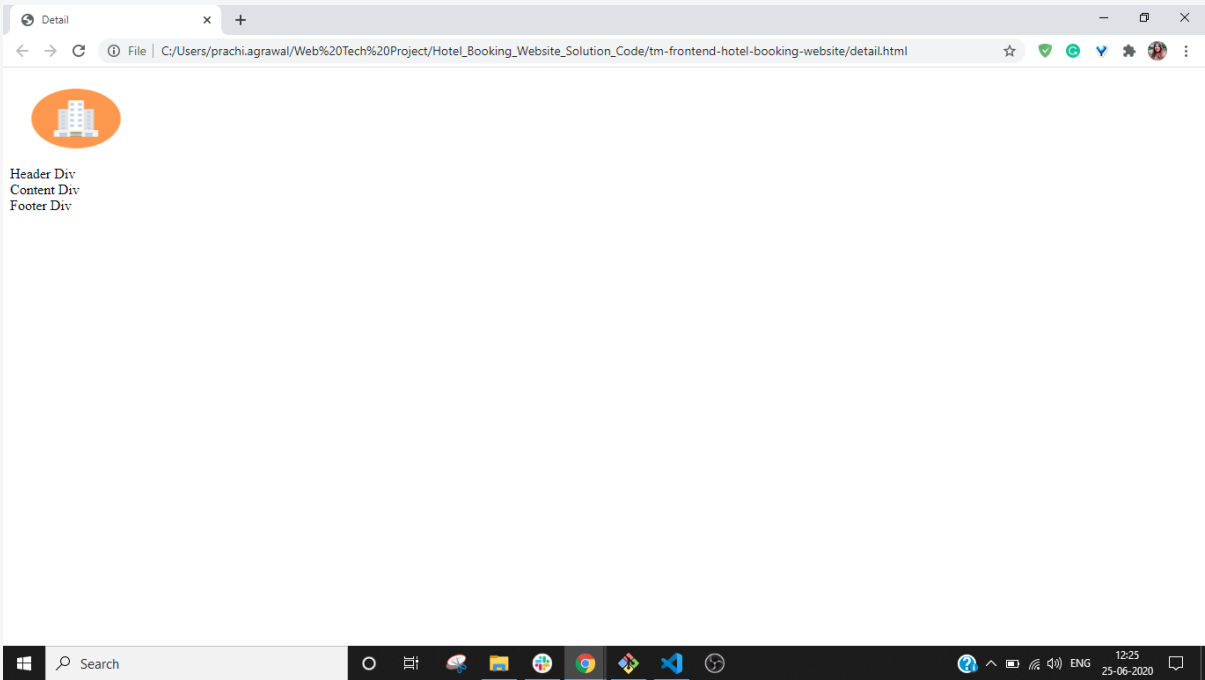
index.html



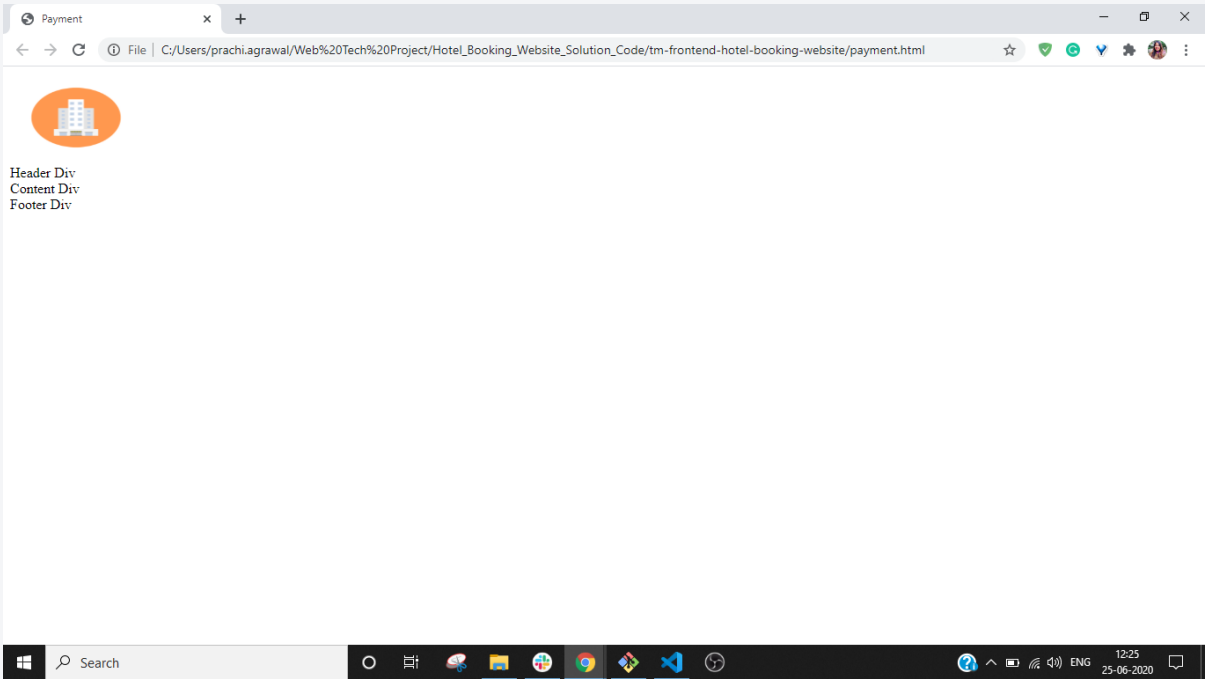
list.html



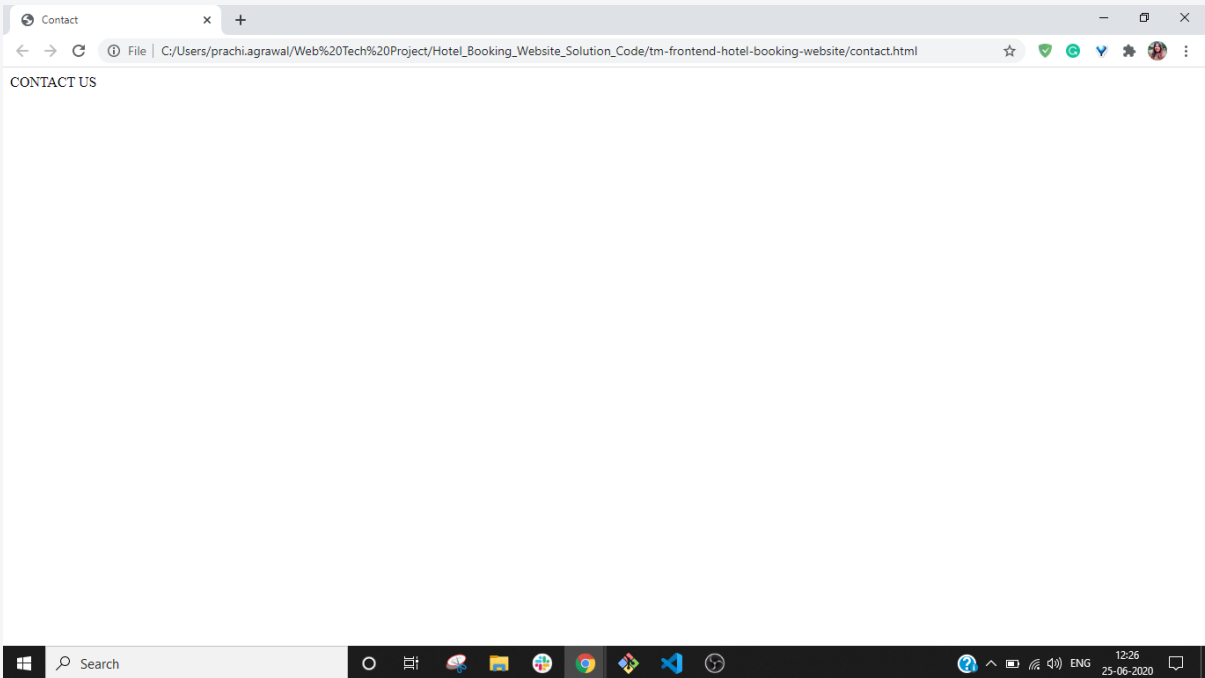
detail.html



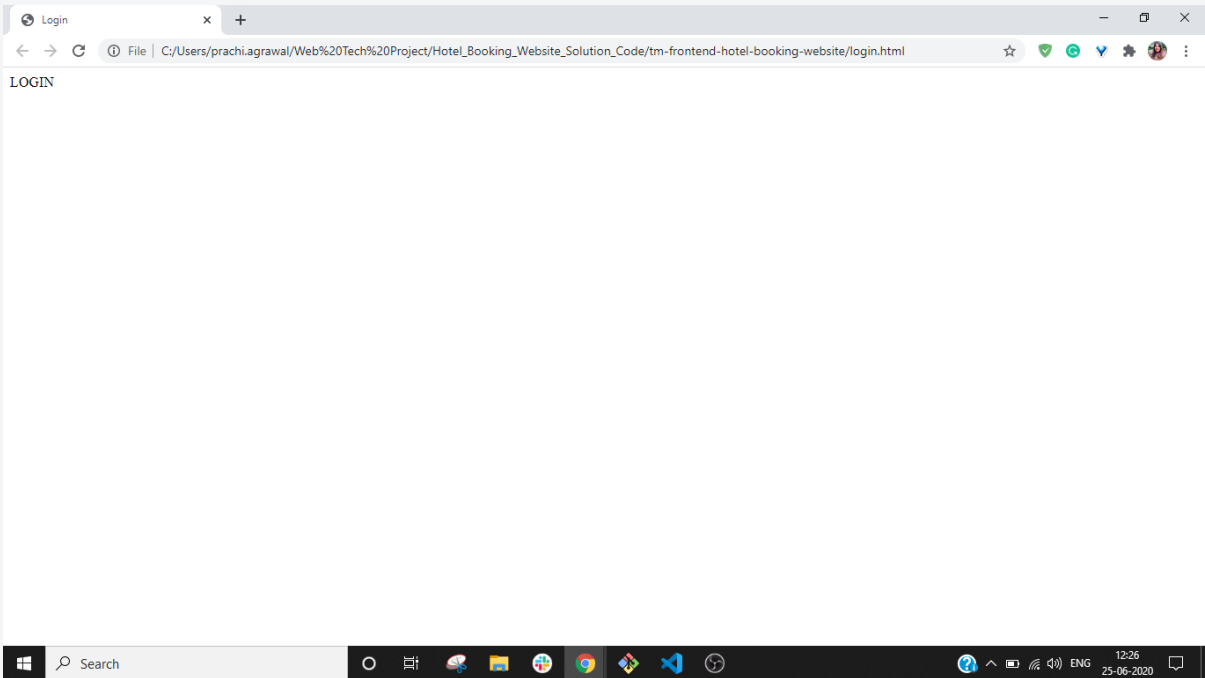
payment.html



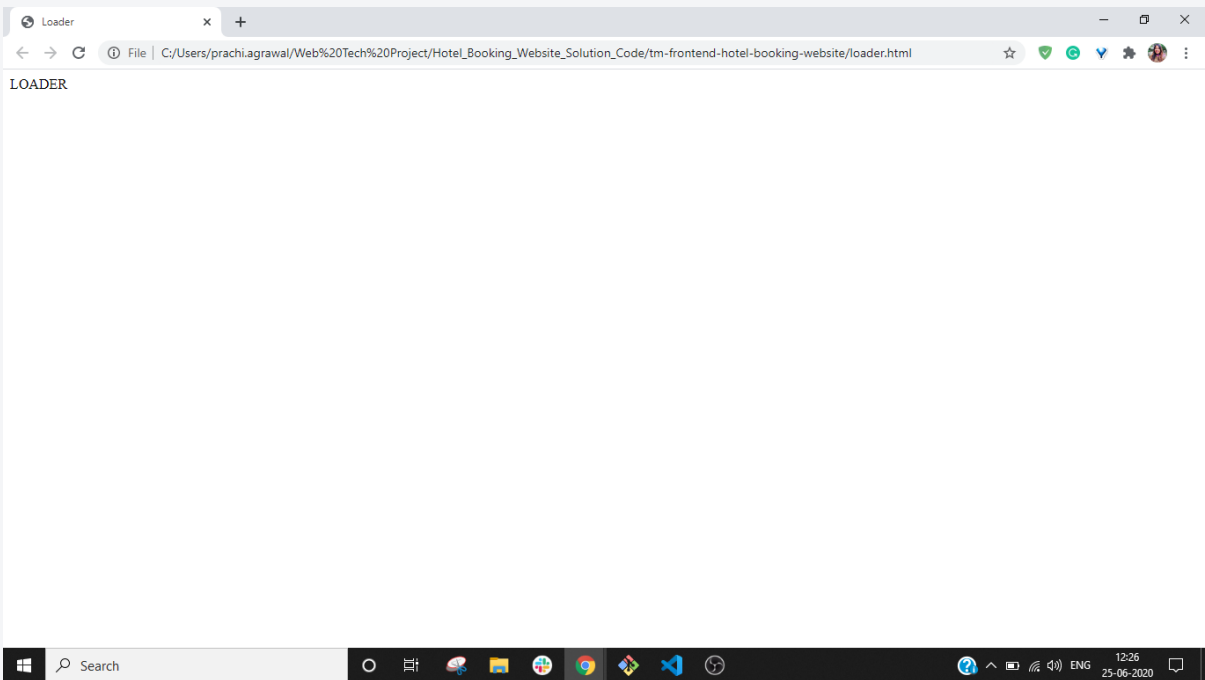
contact.html



login.html



loader.html



Checkpoint 2

Previously in checkpoint 1, I had created the basic structure of all the HTML pages that you would be working on going forward.

Now, in checkpoint 2, I create to add a few more elements to my HTML pages.

Additional Information:

- **Common Images and Links:**

- Logo icon:

- `assets/images/logo.png`

- Facebook icon:

- `assets/images/facebook.png`

- Twitter icon:

- `assets/images/twitter.png`

- Instagram icon:

- `assets/images/instagram.png`

- Facebook Link:

- `https://www.facebook.com`

- Instagram Link:

- `https://www.instagram.com`

- Twitter Link:

- `https://twitter.com`

- **Image links for index.html:**

- City Image 1:

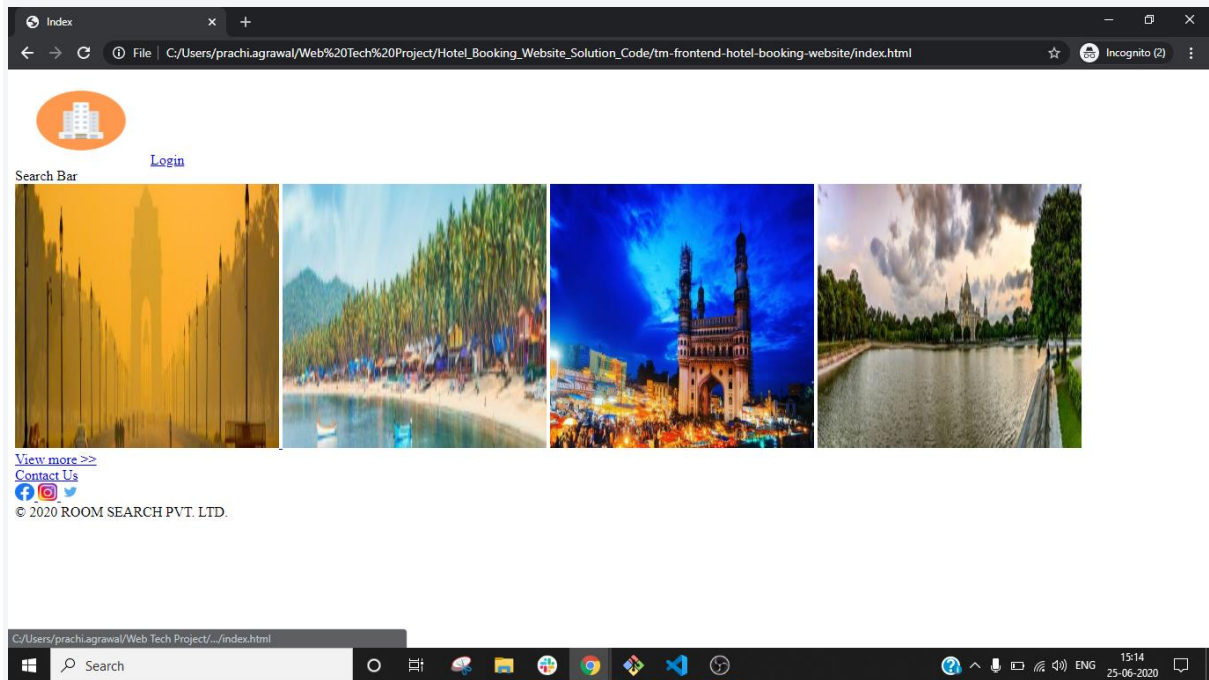
- `https://media-cdn.tripadvisor.com/media/photo-s/15/33/fe/a2/new-delhi.jpg`

- City Image 2:

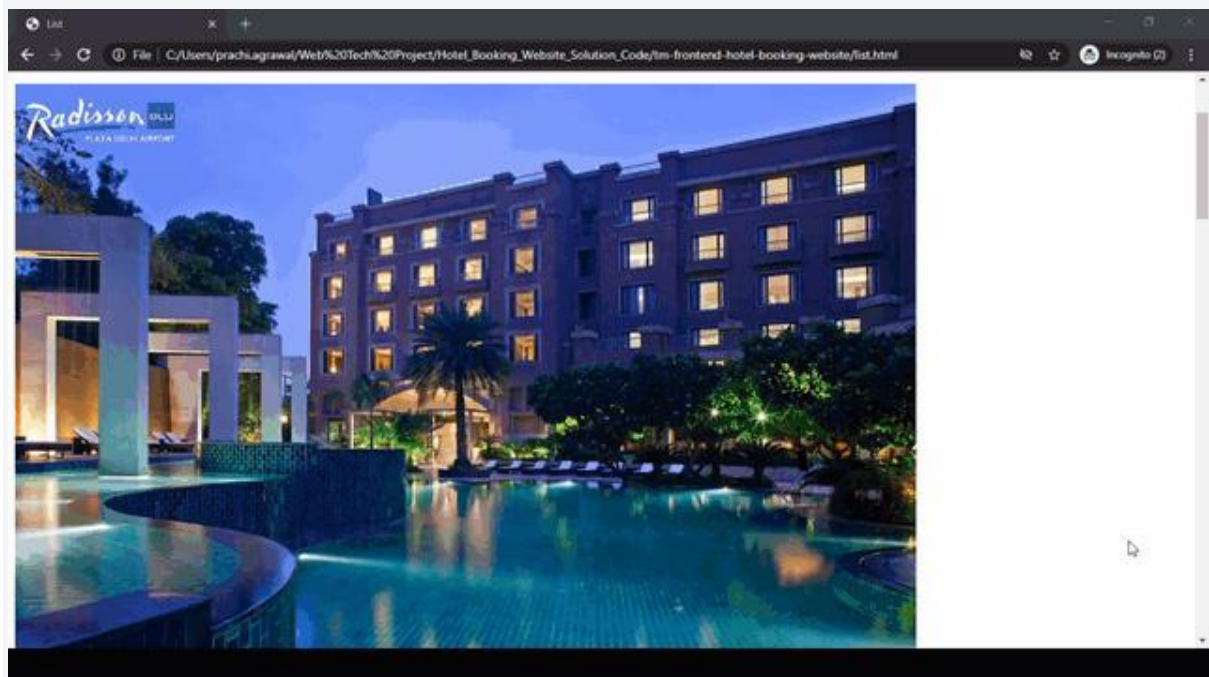
- <https://media-cdn.tripadvisor.com/media/photo-s/15/33/fc/f0/goa.jpg>
- City Image 3:
- <https://media-cdn.tripadvisor.com/media/photo-s/0f/98/f7/df/charminar.jpg>
- City Image 4:
- <https://media-cdn.tripadvisor.com/media/photo-s/15/33/fe/ac/kolkata-calcutta.jpg>
- **Image links for list.html:**
- Radisson Blu Hotel:
- <https://media-cdn.tripadvisor.com/media/photo-w/17/b3/09/b4/by-the-poolside.jpg>
- The Lalit New Delhi:
- <https://media-cdn.tripadvisor.com/media/photo-w/15/06/31/5f/facade.jpg>
- Taj Palace:
- <https://media-cdn.tripadvisor.com/media/photo-w/1b/4e/9b/11/exterior.jpg>
- Map Image:
- https://cdn.pixabay.com/photo/2018/01/31/05/43/web-3120321_960_720.png
- **Image links for detail.html:**
- Radisson Blu Hotel:
- <https://media-cdn.tripadvisor.com/media/photo-w/17/b3/09/b4/by-the-poolside.jpg>
- **Image links for payment.html:**
- Radisson Blu Hotel:
- <https://media-cdn.tripadvisor.com/media/photo-w/17/b3/09/b4/by-the-poolside.jpg>

Note: compare web page with the below screenshots as well.

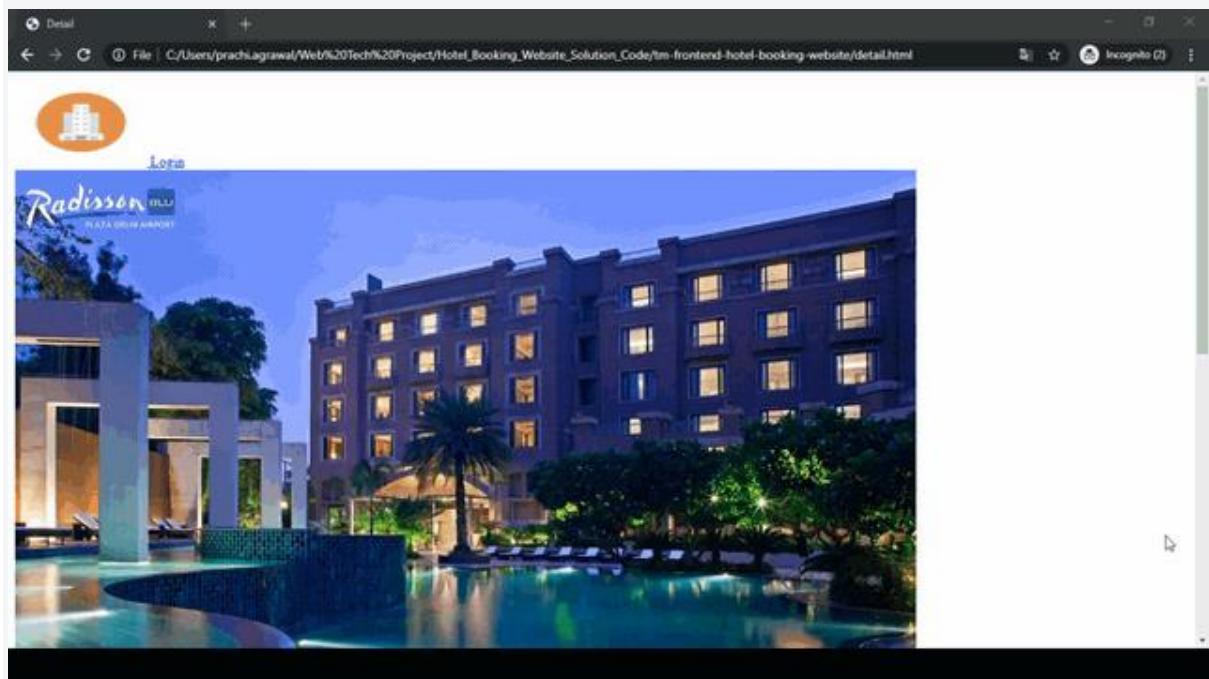
index.html



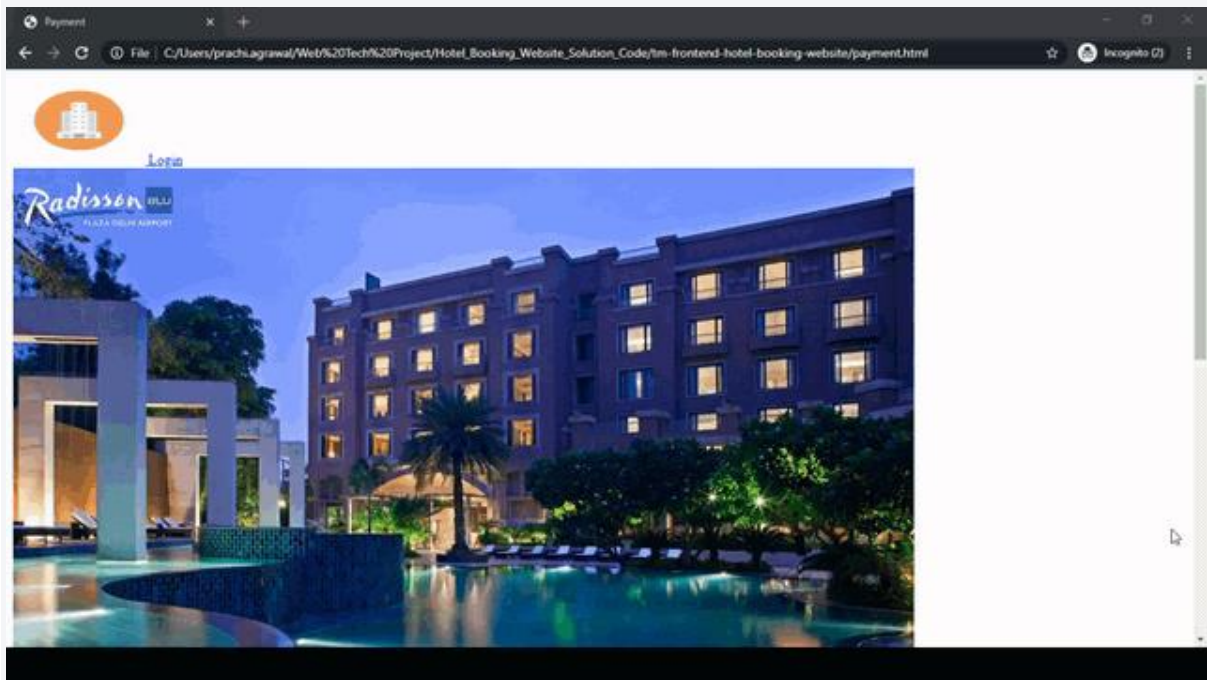
list.html



detail.html



payment.html



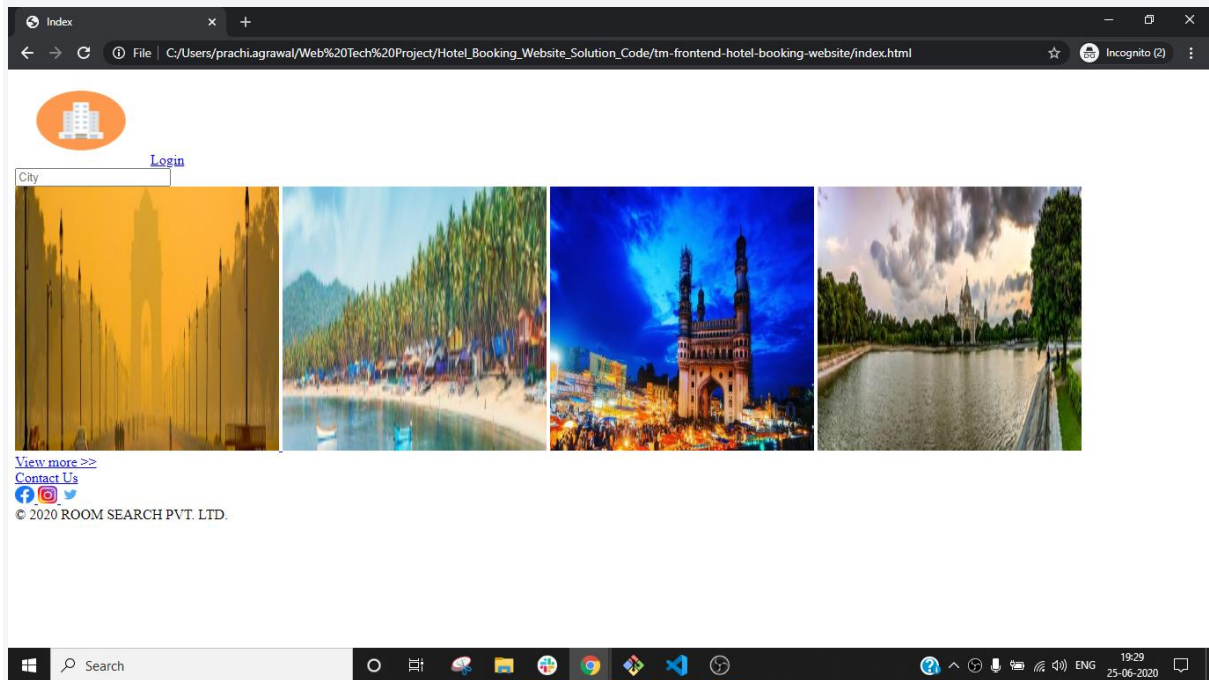
Checkpoint 3

Previously in checkpoint 2, I had added the elements to all HTML pages.

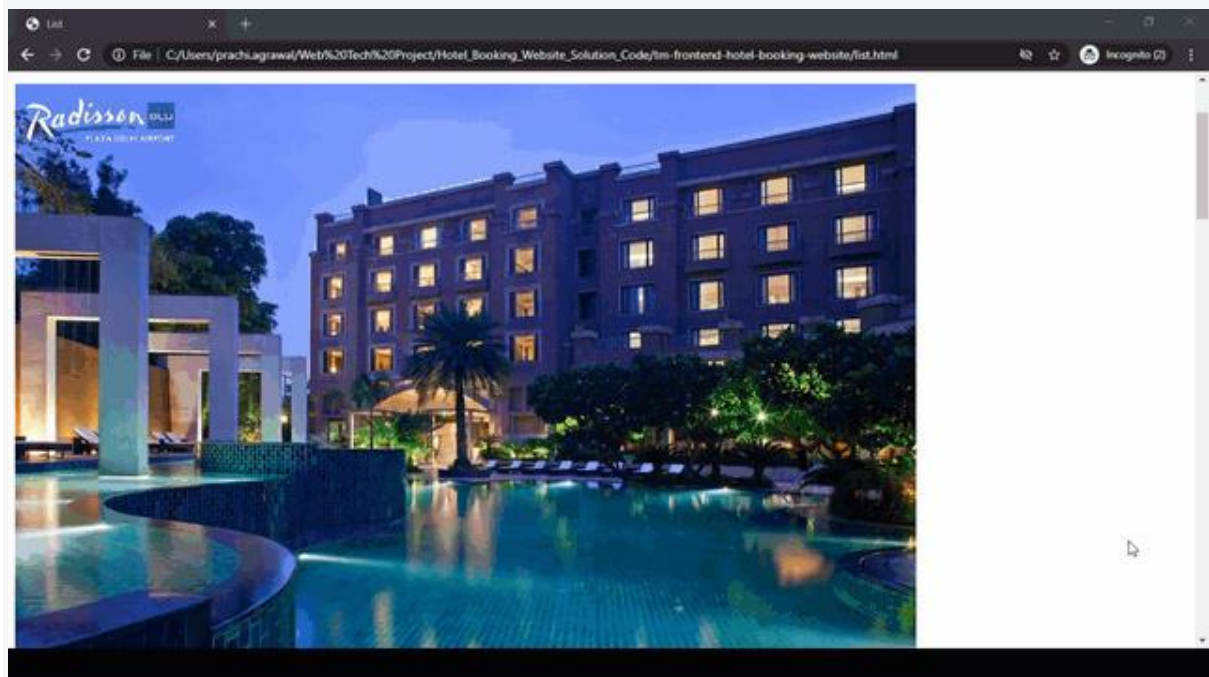
Now, in checkpoint 3, added some required forms in HTML pages.

Note: You can also compare each of your web page with the below screenshots as well.

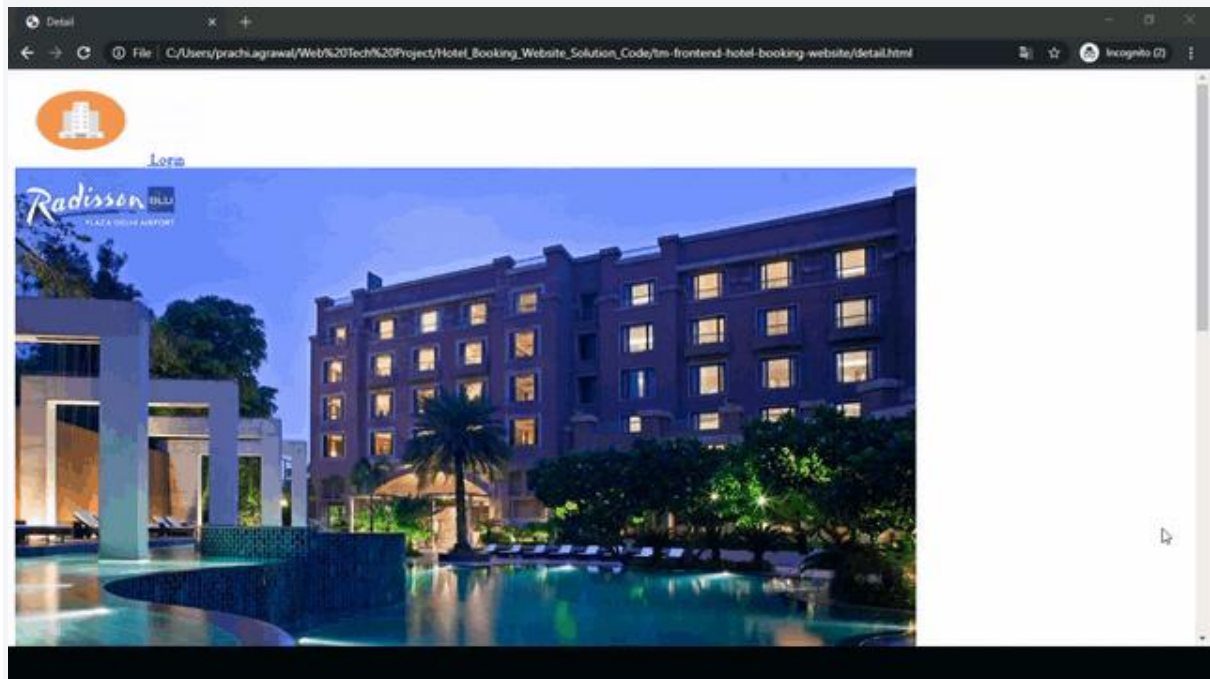
index.html



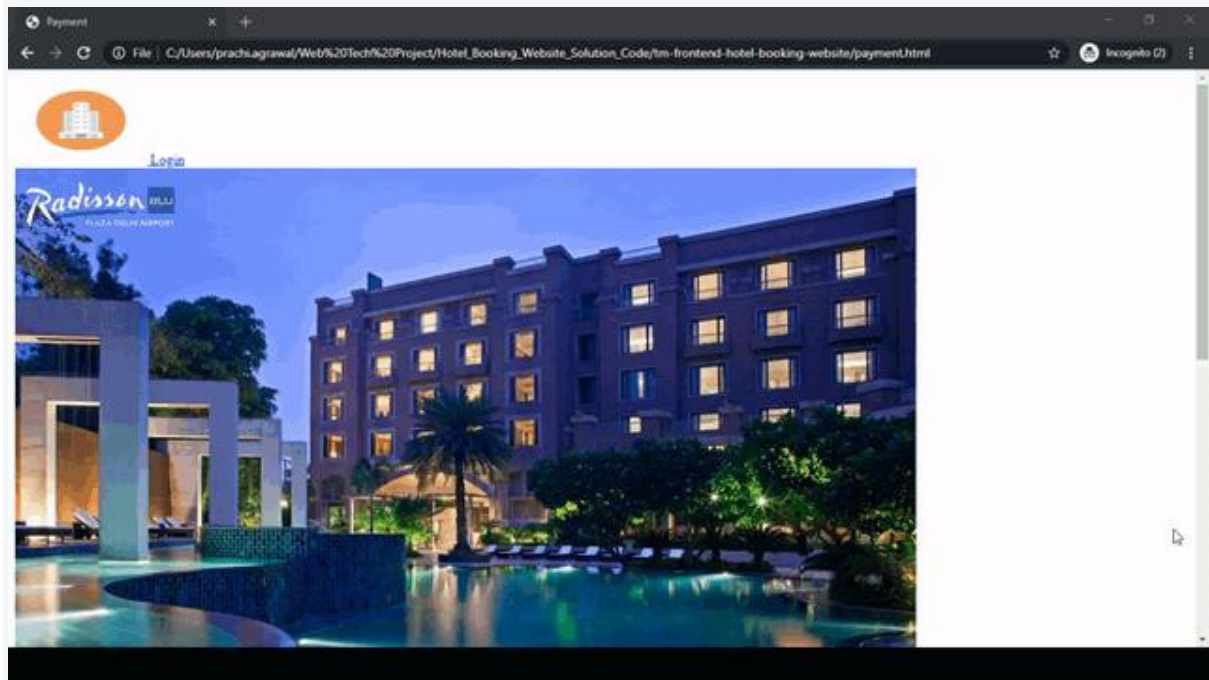
list.html



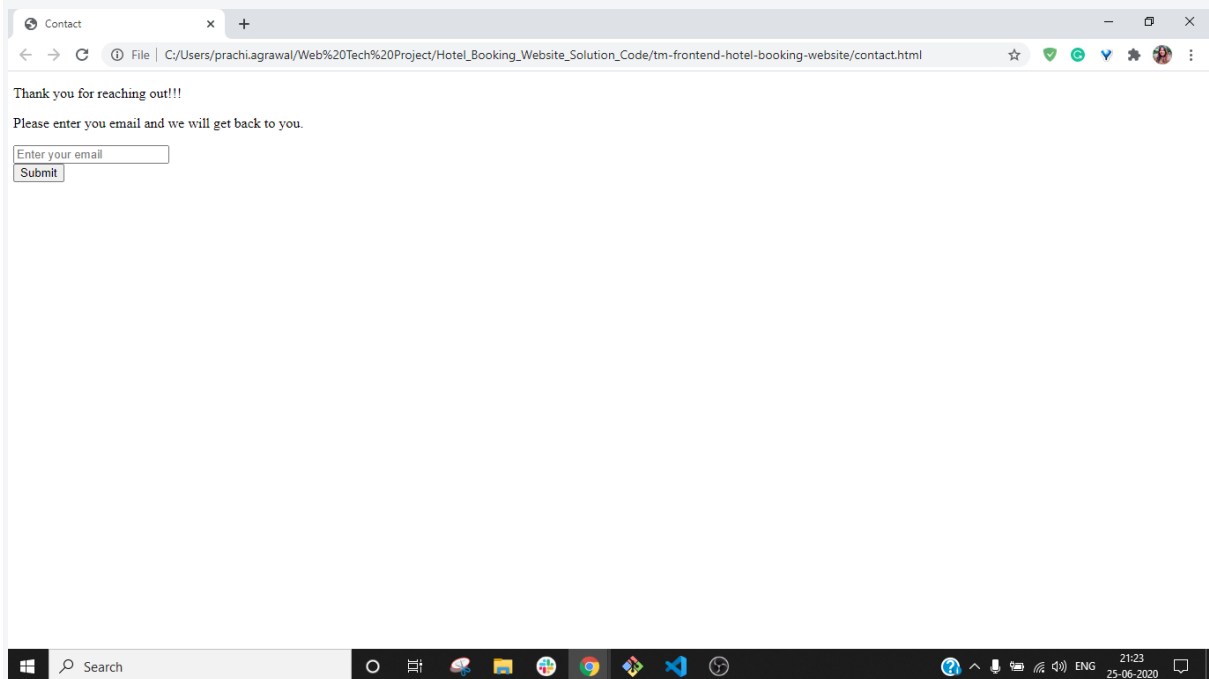
detail.html



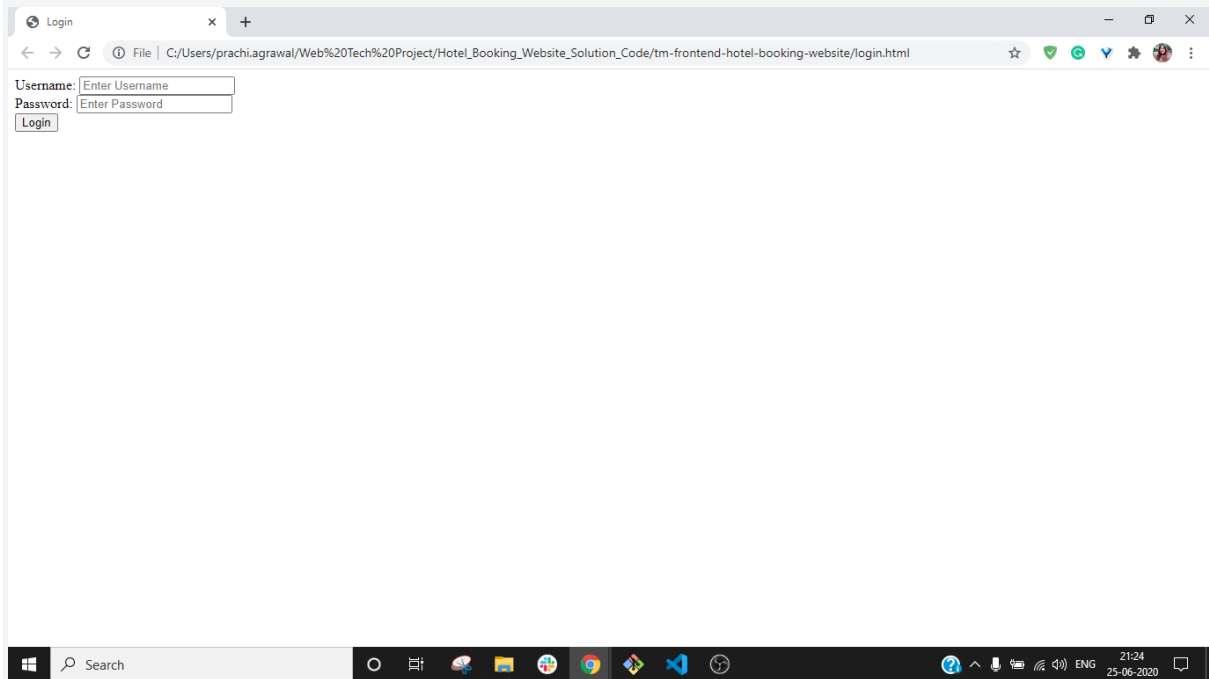
payment.html



contact.html



login.html



Checkpoint 4

Previously in checkpoint 3, added in HTML pages wherever required.

Now, in checkpoint 4, TODO required to convert the web pages to HTML5 and convert a few elements using HTML5 elements. And also from now required to start adding CSS in HTML elements at this checkpoint.

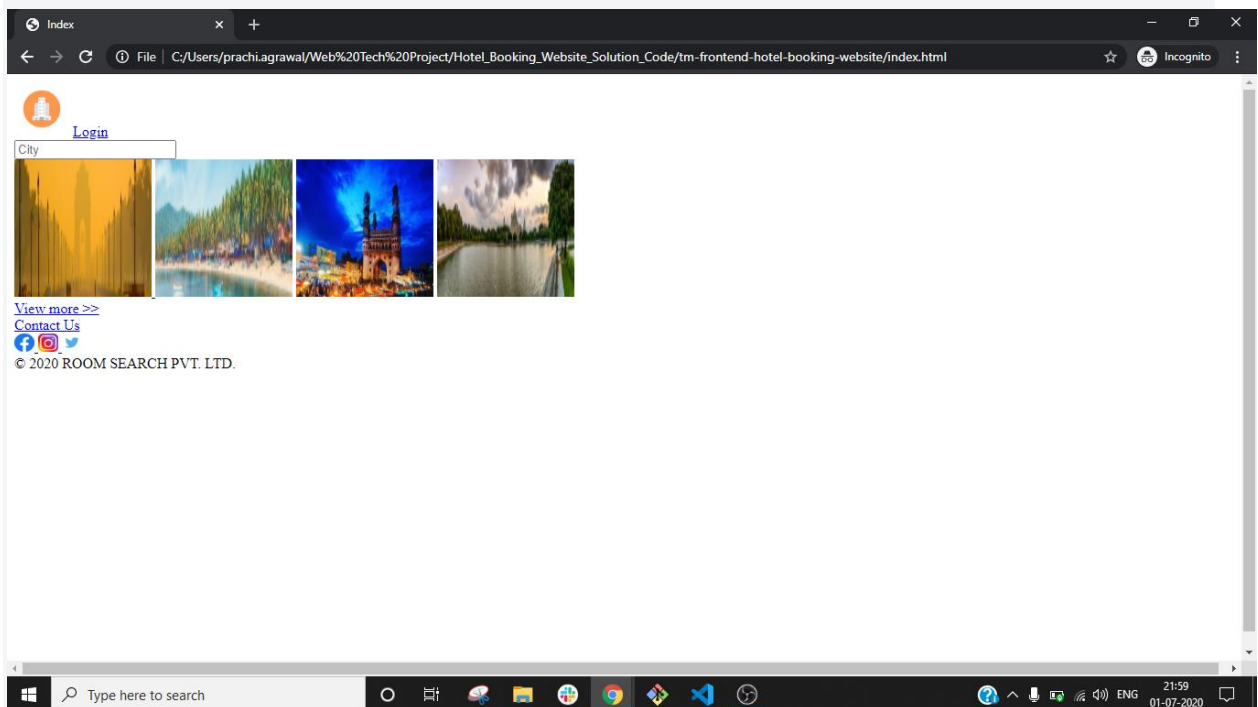
Additional Information:

- Height and width of logo: 60px each
- Height and width of city image: 150px each
- Height: 20px and width: 22px of each social media images

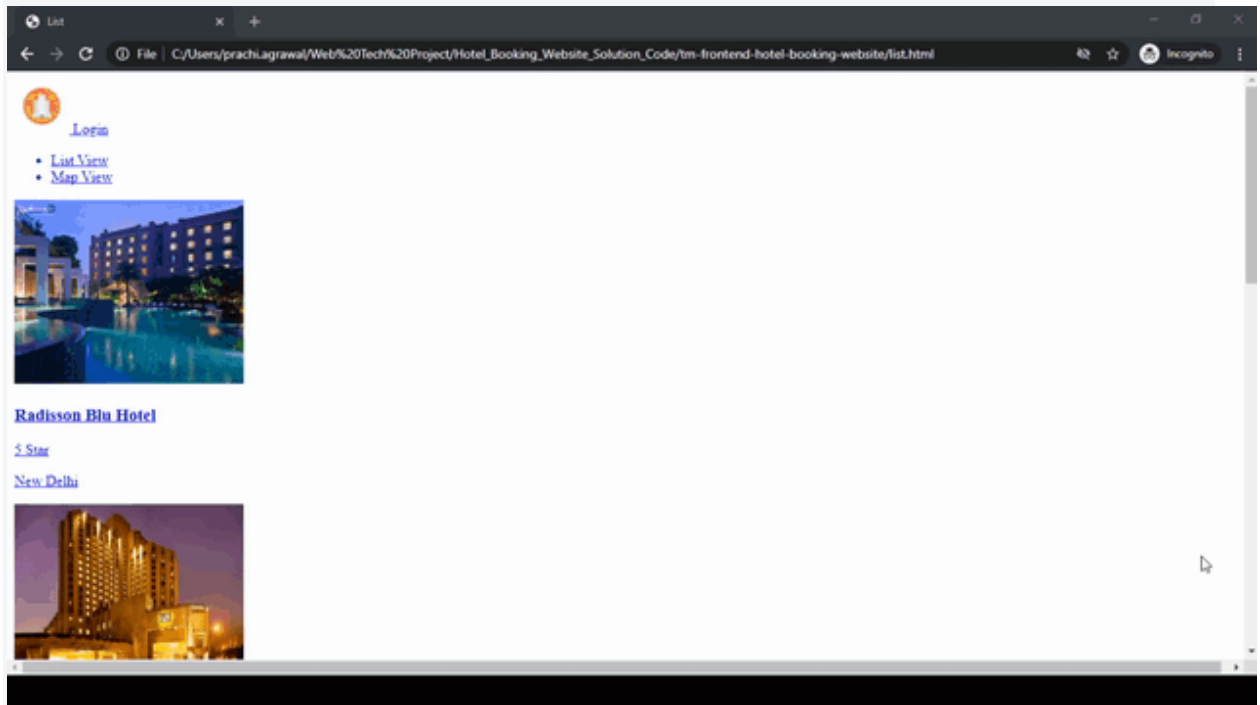
Now, write the HTML and CSS code as discussed in this video.

Note: You can also compare web pages with the below screenshots as well.

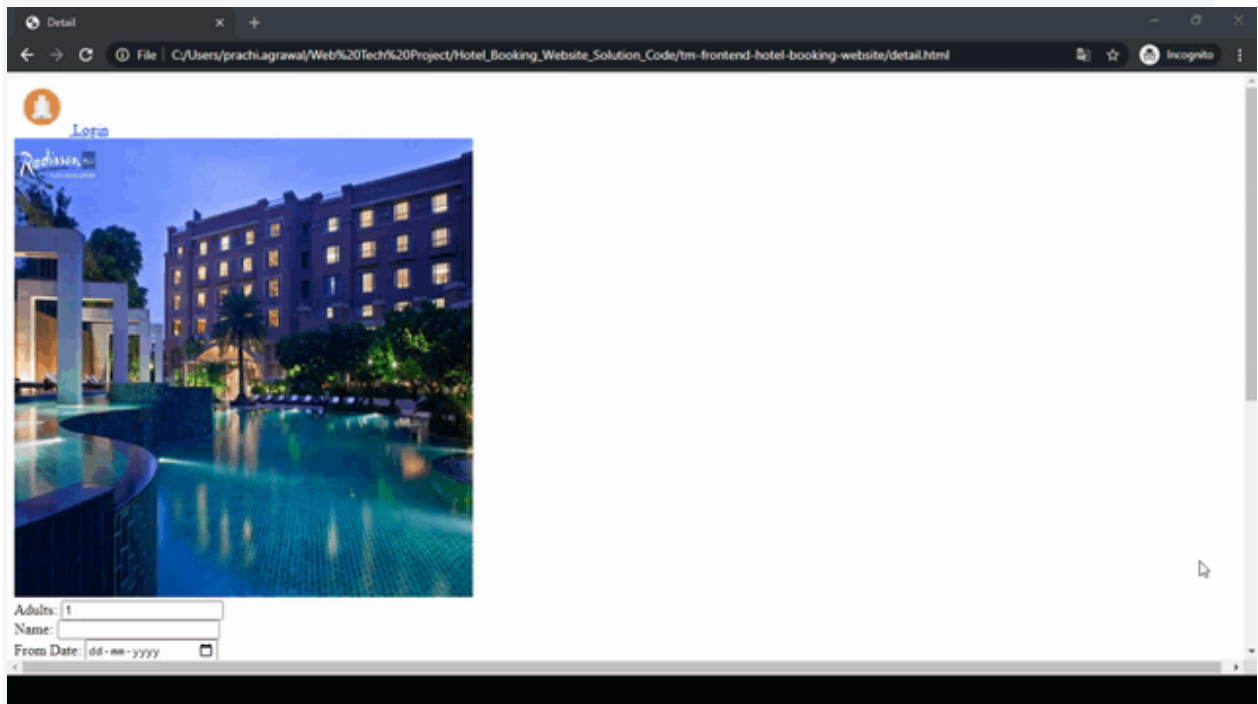
index.html



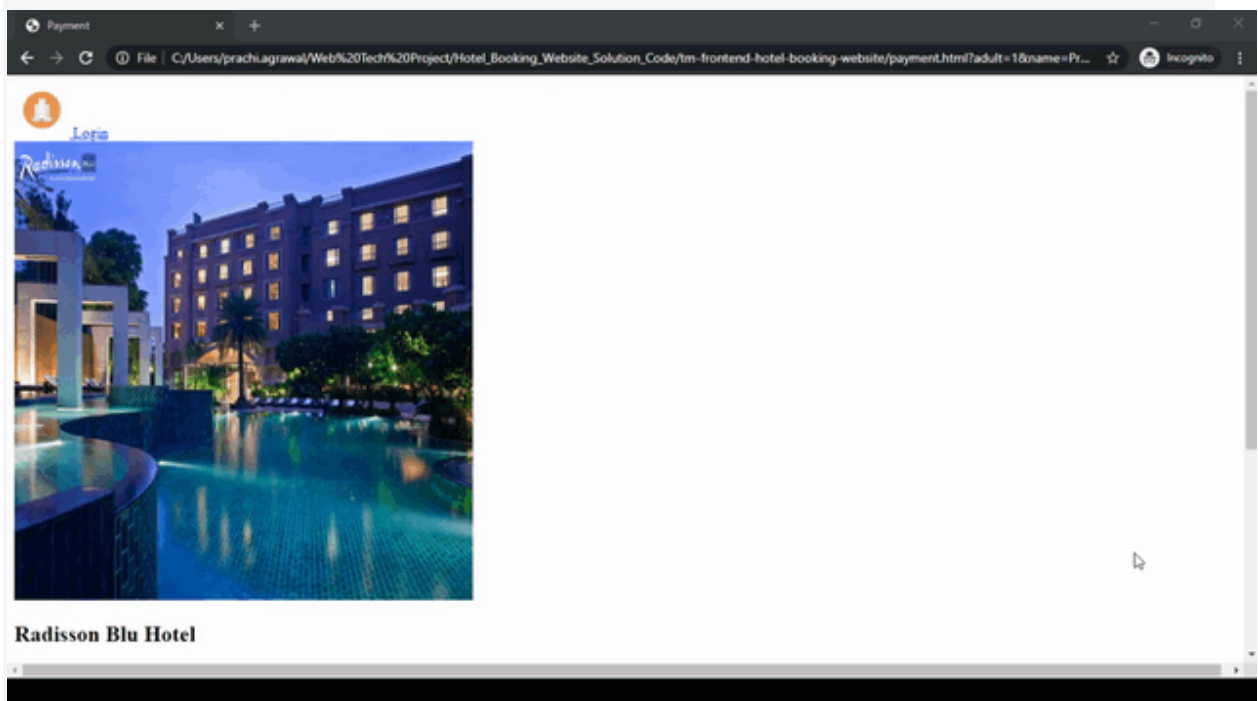
list.html



detail.html



payment.html



Checkpoint 5

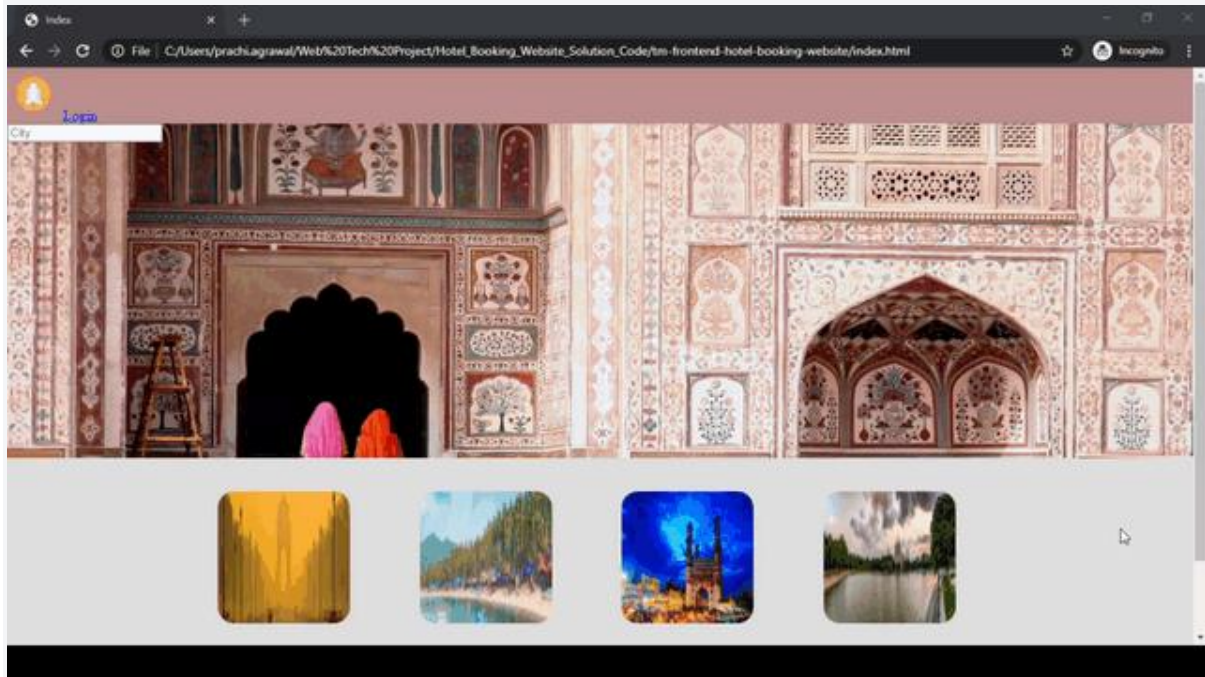
Now, add some more CSS to the HTML elements.

Additional Information:

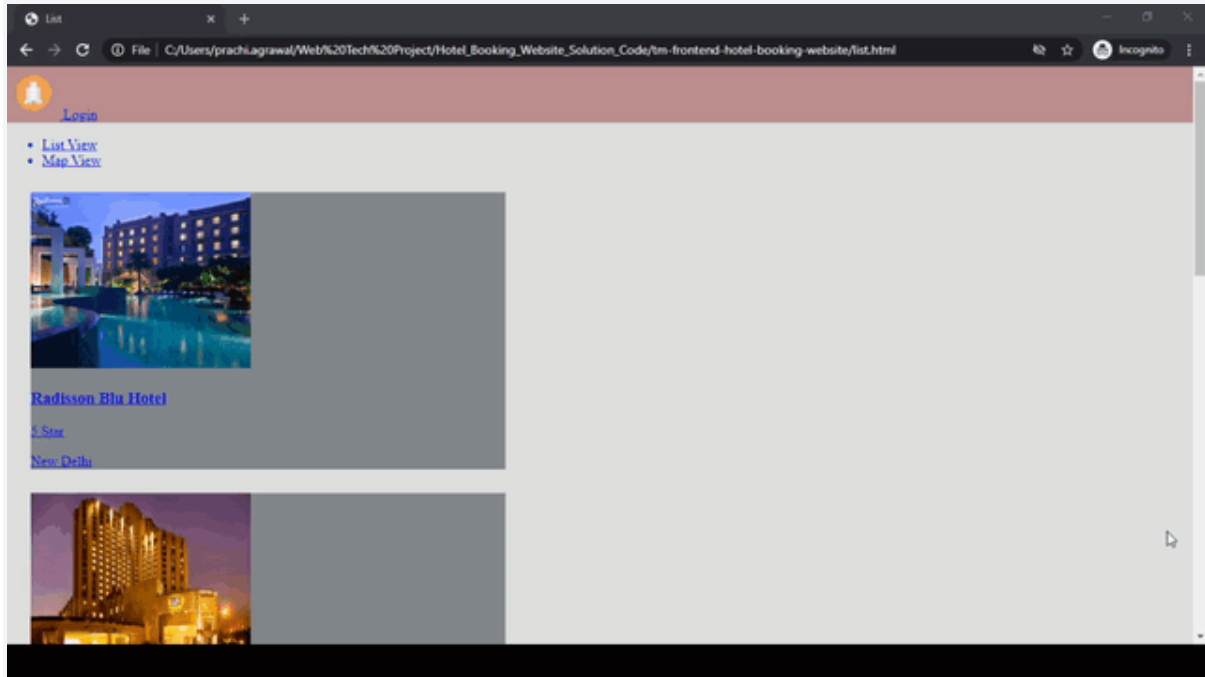
- **index.html**
- The background color of the body of the web pages is #e0e0e0.
- The background color of the header and footer is rosybrown.
- The URL of the search bear background image is:
- <https://media-cdn.tripadvisor.com/media/photo-o/14/10/2e/af/india.jpg>
- **list.html**
- The background color of the body of the web pages is #e0e0e0.
- The background color of the header and footer is rosybrown.
- The background color for the hotel image and description is rgb(132,136,139)
- **detail.html**
- The background color of the body of the web pages is #e0e0e0.
- The background color of the header and footer is rosybrown.
- **payment.html**
- The background color of the body of the web pages is #e0e0e0.
- The background color of the header and footer is rosybrown.
- The background color for the hotel image and description is rgb(132,136,139)
- **loader.html**
- The border color of the loader is #f3f3f3.
- The top part of the loader should have color as #444444.

Note: compare web page with the below screenshots as well.

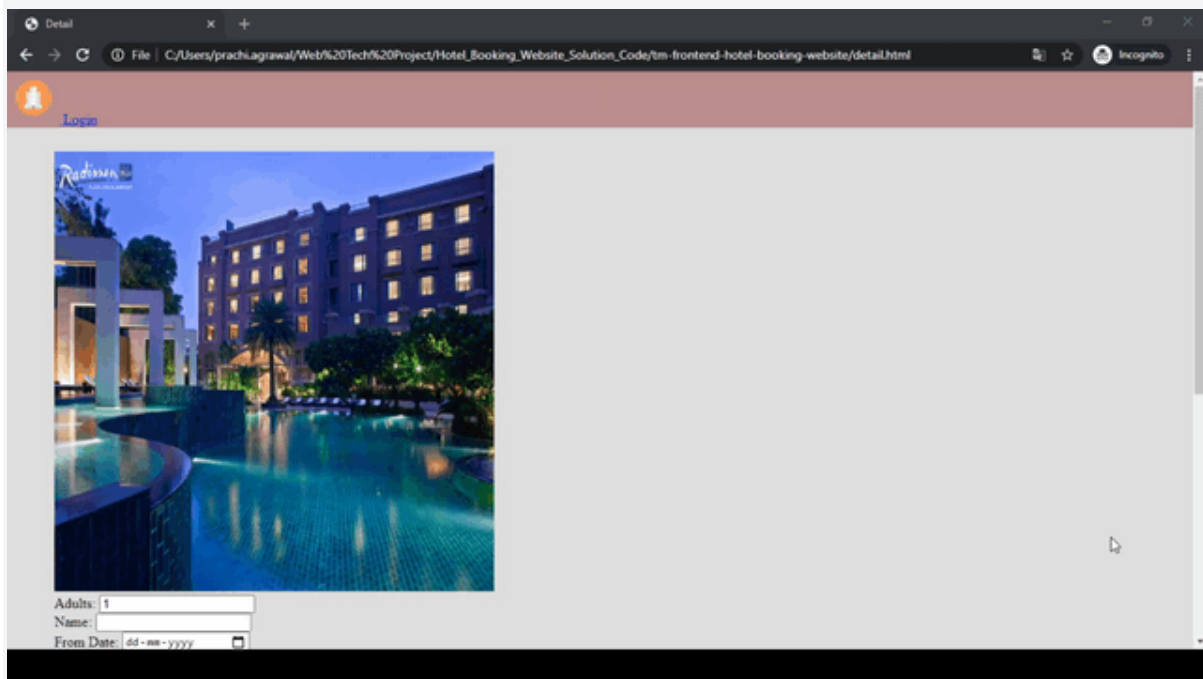
index.html



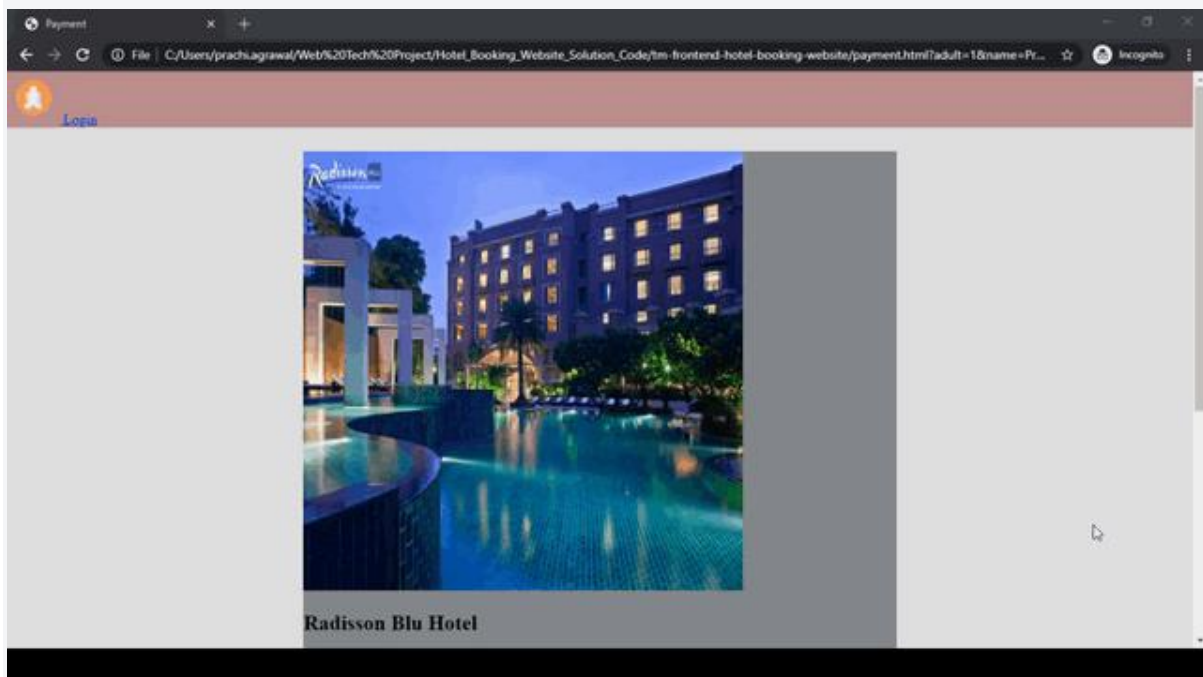
list.html



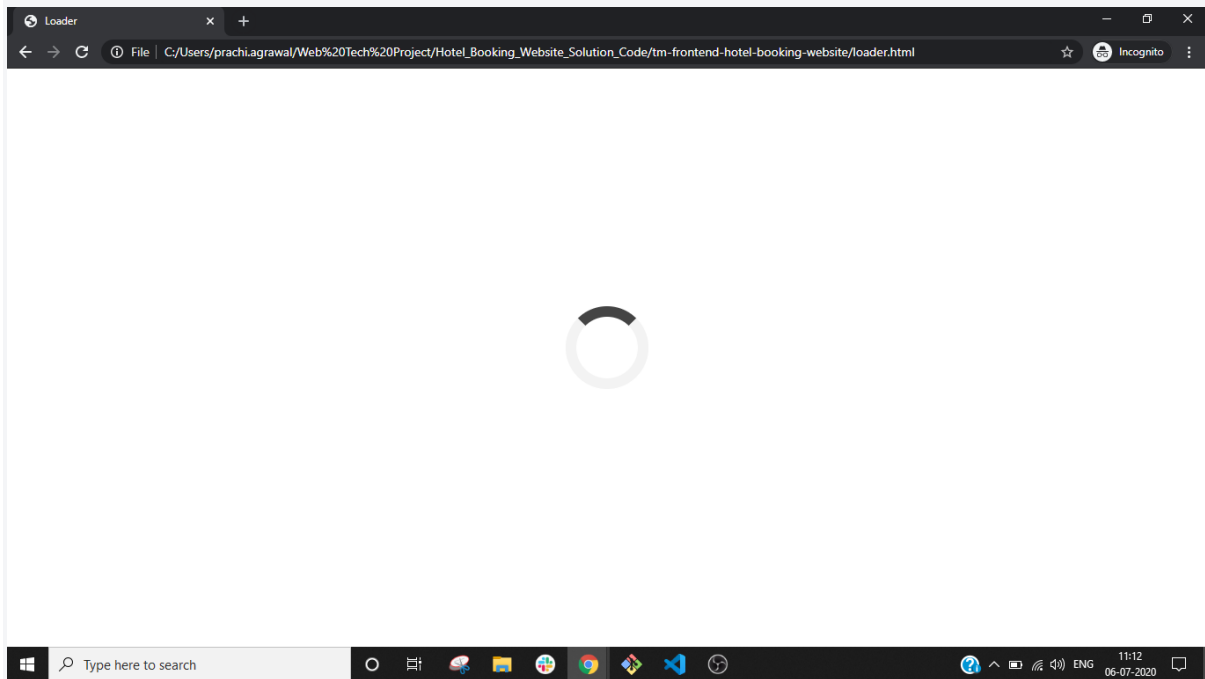
detail.html



payment.html



loader.html



Checkpoint 6

In the previous checkpoints, i started adding background images, background colors and box models to the HTML elements.

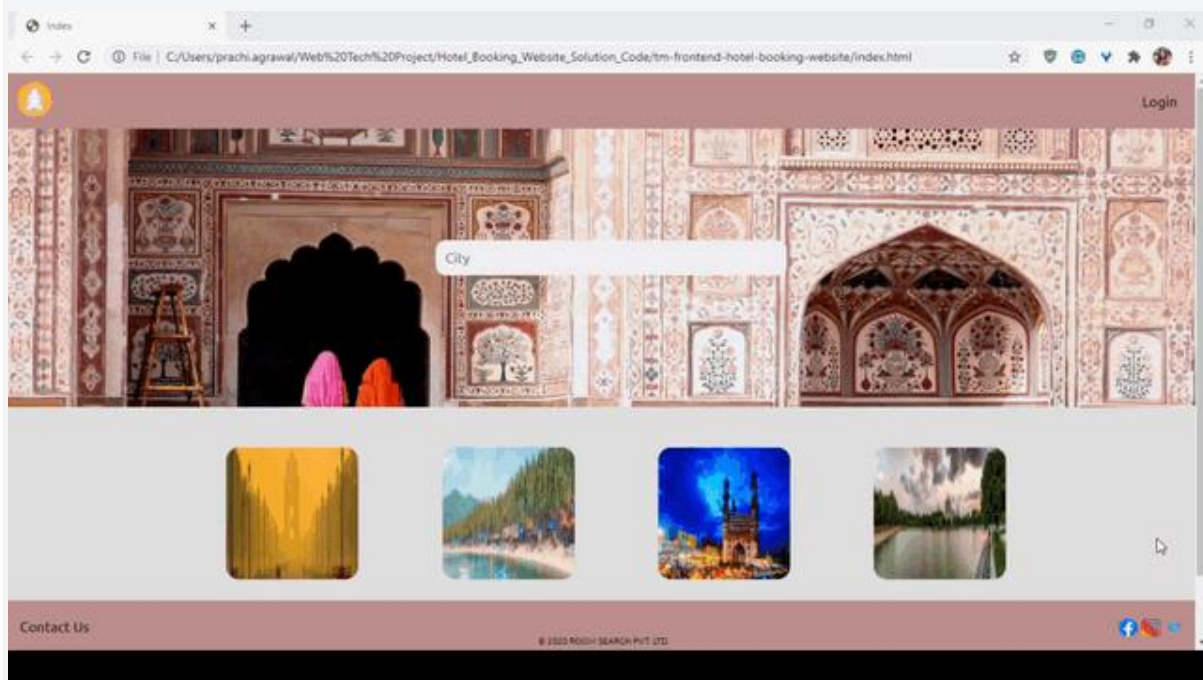
Now, I have required to beautify my HTML web pages by adding different fonts, text styles and layouts.

Additional Information:

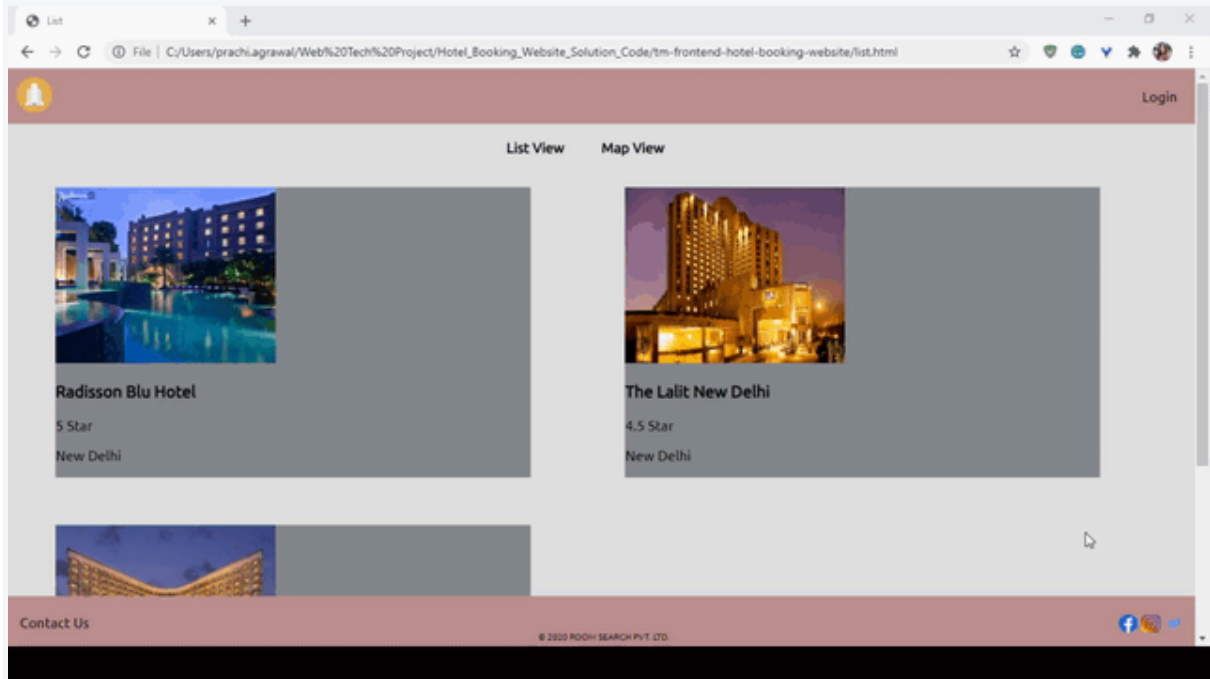
- The external font library to be included in all the HTML files is as follows:
- `<link href="https://fonts.googleapis.com/css2?family=Ubuntu&display=swap" rel="stylesheet">`
- The font family to be applied to the entire project is: 'Ubuntu', sans-serif
- **index.html**
- The background color of the search bar should be #f1f1f1
- The border of the search bar is 1px wide, solid in style and transparent in color.

Note: compare web pages with the below screenshots as well.

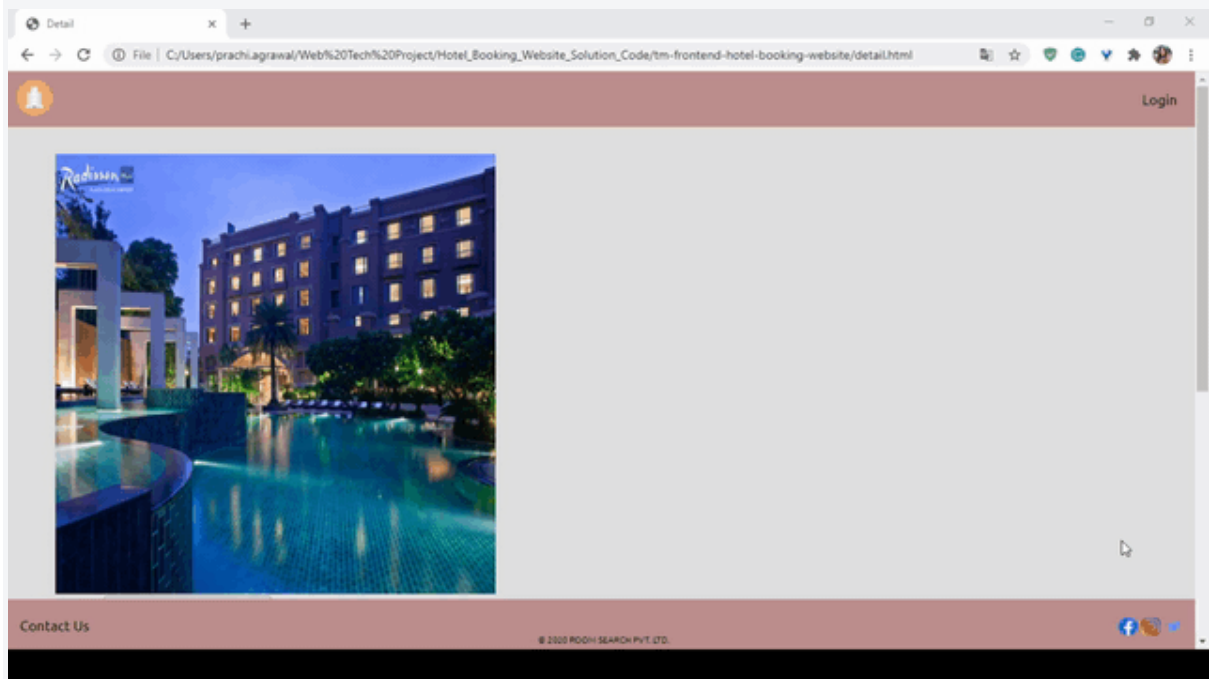
index.html



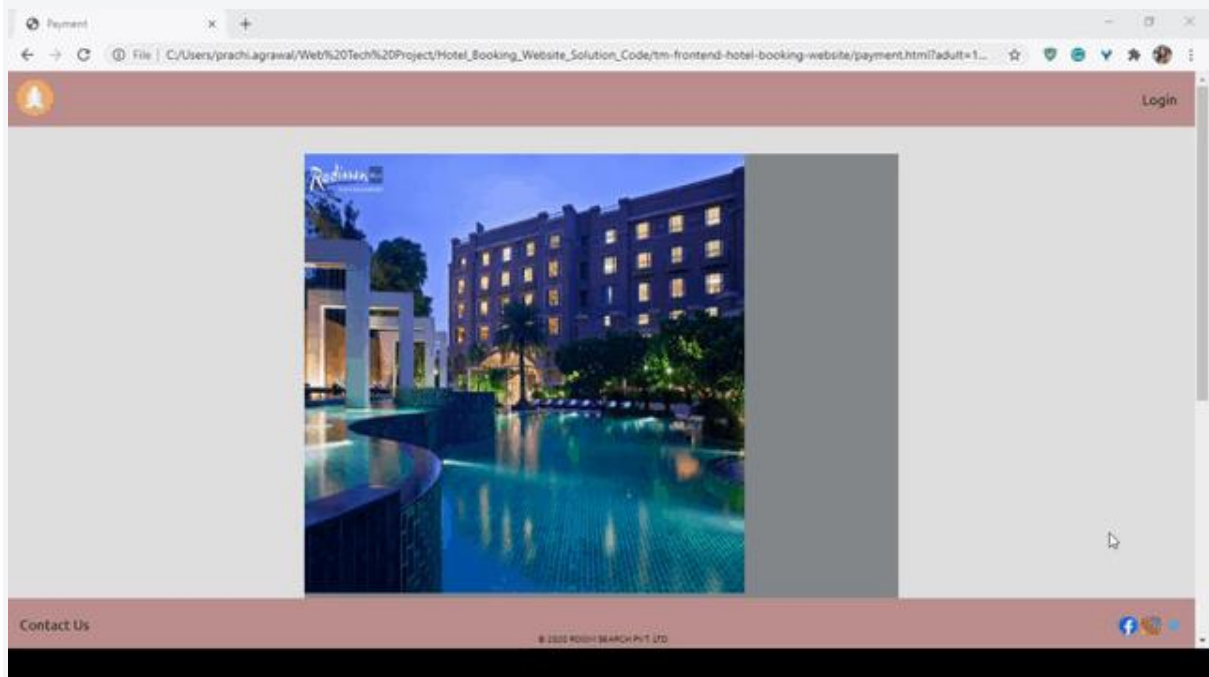
list.html



detail.html



payment.html



Checkpoint 7

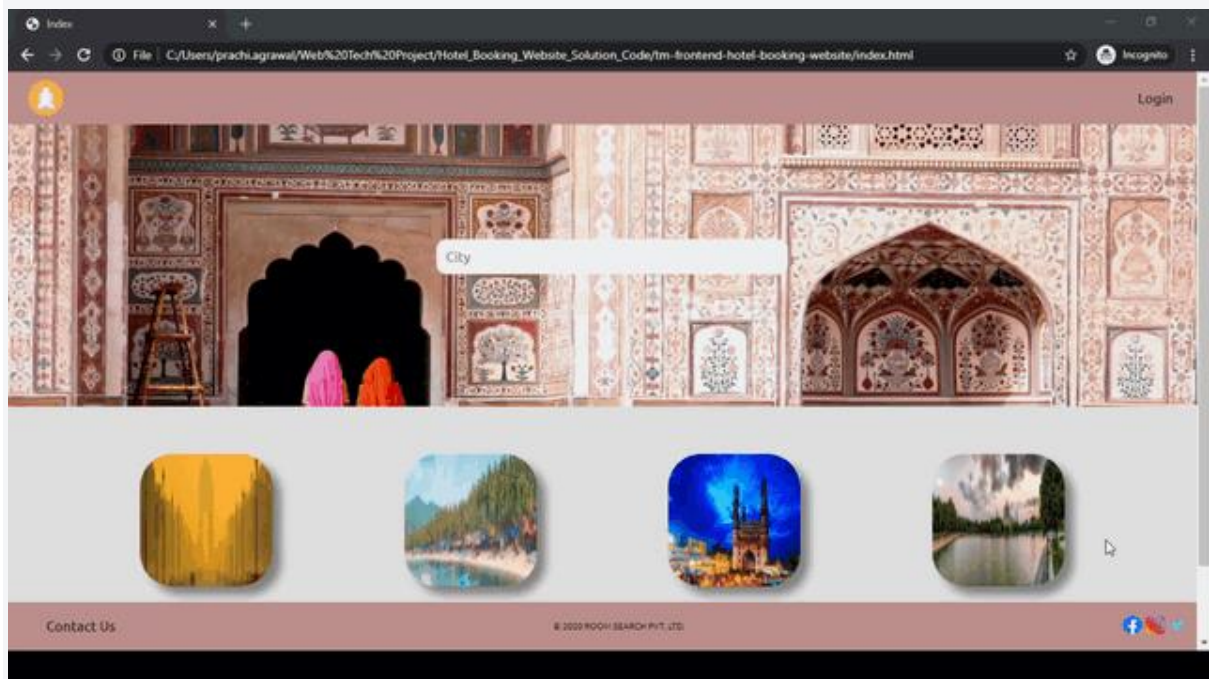
Now, I have required to beautify the HTML web pages by adding different CSS flexbox, pseudo-class and pseudo-element properties.

Additional Information:

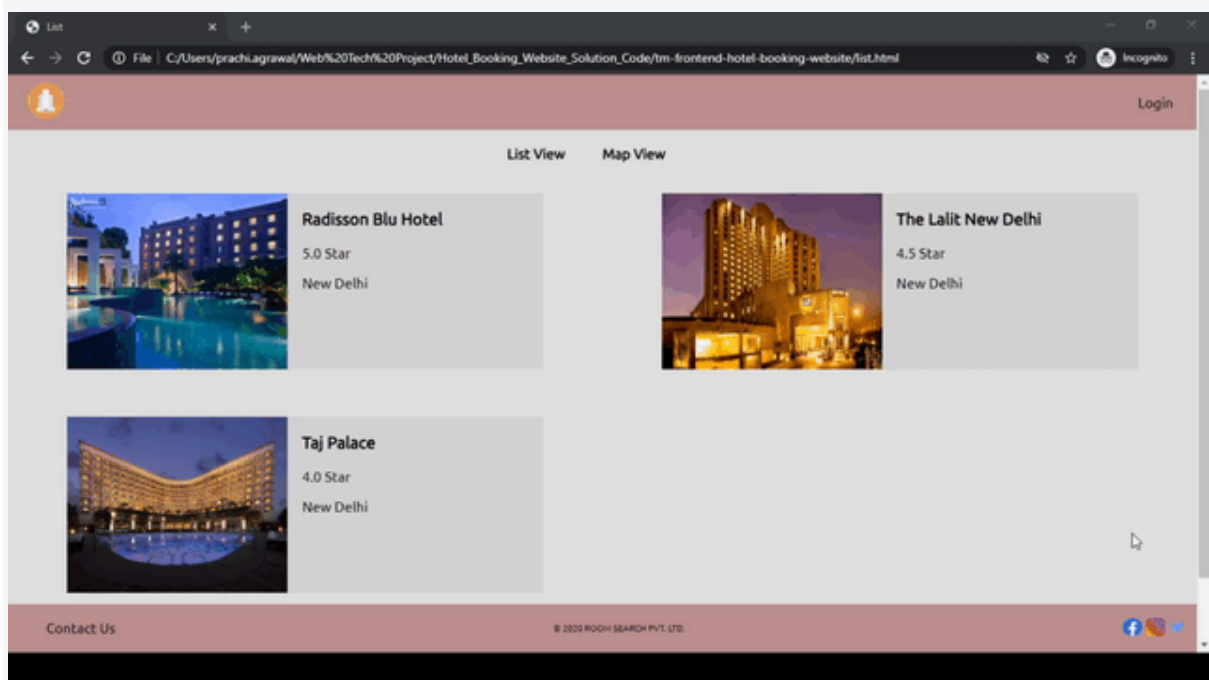
- **index.html:**
 - The city cards have a shadow: 10px 10px 10px grey.
 - The color of the overlay should be rgba(0, 0, 0, 0.5).
 - The color of the city name on overlay should be #f1f1f1.
- **list.html:**
 - The color of the div containing the hotel image and hotel name should be lightgrey.
- **payment.html:**
 - The background color of the div containing the customer details, payment details and pay now option should be rosybrown.
 - The color of the div with hotel image and hotel details should be rgb(132, 136, 139).

Note: compare web pages with the below screenshots as well.

index.html



list.html




detail.html

Detail

File | C:/Users/prachi.agrawal/Web%20Tech%20Project/Hotel_Booking_Website_Solution_Code/tm-frontend-hotel-booking-website/detail.html

Login



Adults:	<input type="text" value="1"/>
Name:	<input type="text"/>
From Date:	<input type="text" value="dd-mm-yyyy"/>
To Date:	<input type="text" value="dd-mm-yyyy"/>
Total:	<input type="text"/>
<input type="button" value="Book Now"/>	

Radisson Blu Hotel

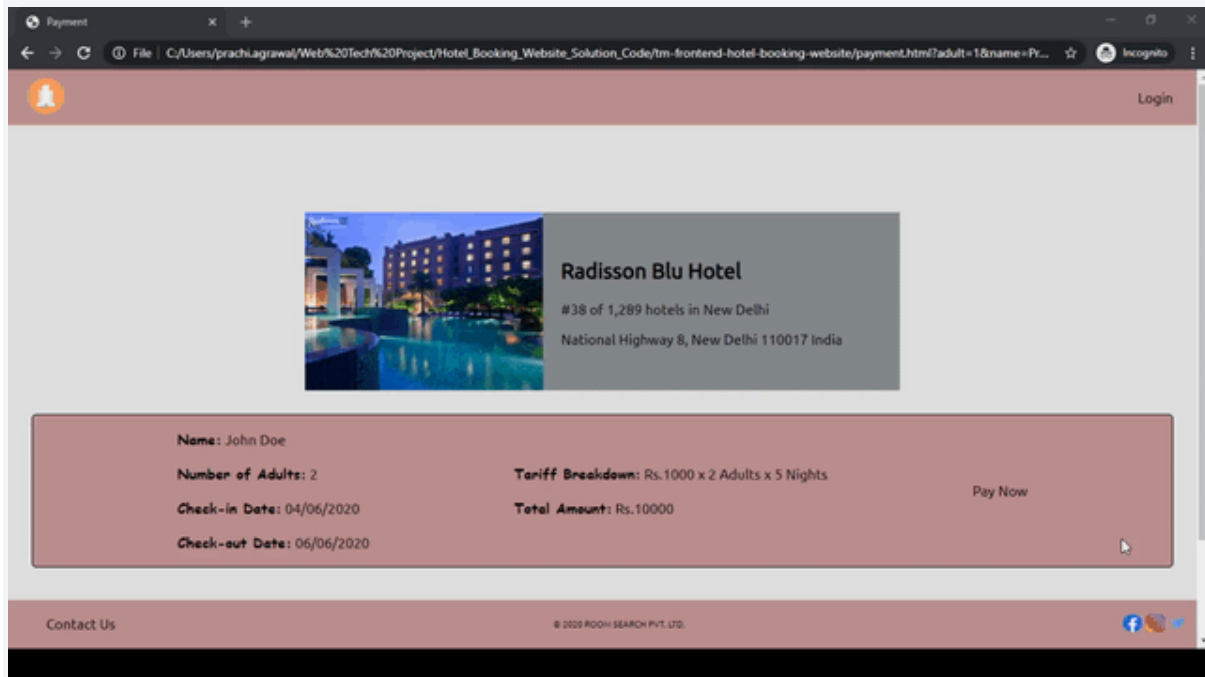
RATING

Contact Us

© 2020 ROOM SEARCH PVT. LTD.

[Facebook](#) [Twitter](#) [LinkedIn](#)

payment.html



Checkpoint 8

In checkpoint 8, I have required to beautify the HTML web pages by adding different CSS animations and Bootstrap.

Additional Information:

Import the below bootstrap libraries in the HTML files:

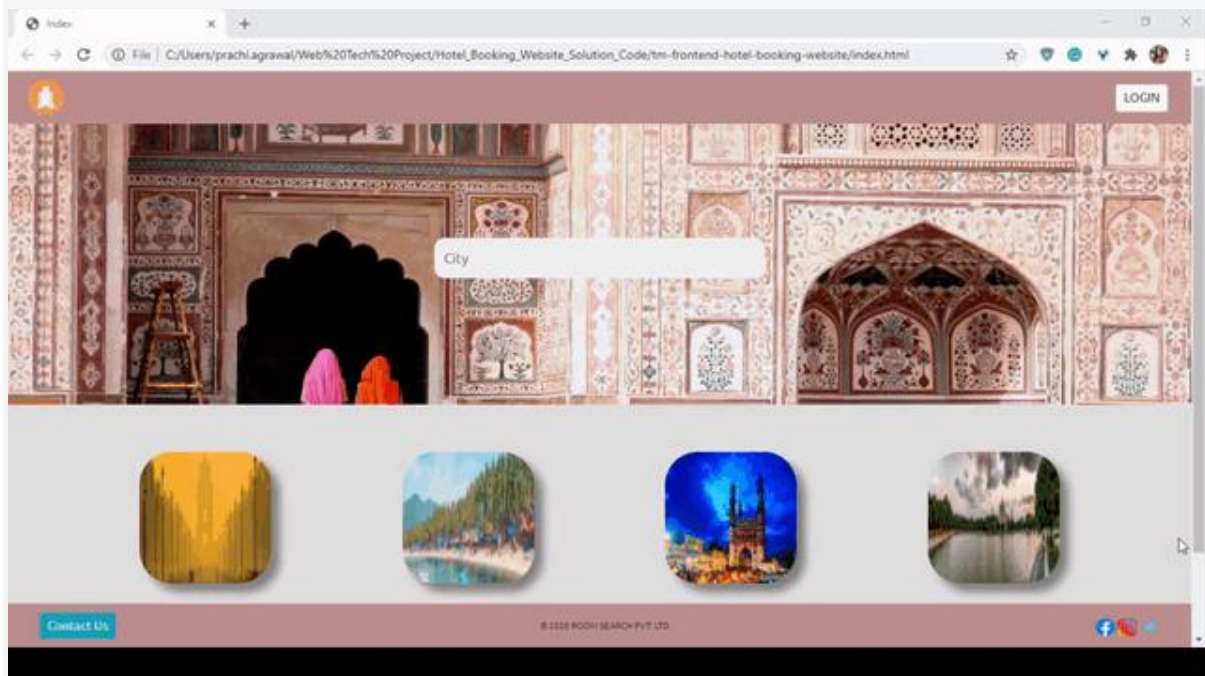
```
<link rel="stylesheet"
href="https://stackpath.bootstrapcdn.com/bootstrap/4.5.0/css/b
ootstrap.min.css">
```

```
<script
src="https://ajax.googleapis.com/ajax/libs/jquery/3.5.1/jquery
.min.js"></script>

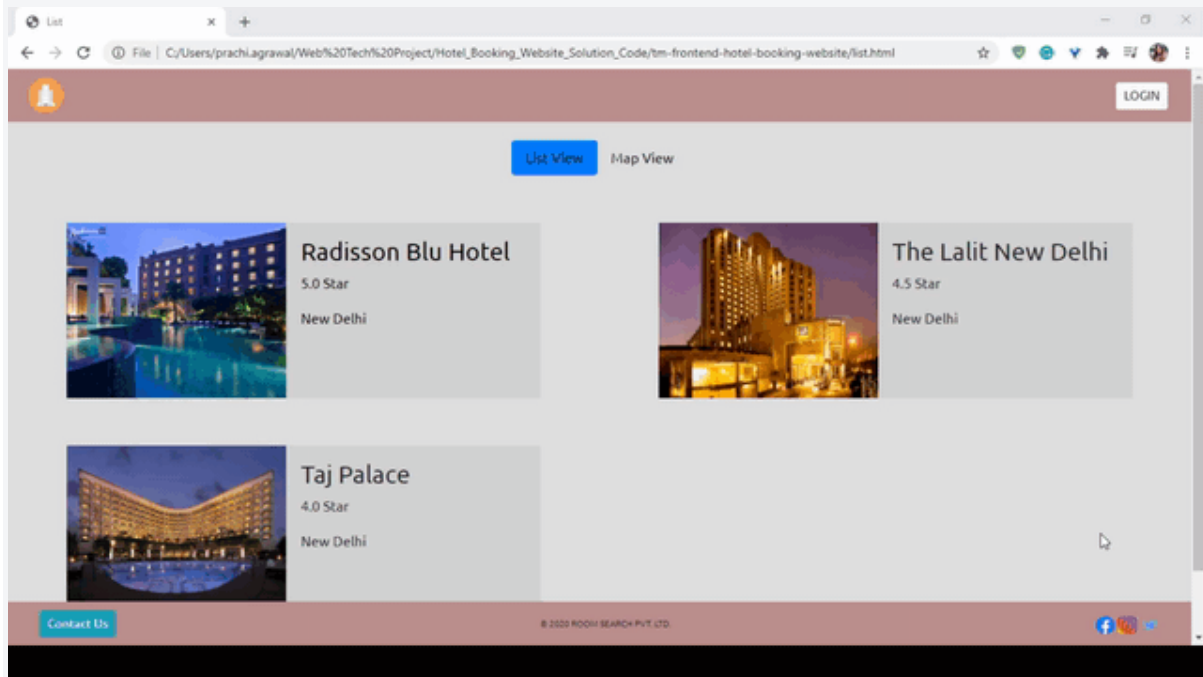
<script
src="https://stackpath.bootstrapcdn.com/bootstrap/4.5.0/js/boo
tstrap.min.js"></script>
```

Note: compare web pages with the below screenshots as well.

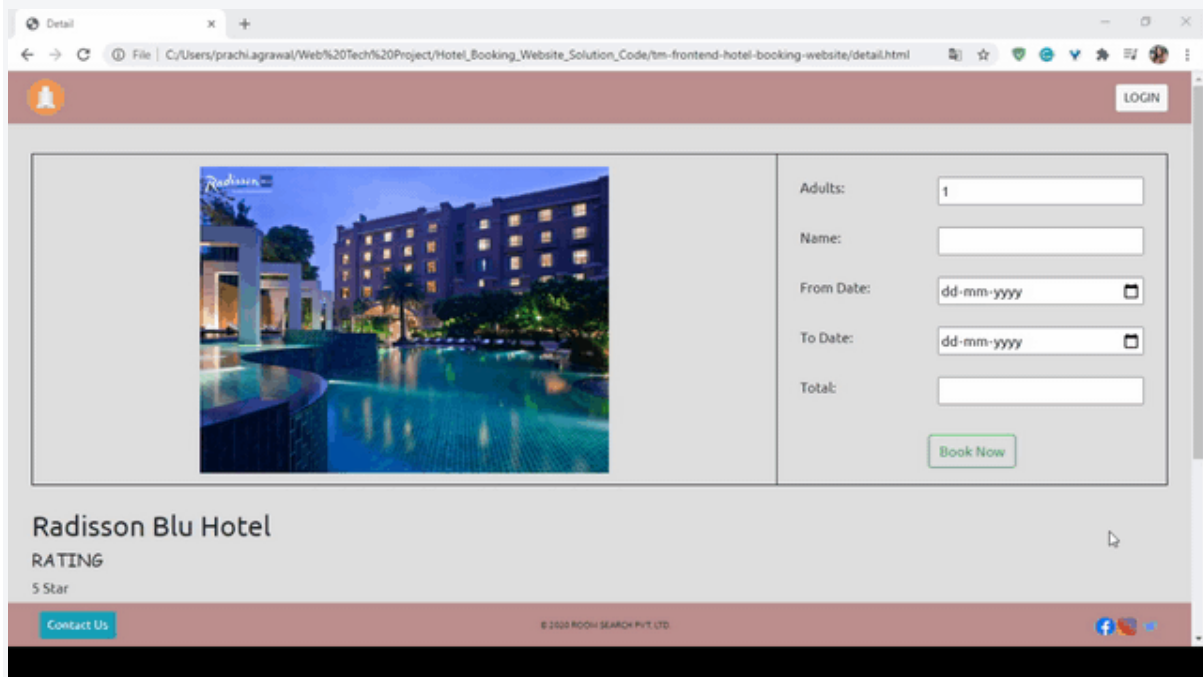
index.html



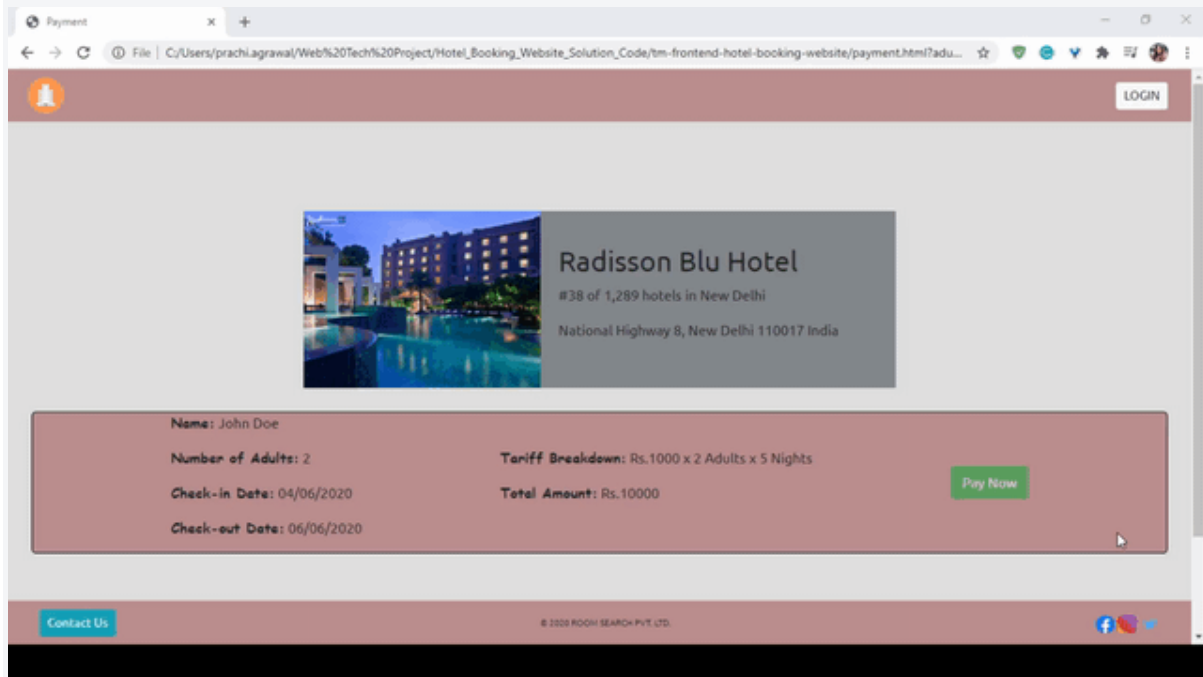
list.html



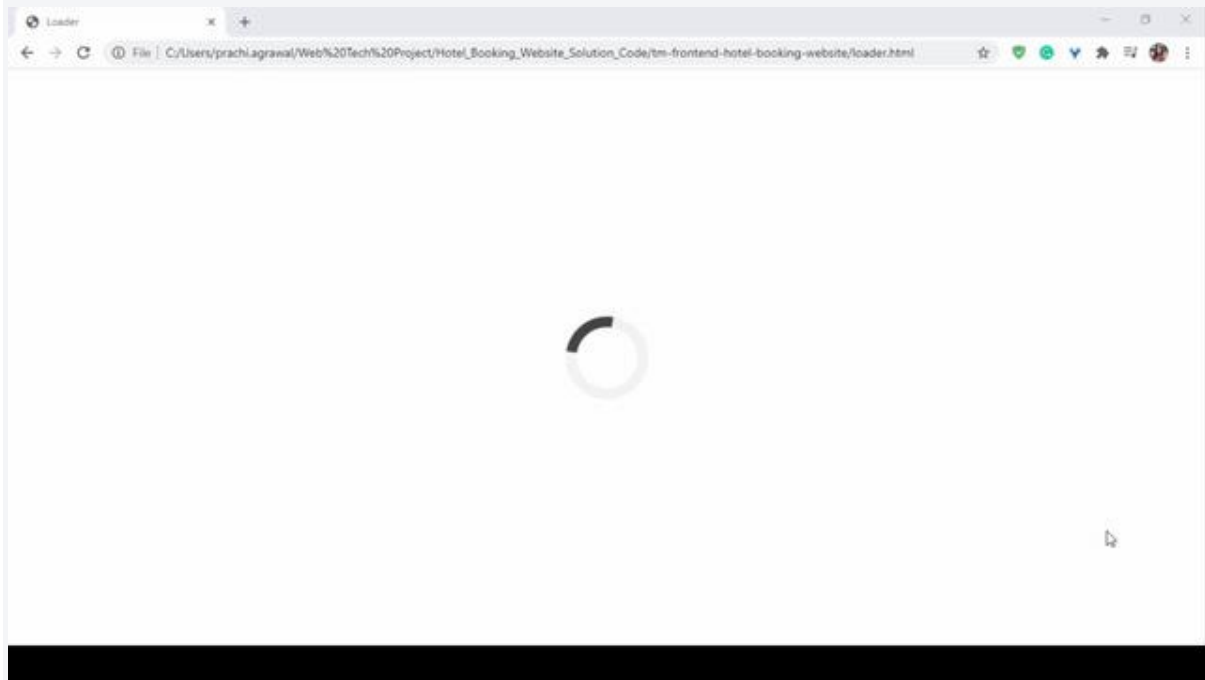
detail.html



payment.html



loader.html



Checkpoint 9

In checkpoint 9, I have required to beautify the HTML web pages by adding some more CSS and Bootstrap properties.

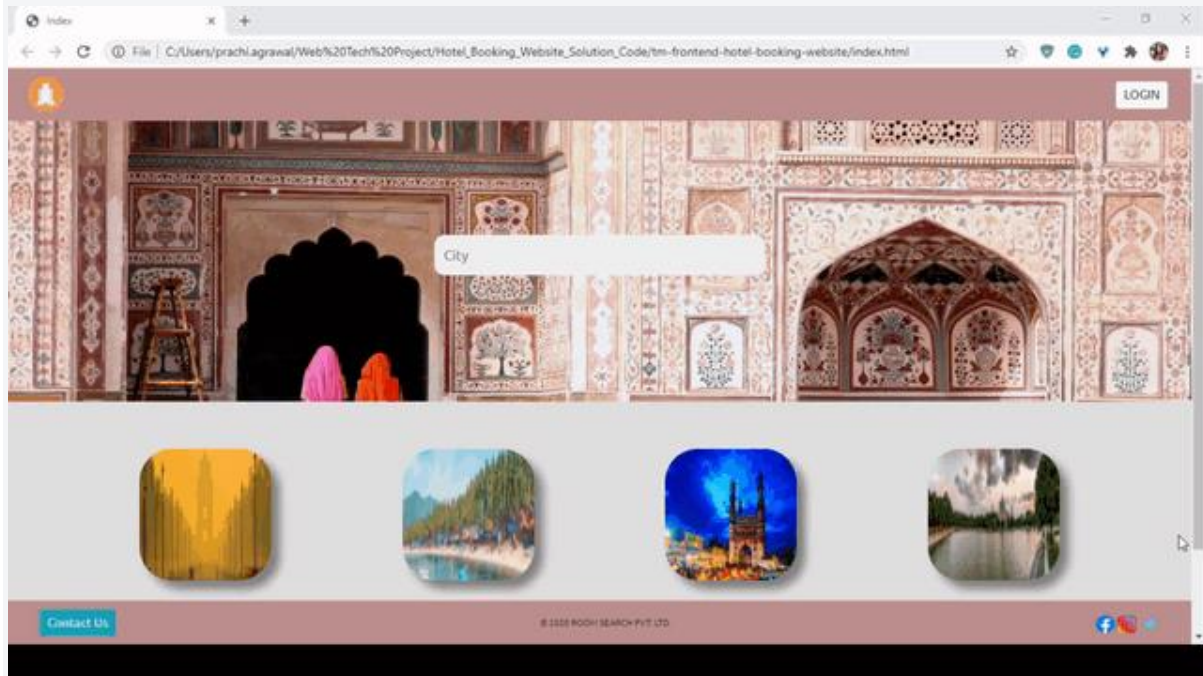
Additional Information:

I had Include the below font awesome link in the required HTML files.

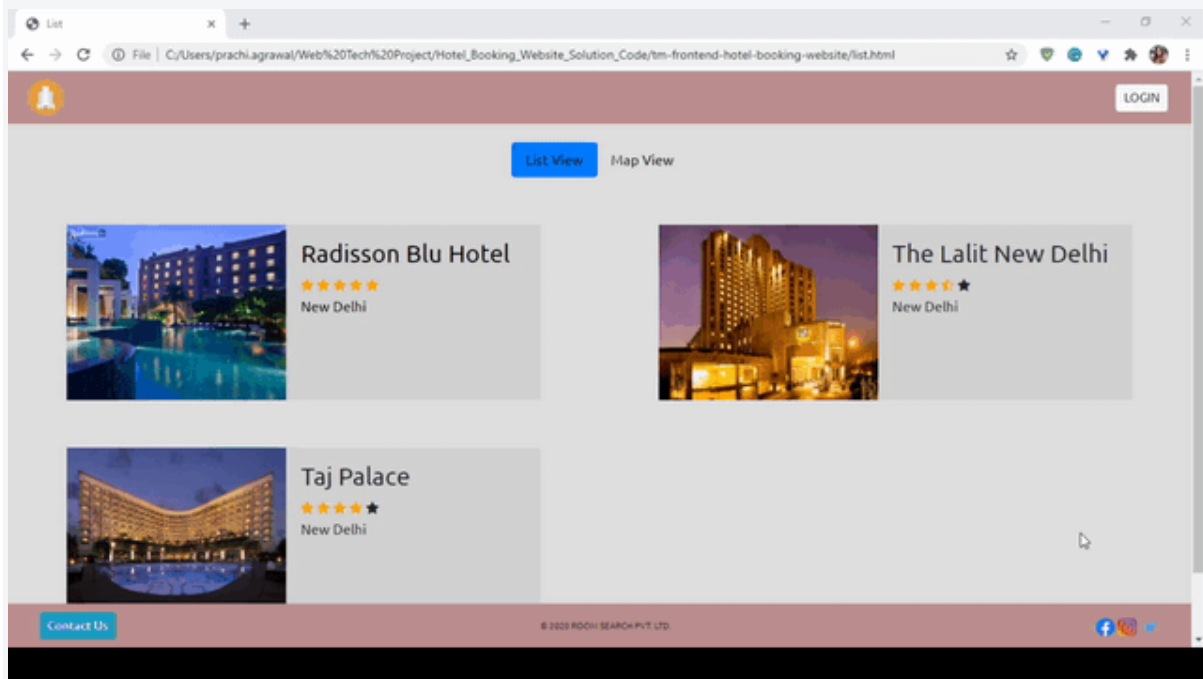
```
<link rel="stylesheet" href="https://cdnjs.cloudflare.com/ajax/libs/font-awesome/4.7.0/css/font-awesome.min.css">
```

Note: compare web pages with the below screenshots as well.

index.html



list.html




detail.html

Detail

File | C:/Users/prachi.agrawal/Web%20Tech%20Project/Hotel_Booking_Website_Solution_Code/tm-frontend-hotel-booking-website/detail.html


LOGIN




< >

Adults:

Name:

From Date: 

To Date: 

Total:

[Book Now](#)




Radisson Blu Hotel

RATING

★★★★★

[Contact Us](#)

© 2020 ROOM SEARCH PVT. LTD.


  

payment.html

Payment

File | C:/Users/prachi.agrawal/Web%20Tech%20Project/Hotel_Booking_Website_Solution_Code/tm-frontend-hotel-booking-website/payment.html?adu...

LOGIN



Radisson Blu Hotel
#38 of 1,289 hotels in New Delhi
National Highway 8, New Delhi 110017 India

Name: John Doe

Number of Adults: 2

Check-in Date: 04/06/2020

Check-out Date: 06/06/2020




Tariff Breakdown: Rs.1000 x 2 Adults x 5 Nights

Total Amount: Rs.10000

[Pay Now](#)

[Contact Us](#)

© 2020 ROOM SEARCH PVT. LTD.

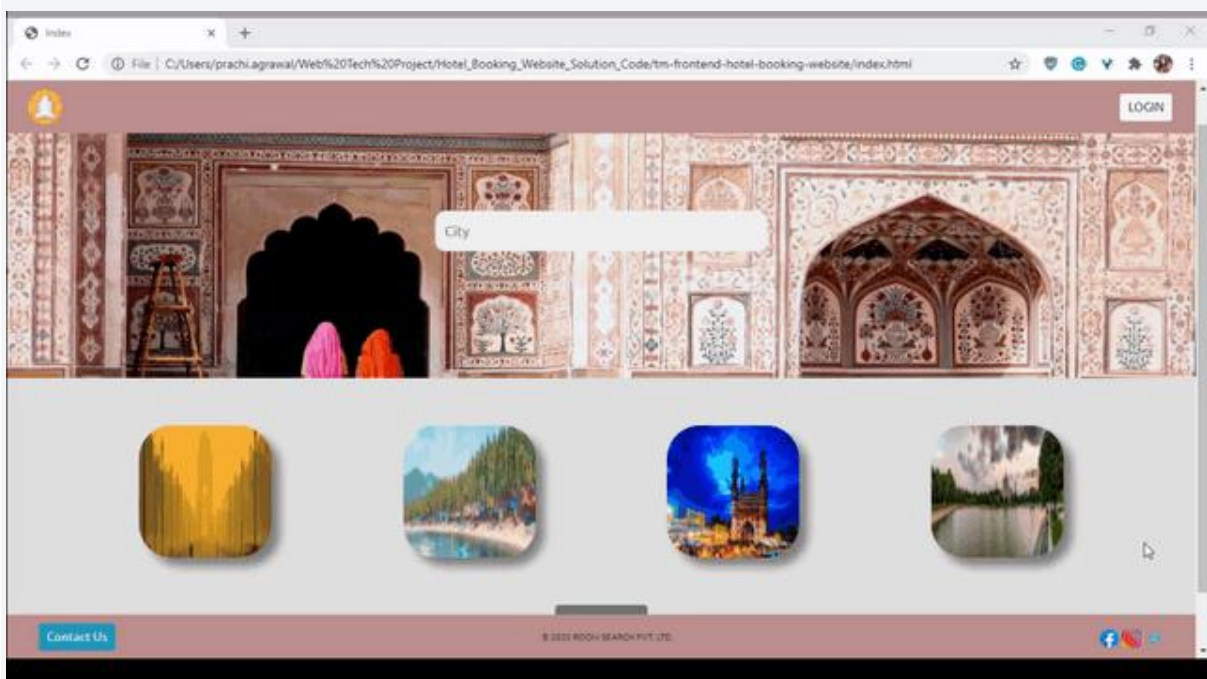
  

Next, I have required to make the web pages responsive.

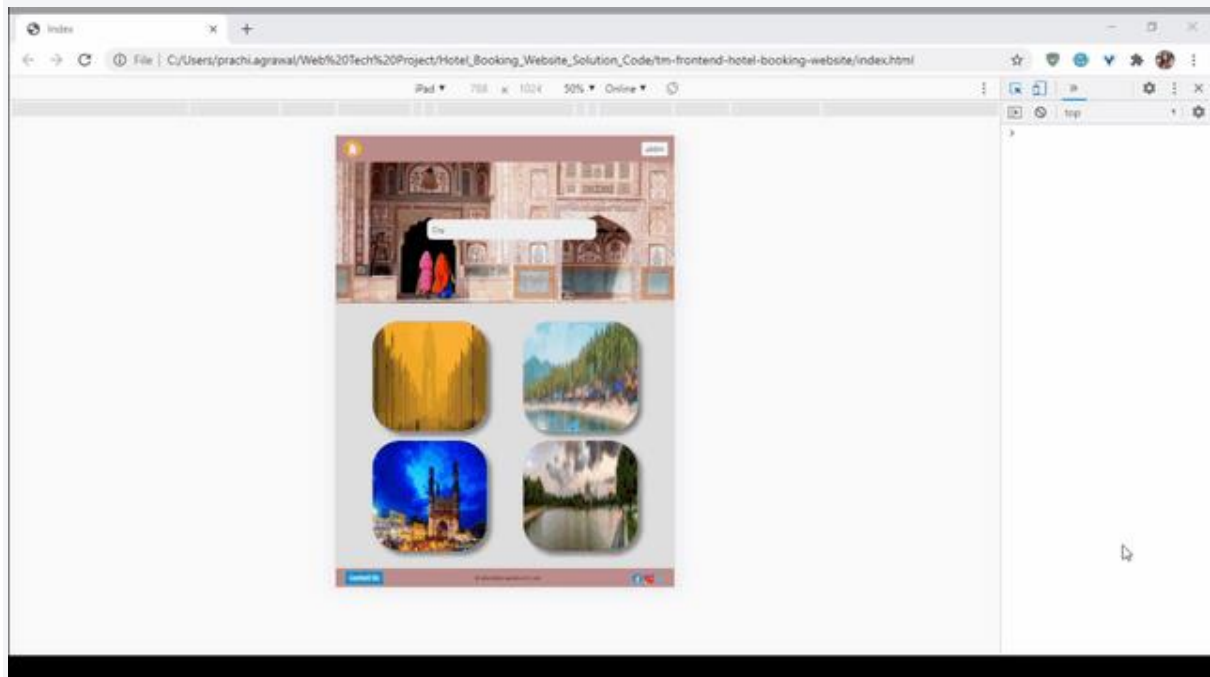
Note: compare web pages with the below screenshots as well.

index.html

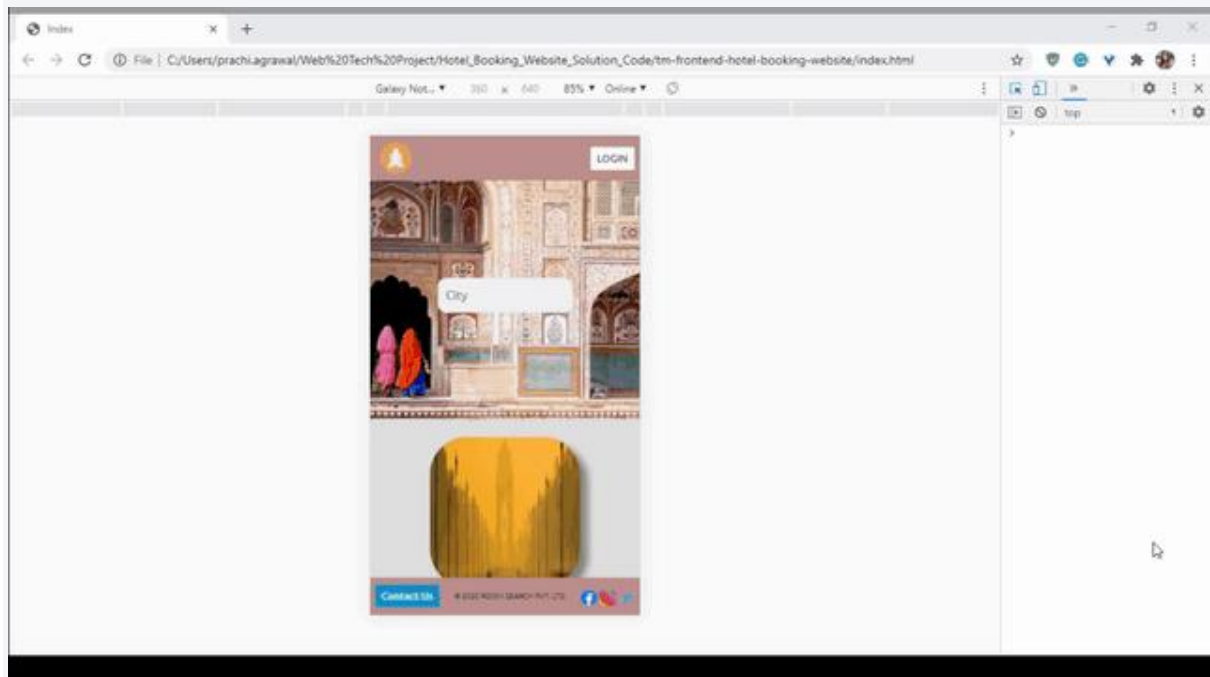
For larger screen



For screen size between width 576px and 768px

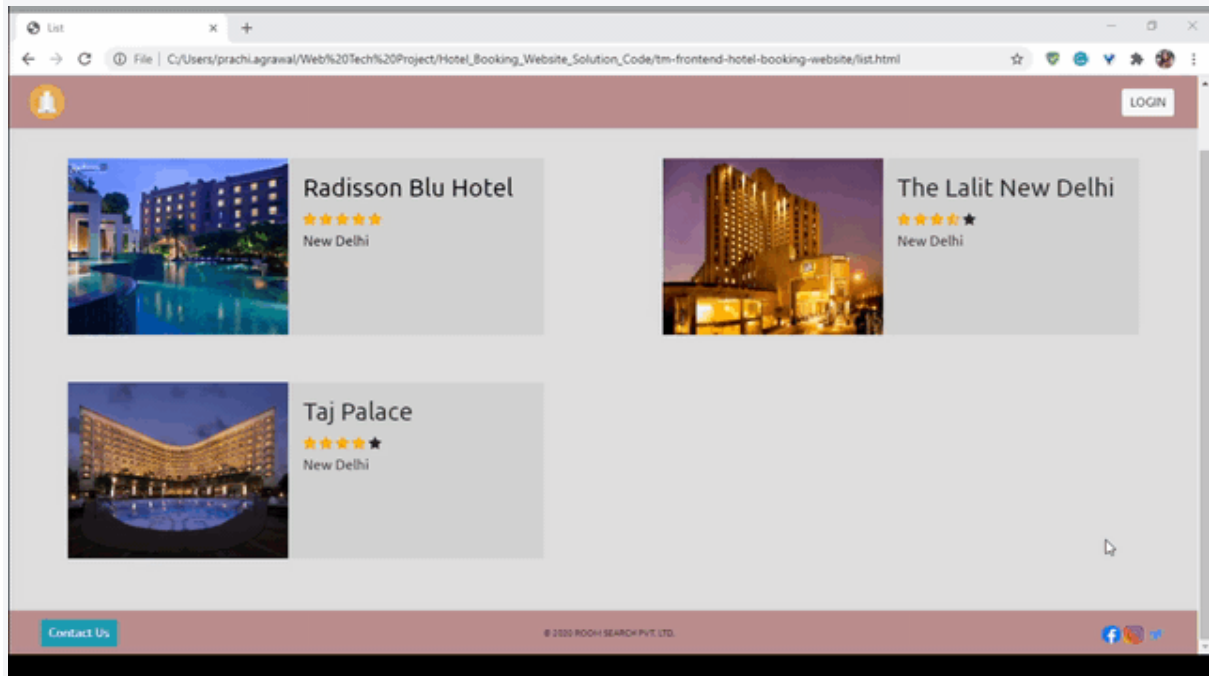


For screen size less than 576px

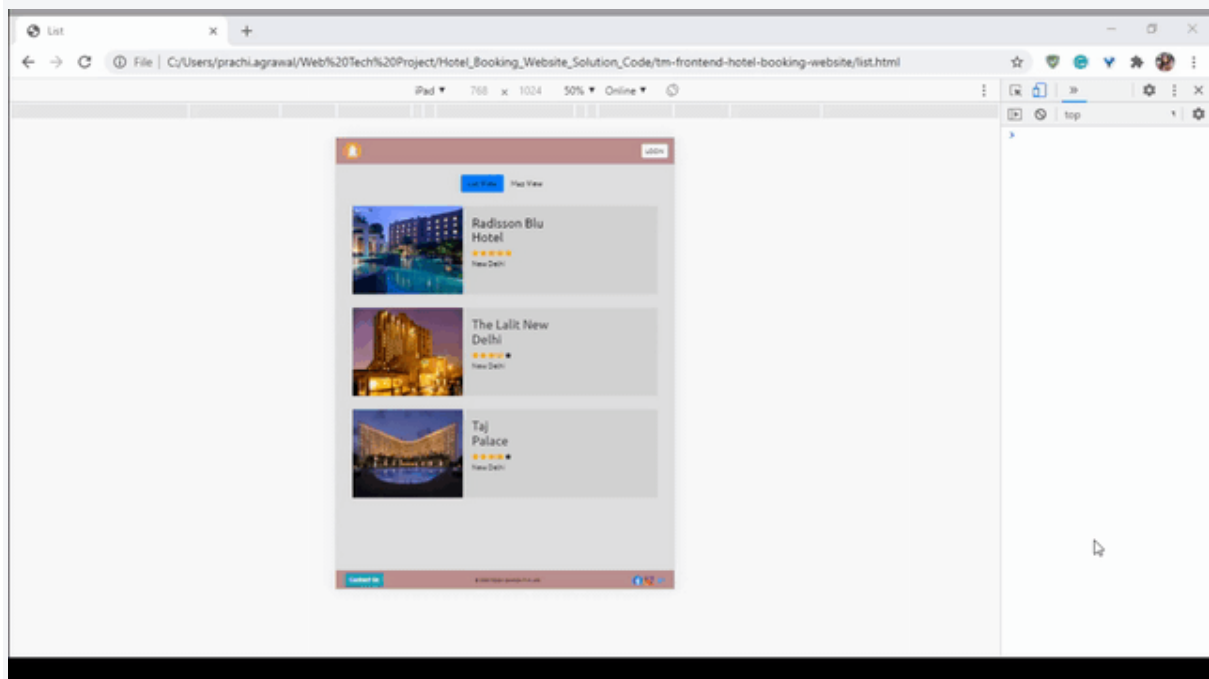


list.html

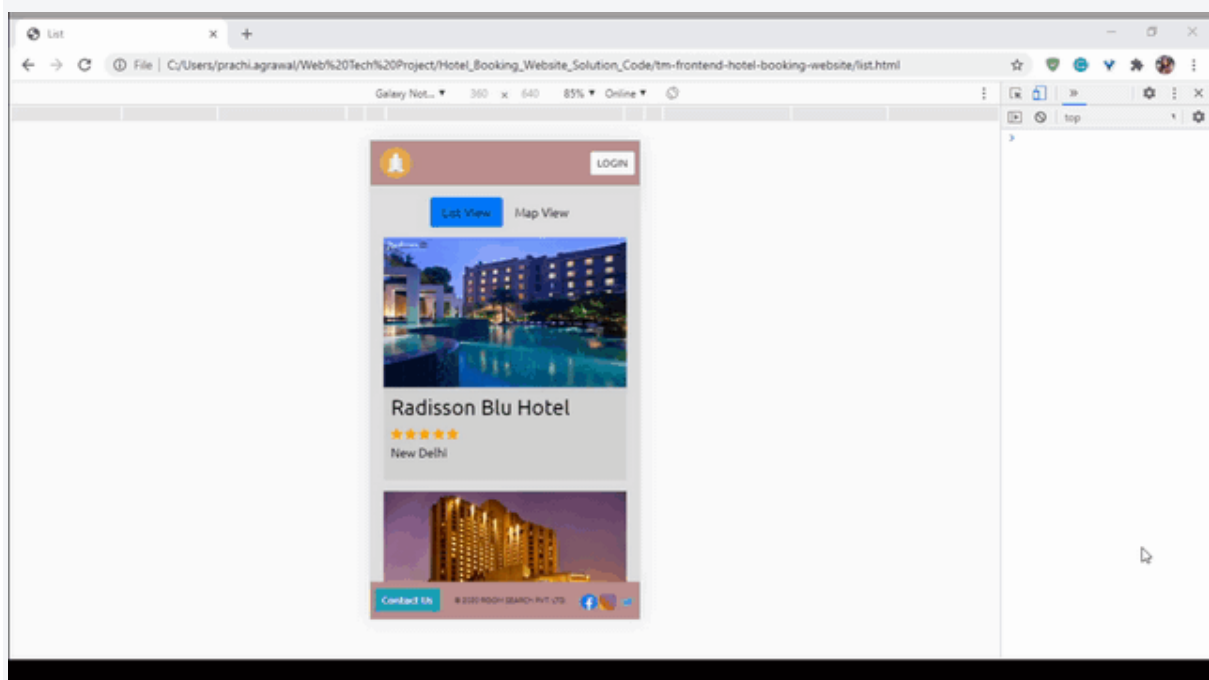
For larger screen



For screen size between 576px and 768px

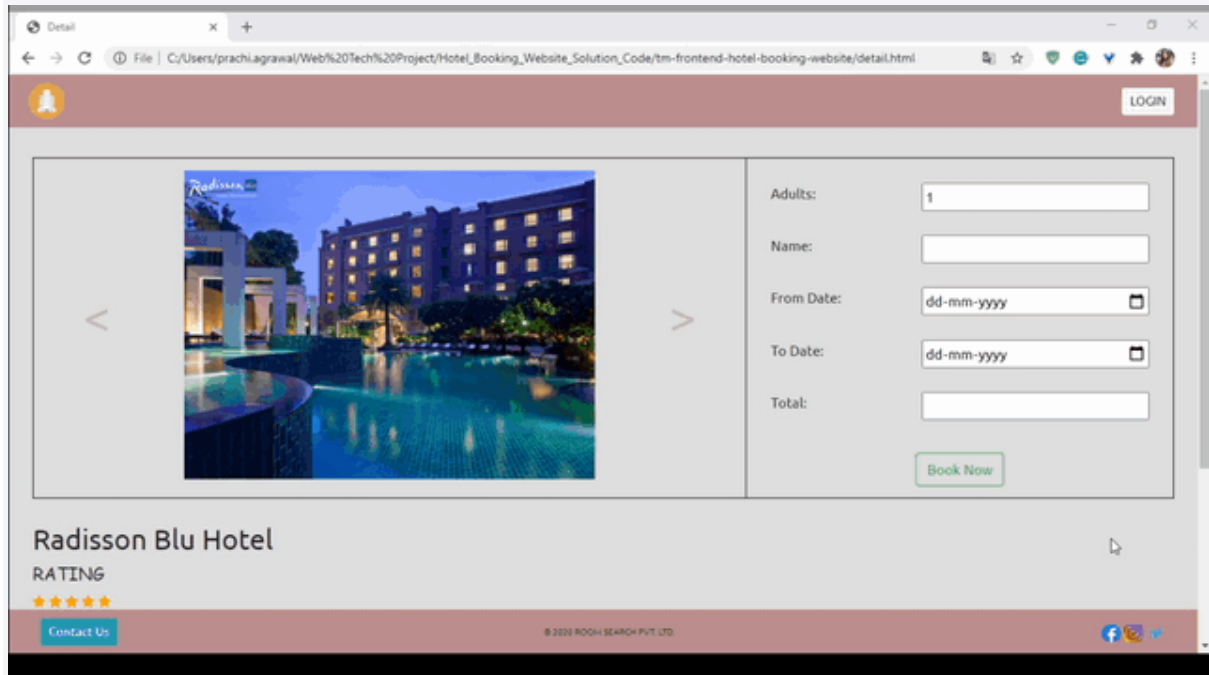


For screen size less than 576px

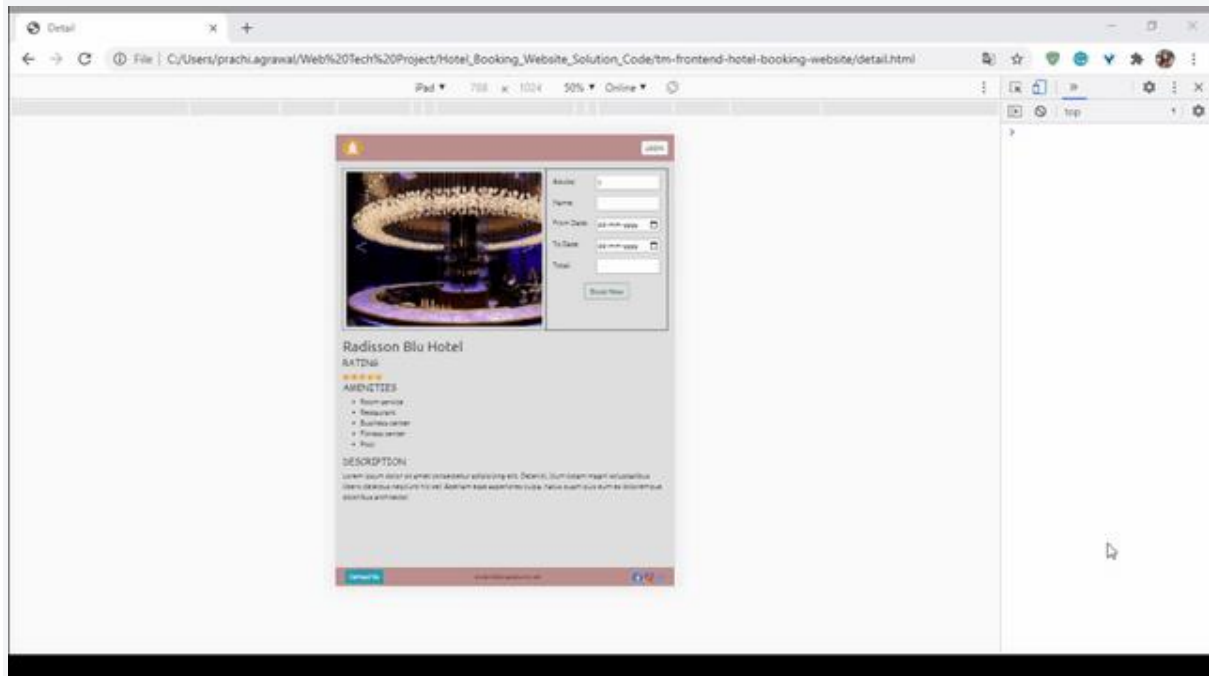


detail.html

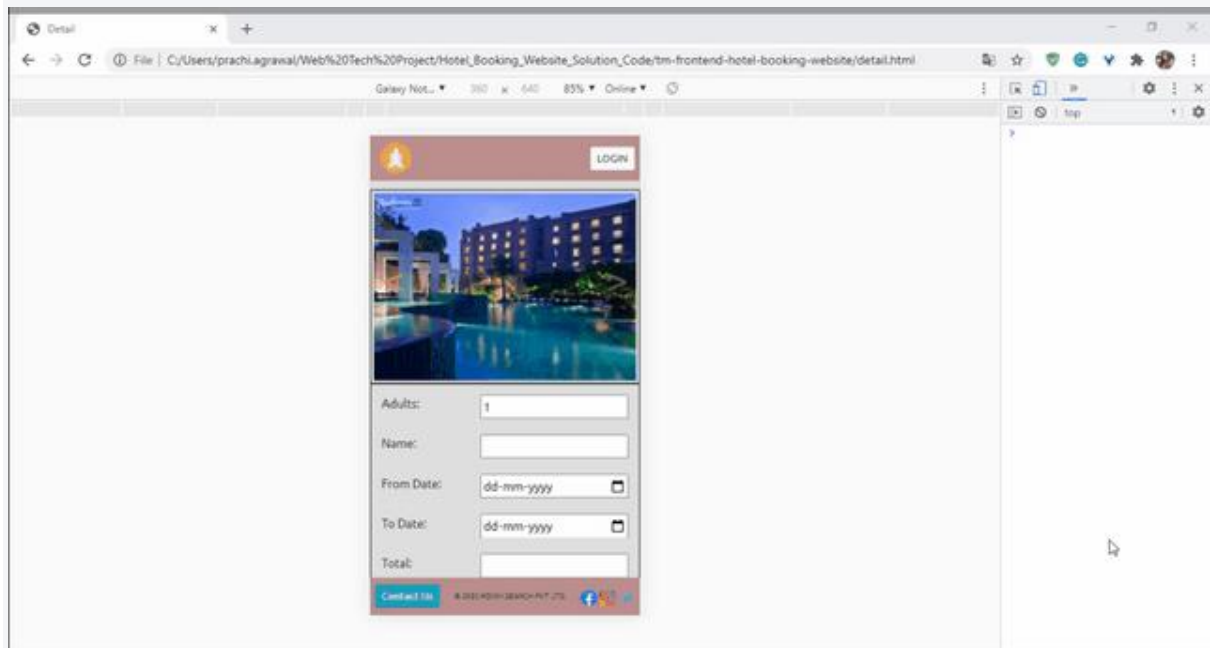
For larger screen



For screen size between width 576px and 768px

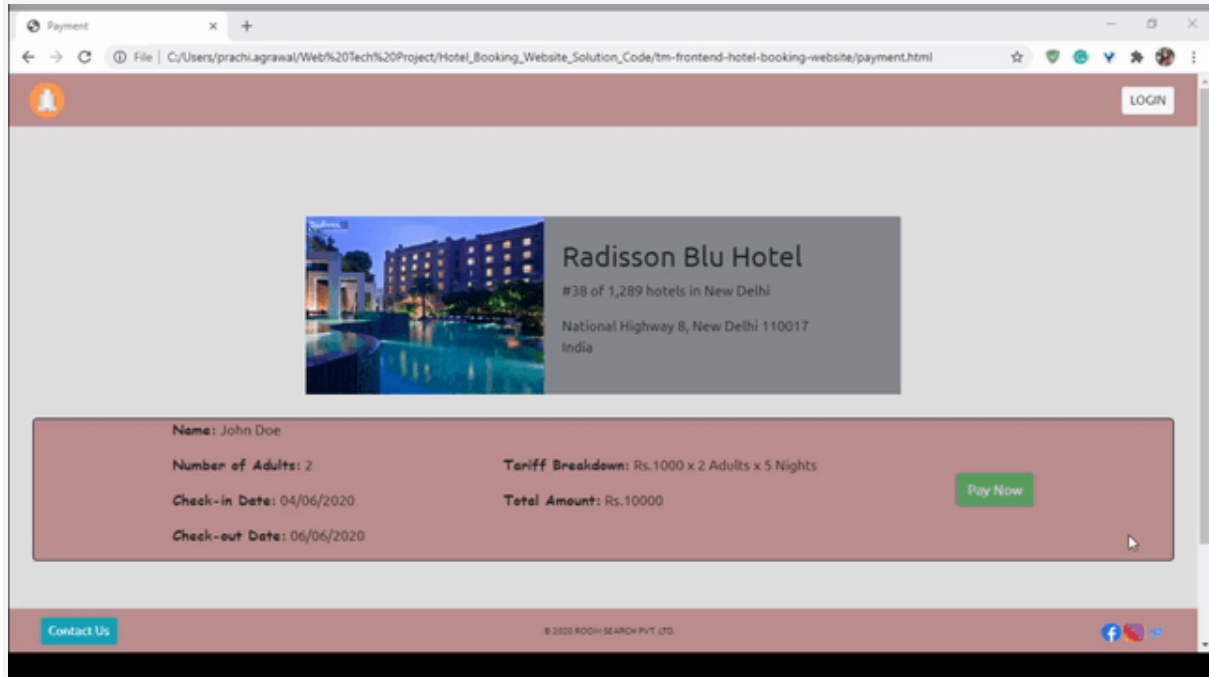


For screen size less than 576px

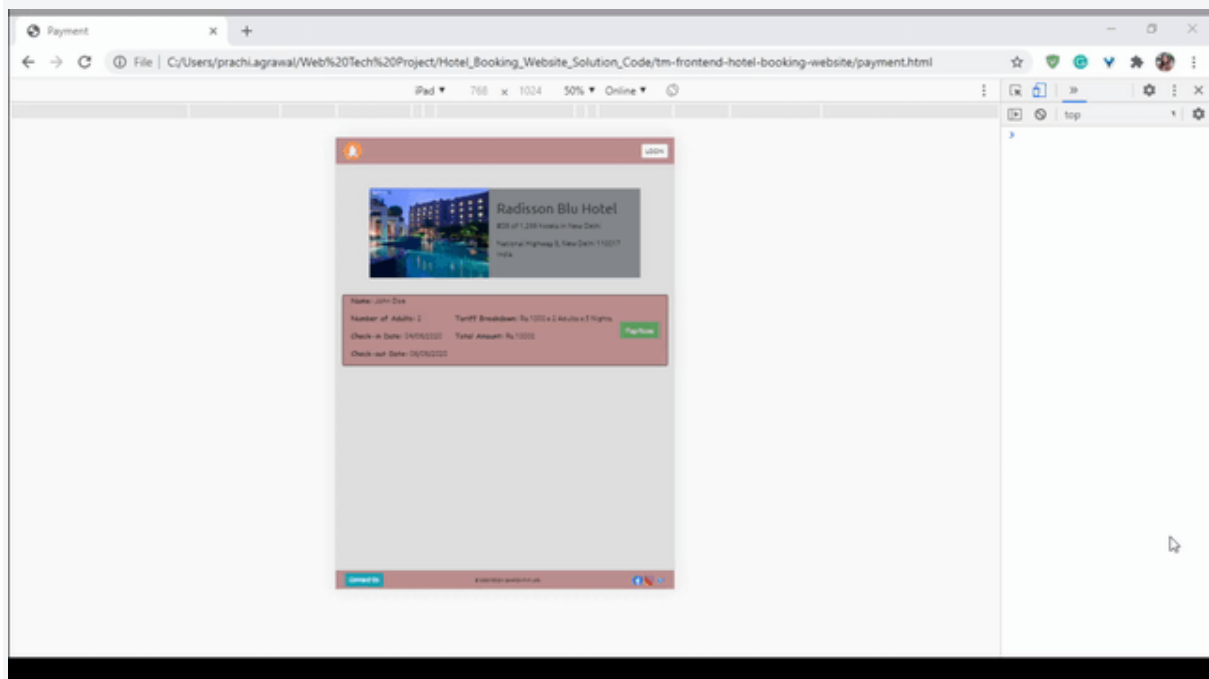


payment.html

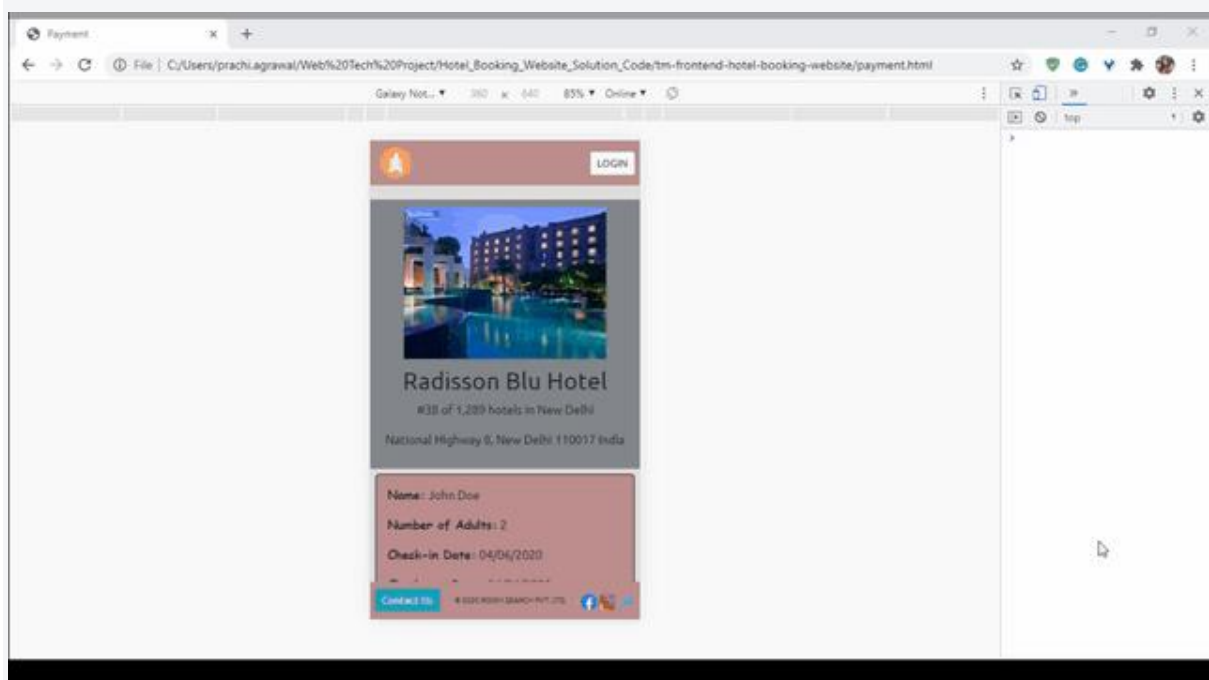
For larger screen



For screen size between 576px and 768px



For screen size less than 576px



Evaluation Rubrics

Criteria	Meets Specifications
Features Implementation (80%)	
Is the <i>index.html</i> file of the project implemented properly?	All HTML, CSS, JavaScript are included properly in the HTML file.
	The entire body is wrapped inside the main div.
	A loader div is added as the first thing in the main div.
	A header is added with logo and login button, which is implemented as bootstrap modal having a form.
	A first part of the content div is added with a search bar to search for a city and has a background image.
	The second part of the content div has city cards which are clickable and redirect us to list.html of cities. City image should have a city name as an overlay.
	The third part of the content div contains a "View More" button. When it is clicked, new city cards open.
	A footer is added with contact us button (which is implemented as bootstrap modal), social media links and a copyright text line.
Is the <i>list.html</i> file of the project implemented properly?	All HTML, CSS, JavaScript are included properly in the HTML file.
	The entire body is wrapped inside the main div.

Criteria	Meets Specifications
	A loader div is added as the first thing in the main div
	A header is added with logo and login button, which is implemented as bootstrap modal having a form
	A content div is added with bootstrap nav/tab for list view and map view
	The list view has a list of hotels with hotel image, name, rating, address. The hotel div is clickable to go the detail page
	Map view has a map with a list of hotels marked on them with details and book now option
	A footer is added with contact us button (which is implemented as bootstrap modal), social media links and a copyright text line
the <i>detail.html</i> file of the project implemented properly	All HTML, CSS, JavaScript are included properly in the HTML file.
	The entire body is wrapped inside the main div.
	A loader div is added as the first thing in the main div.
	A header is added with logo and login button, which is implemented as bootstrap modal having a form.
	A content div is added with bootstrap carousel, booking form and hotel description section.
	The booking form is implemented properly with all the required fields.
	A footer is added with contact us button (which is implemented as bootstrap modal), social media links and a copyright text line.

Criteria	Meets Specifications
Is the payment.html file of the project implemented properly	All HTML, CSS, JavaScript are included properly in the HTML file.
	The entire body is wrapped inside the main div.
	A loader div is added as the first thing in the main div.
	A header is added with logo and login button, which is implemented as bootstrap modal having a form.
	A content div is added with hotel details, customer details and payment details with pay now button.
	A footer is added with contact us button (which is implemented as bootstrap modal), social media links and a copyright text line.
contact.html file of the project implemented properly	The title is added in the head tag.
	The form is added in the body tag to show contact us input fields.
login.html file of the project implemented properly.	The title is added int the head tag.
	The form is added in the body tag to show login input fields.
loader.html file of the project implemented properly	The animation CSS should be included properly in the HTML file.
	A loader div is added in the body tag for showing loader.
loader.css file of the project implemented properly.	The styling for loader should be done correctly with proper CSS animation and transform.
common.css file of the project implemented properly	
	Font family is added to all elements.

Criteria	Meets Specifications	
	Proper styling done for Header and Footer elements like login, contact us button, social media images, logo.	
	Proper styling is done for Modals in header and footer like login and contact us modal.	
	Background colour for common elements like header and footer.	
<i>index.css</i> file of the project implemented properly	All the content divs are coloured and aligned properly.	
	All the content have padding, margin and border as required.	
	City overlay has proper styling with the transition.	
	The search bar has proper styling with the background image.	
<i>list.css</i> file of the project implemented properly.	All the content divs are coloured and aligned properly.	
	All the content have padding, margin and border as required.	
	Font awesome stars have checked styling.	
<i>detail.css</i> file of the project implemented properly.	All the content divs are coloured and aligned properly.	
	All the content have padding, margin and border as required.	
	Carousel and carousel image has proper styling.	
	Font awesome stars have checked styling.	
<i>payment.css</i> file of the project implemented properly.	All the content divs are coloured and aligned properly.	
	All the content have padding, margin and border as required	

Criteria	Meets Specifications
	All the images having proper styling
code formatted correctly	
My code easy to read	Variables are named after the contents or functionalities that they represent.
	The code contains good comments that explain how the complicated portions of the code work.

Note: All code files and code that I have already pushed on My github repository

When you want to acces my all project on github then you can refer my account Link which is given bellow

Link: <https://github.com/avinashdaud001/Hotel-Booking.git>

- **assests**
- images
- image-urls
- **scripts** (*All this files will be currently empty*)
- common.js
- detail.js
- index.js
- list.js
- payment.js

- styles
- common.css

```
• .socialmedia {  
•     height: 20px;  
•     width: 22px;  
•     margin-right: 20px;  
•  
• }  
• .login{  
•     color:black;  
•     font-weight: 500;  
•     float: right;  
•     margin-right: 5%;  
•     margin-top: 20px;  
•     /* border:1px solid black; */  
• background-color: lightgoldenrodyellow;  
• text-decoration: none;  
•  
•  
•  
•  
• }  
• .login a{  
•     text-decoration: none;  
•     color: black;  
•  
•     /* zhhfhthhx */  
• }  
•  
• .logo{  
•     height: 60px;  
•     width: 60px;  
•     margin-left: 1%;  
• }  
•  
• .cities,.hotels {  
•     height: 150px;  
•     width: 150px;;  
• }  
•  
• body {  
•     height: 100%;  
•     width: 100%;  
•     margin: 0;
```

```

    background-color: #e0e0e0;
}

html {
    height: 100%;
    width: 100%;
}

/* header, footer{ */
/* } */
header{
    /* position: -webkit-sticky; */
    background-color: rosybrown;
    position: sticky;
    top: 0;
    padding: 0.5px;
}
footer{
    box-sizing: border-box;
    font-family: sans-serif;

    background-color: rosybrown;
    position: fixed;
    bottom: 0;
    width: 100%;
    text-align: right;
}

.contact{
    text-align: left;
    margin-left: 20px;
    float: left;
}

.contact a{
    text-decoration: none;
    color: black;
    padding: 0.5px;
    margin-left: 20px;
}

```

```

•
•     /* font-weight: bold; */
•
• }
• .span{
•     font-size: 10px;
• text-align: center;
•     font-family: sans-serif;
•     margin-top: -15px;
•
• }
•
•

```

- detail.css

```

• .hotel-details{
•     height: 400px;
•     width: 400px;
•     margin: 2% 4% 0%;
• }
•
•
• /* #content > * {
•     margin-left: 4%;
• } */
•
• #form{
•     margin: 0% 4% 1%;
• }
•
• #description {
•     margin: 1% 4% 2%;
• }
• #content img{
•     height: 300px;
•     width: 400px;
•     margin-left: 10px;
•     margin-top: 10px;
•     margin-bottom: 10px;
• }
• table{
•     border:3px solid black;
•     width:100%;
•     border-collapse: collapse;
• }
• table td{
•     border:3px solid black;
•     text-align: center;
•     border-collapse: collapse;

```

```

•
• }
• #box{
•     line-height: 26px;
•     margin-top: 20px;
•     margin-left: 20px;
•     margin-right:20px;
•     margin-bottom: 20px;
•     /* hhxgfh */
• }
• .checked {
•     color: orange;
• }
• #form input{
•     height: 22px;
•     width: 190px;
•     margin-left: 35px;
•
• }
• #form button{
•     padding:5px;
• }
• #description h6 h5{
•     font-family:Arial, Helvetica, sans-serif;
•
• }
• .w3-display-left{
•     float: left;
•     position: relative;
•
•
• }
• .w3-display-right{
•
•     margin-left: 397px;
•     position: relative;
•
•
•
•
•
•
• }
• .slides button{
•     margin-top: 120px;
•     position: absolute;
•
•
•
• }
• .slides{

```

```

•     margin-left:70px;
•
•     margin-bottom: 0px;
•
• }

```

- index.css

```

• #search-bar-div {
•     margin-right: 0%;
•     background-image: url('https://media-
cdn.tripadvisor.com/media/photo-o/14/10/2e/af/india.jpg');
•     height: 380px;
•     background-size: cover;
•     background-repeat: no-repeat;
•     background-position: center;
•
• }
•
• /*
• .contact span{
•     position: relative;
•     display: flex;
•     margin : auto;
•     top: 25%;
• } */
•
•
• #search-bar{
•     padding:5px;
•     width: 350px;
•     border-radius: 12px;
•     font-size: 16px;
•     position: relative;
•         display: block;
•         margin-bottom: -400px;
•         margin : auto;
•         top:35%;
•
•
•         /* dgsghsfns */
•
•
• }
• #city-cards {
•     justify-content: space-evenly;
•     margin-left:7%;
•     /* margin-right: 10%; */
•     margin-top: 35px;
•     margin-bottom: 25px;

```

```

    /* cursor: pointer; */

}

.cities {
    padding: 4%;
    border-radius: 35%;
    /* position:unset; */
    width: 50px;
    height: 50px;
    box-shadow: 10px 10px 5px;
    color:gray;

}

.image--overly a{
    text-decoration: none;
    color: rgb(228, 228, 195);
}

.font-face {
    font-family: 'Ubuntu';
    font-style:normal;
    font-weight: 400;
    font-display: swap;
    src:
url(https://fonts.gstatic.com/s/ubuntu/v19/4iCs6KVjbNBYlgoKew72j00.woff
2) format('woff2');
    unicode-range: U+0400-045F, U+0490-0491, U+04B0-04B1, U+2116;
}

.viewmore{
    text-align: center;
    color: azure;
    text-decoration: none;
    margin-left: -20px;

}

.image{
    position:relative;

```

```

• width:150px;
• padding-right: 9px;
• display:inline-flex;
• margin: 4%;
•
•
•
•
• }
• /* .cities{
• display: inline-block;
• width:150px
• } */
•
• .image--overly{
• position:absolute;
• top:0;
• left:0;
• right:0;
• bottom: 0;
• width:100%;
• height: 100%;
• background-color: rgba(231, 235, 198, 0.6);
• color:rgb(247, 242, 238);
• display:flex;
• flex-direction:row;
• align-items: center;
• justify-content: center;
• opacity:0;
• border-radius: 35%;
•
• }
• .image--overly:hover{
• opacity: 1;
• color: rgb(241, 232, 236);
•
• }
•
•
•
•
•
•
•
•

```

- list.css

```

• .hotels-list {
• margin:2%;
• margin-left: 100px;
• width: 35%;
•

```



```

•     background-color: rgb(208, 216, 219);
•
•     display: inline-flex;
•     /* mgj */
•
• }
• .hotels-list:hover{
•     background-color: rgb(209, 145, 175);
• }
•
•
•
• .hotels-list > p {
•     margin-left: inherit;
• }
• .detail{
•     text-align: center;
• text-decoration: none;
• }
• .detail a{
•     text-decoration: none;
•     color: black;
•     font-weight: bold;
•     background-color: rgb(148, 148, 211);
•
• }
• /* .detail a:hover{
•     opacity: 1;
•     color: rgb(214, 83, 142);
•     scale: 1.1;
• } */
• .hotels-list p{
•     text-decoration: none;
•     color: black;
•     display: flex;
•     float: right;
•     line-height: 25px;
•     margin-left: 20px;
• }
• .checked {
•     color: orange;
• }

```

- loader.css

```

• .loader {
•     border: 12px solid #f3f3f3;
•     border-radius: 50%;
•     border-top: 16px solid #444444;
•     width: 70px;
•     height: 70px;

```

```

•   margin: 0 auto;
•   margin-top: 20%;
•   margin-bottom: 20%;
•   }
•   /* xbx */
•   .loader {
•       border: 16px solid #f3f3f3;
•       border-radius: 50%;
•       border-top: 16px solid #3498db;
•       width: 120px;
•       height: 120px;
•       -webkit-animation: spin 1s linear infinite; /* Safari */
•       animation: spin 1s linear infinite;
•   }
•
•   /* Safari */
•   @-webkit-keyframes spin {
•       0% { -webkit-transform: rotate(0deg); }
•       100% { -webkit-transform: rotate(360deg); }
•   }
•
•   @keyframes spin {
•       0% { transform: rotate(0deg); }
•       100% { transform: rotate(360deg); }
•   }

```

- payment.css

```

•   #hotel-payment {
•       background-color: rgb(132,136,139);
•       width: 50%;
•       /* height: 20%; */
•       margin: 0 auto;
•       margin-top: 2%;
•       margin-bottom: 2%;
•       height: 300px;
•   }
•   .hotel-payment {
•       margin: 2%;
•       margin-left: 300px;
•       width: 52%;
•       /* height: 30%; */
•       background-color: rgb(208, 216, 219);
•       /* position: inline; */
•       display: flex;
•
•   }
•   .hotel-payment > p {
•       margin-left: inherit;
•   }

```

```

• .hotel-payment p h3 {
•   text-decoration: none;
•   color: black;
•   display: contents;
•   float: bottom;
•   line-height: 35px;
•   margin-left: 50px;
•   margin-top: 20px;
• }
• .hotels{
•   height: 180px;
•   width: 220px;
• }
• .data{
•   margin-left: 35px;
•   margin-top: 20px;
• }
•
•
•
•
• #customer-details {
•   margin: 2%;
• }
• /*
• #bill-details {
•   border: 1px solid black;
•   margin: 2%;
•   border-radius: 5px;
•   padding: 1% 2%;
• } */
• /* hxfh */
• #customer-details {
•   border: 1px solid black;
•   margin: 3%;
•   border-radius: 5px;
•   padding: 1% 2%;
•   display: flex;
•   margin-bottom: 200px;
•   background-color: rosybrown;
• }
• .A{
•   margin-left: 120px;
• }
• .B{
•   margin-left: 120px;
•   margin-top: -20px;
• }

```

```

• .C{
•     margin-left: 450px;
•     margin-top: -50px;
•
• }
• img {
•     height: 500px;
•     width: 500px;
•
• }
• #pay a{
•     text-decoration: none;
•     color:black;
•     margin-left: 100px;
•
• }
•

```

• contact.html

```

• <!DOCTYPE html>
• <html lang="en">
• <head>
•     <meta charset="UTF-8">
•     <meta http-equiv="X-UA-Compatible" content="IE=edge">
•     <meta name="viewport" content="width=device-width, initial-
scale=1.0">
•     <link rel="stylesheet" href="./styles/common.css">
•     <title>Contact</title>
• </head>
• <body>
•     <p>Thank you for reaching out!!!</p>
•
•     <p>Please enter your email and we will get back to you.</p>
•
•     <form action="./index.html" method="get">
•         <input type="email" for="submit" name="email" id="email"
required placeholder="Enter your email"><br>
•         <button type="submit" id="submit" name="submit">Submit</button>
•     </form>
•
• </body>
• </html>

```

• List.html

```

• <!DOCTYPE html>
• <html lang="en">
• <head>
•     <meta charset="UTF-8">
•     <meta http-equiv="X-UA-Compatible" content="IE=edge">
•     <meta name="viewport" content="width=device-width, initial-
scale=1.0">

```

```

•   <link rel="stylesheet" href="./styles/common.css">
•   <link rel="stylesheet" href="./styles/list.css">
•   <link rel="stylesheet"
href="https://cdn.jsdelivr.net/npm/bootstrap@4.6.1/dist/css/bootstrap.min.css">
•   <script
src="https://cdn.jsdelivr.net/npm/jquery@3.6.0/dist/jquery.slim.min.js"
></script>
•   <script
src="https://cdn.jsdelivr.net/npm/popper.js@1.16.1/dist/umd/popper.min.js"></script>
•   <script
src="https://cdn.jsdelivr.net/npm/bootstrap@4.6.1/dist/js/bootstrap.bundle.min.js"></script>
•   <link rel="stylesheet"
href="https://cdn.jsdelivr.net/npm/font-awesome@4.7.0/css/font-awesome.min.css">
•   <title>List</title>
• </head>
• <body>
•   <header>
•
•
•
•   <div> 
•
•   <button class="login" type="button" class="btn btn-light"
data-toggle="modal" data-target="#myModal" style="width:auto;
".style.display='block' >LOGIN</button> </div>
•
•
•
•
•
•
•
•
•
•
•   </header>
•
•
•
•   <div id="Content Div" >
•     <div class="detail" style="display: flexbox; ">
•       <button> <a href="#list-view">List View</a></button>
•       <button> <a href="#map-view">Map View</a></button>
•
•
•
•     </div>

```

```

•
•
•   <div id="list-view">
•       <div class="hotels-list">
•           <a href="./detail.html" >
•               
•
•               <p><i><b >Radisson Blu Hotel
•                   <br><br>
•                   <span class="fa fa-star checked"></span>
• <span class="fa fa-star checked"></span>
• <span class="fa fa-star checked"></span>
• <span class="fa fa-star checked"></span>
• <span class="fa fa-star checked"></span><br>
•               New Delhi</p>
•               </b></i>
•
•           </a>
•       </div>
•
•       <div class="hotels-list">
•           <a href="" >
•               
•               <p> <i><b>The Lalit New Delhi<br>
•                   <br>
•                   <span class="fa fa-star checked"></span>
• <span class="fa fa-star checked"></span>
• <span class="fa fa-star checked"></span>
•
• <span class="fa fa-star-half-full checked" ></span>
• <span class="fa fa-star" style=></span><br>
•               New Delhi</b></i> </p>
•           </a>
•       </div>
•
•       <div class="hotels-list">
•           <a href="" >
•               
•               <p> <i><b>Taj Palace <br>
•                   <br>
•                   <span class="fa fa-star checked"></span>
• <span class="fa fa-star checked"></span>
• <span class="fa fa-star checked"></span>
• <span class="fa fa-star checked"></span>
• <span class="fa fa-star" style=></span><br>
•               New Delhi</b></i></p>

```

```

•         </a>
•     </div>
•
•     </div>
• </div>
• </div>
•
•
•
•
•     <div id="map-view" >
•         
•         <p><br>MAP VIEW</p>
•     </div>
• </div>
•
• <footer>
•     <br>
•
•     <div class="contact">
•
•
•
•
•         <button type="button" class="btn btn-primary" data-
toggle="modal" data-target="#exampleModal">
•             contact us
•         </button>
•     </div>
•
•     <!-- Modal -->
•
•         <a href="https://www.facebook.com/" target="_blank"></a>
•         <a href="https://www.instagram.com/"
target="_blank"></a>
•         <a href="https://twitter.com/explore"
target="_blank"></a>
•         <div class="span">&#169; 2022 ROOM SEARCH PVT. LTD.</div>
•
•
•
•
•     </footer> </div>
• </div>
• <!-- modal footer -->

```

```

•   <div class="modal fade" id="exampleModal" tabindex="-1"
role="dialog" aria-labelledby="exampleModalLabel" aria-hidden="true">
•       <div class="modal-dialog" role="document">
•           <div class="modal-content">
•
•               <button type="button" class="close" data-
dismiss="modal" style="text-align:right">×</button>
•               <div class="modal-body">
•                   <h4 class="modal-title">Get In touch</h4>
•
•               </div>
•
•               <!-- Modal body -->
•               <div class="modal-body">
•                   <h6><p>thank you for reaching out!!!</p><br><p>please
enter your email and we will get back to you.</p></h6>
•                   <form action="">
•                       <label for="Email"><b>Email :</b></label>
•                       <input type="email" placeholder="Enter your email"
name="Email" required><br>
•                   </form>
•               </div>
•               <div class="modal-footer">
•                   <!-- <button type="button" class="btn btn-secondary"
data-dismiss="modal">Close</button> -->
•                   <button type="submit" style="background-color: rgb(71,
112, 201);width: 100px;">submit</button>
•
•               </div>
•           </div>
•       </div>
•   </div>
•
•   <!-- modal header -->
•   <div class="container mt-3">
•       <!-- The Modal -->
•       <div class="modal fade" id="myModal">
•           <div class="modal-dialog">
•               <div class="modal-content">
•
•                   <!-- Modal Header -->
•                   <div class="modal-header">
•                       <h4 class="modal-title">login please</h4>
•                       <button type="button" class="close" data-
dismiss="modal">×</button>
•                   </div>
•
•                   <!-- Modal body -->

```



```

<script
src="https://cdn.jsdelivr.net/npm/bootstrap@4.6.1/dist/js/bootstrap.bundle.min.js"></script>

<link rel="stylesheet"
href="https://cdn.jsdelivr.net/npm/bootstrap@4.6.1/dist/css/bootstrap.min.css">
<script
src="https://cdn.jsdelivr.net/npm/jquery@3.6.0/dist/jquery.slim.min.js"></script>
<script
src="https://cdn.jsdelivr.net/npm/popper.js@1.16.1/dist/umd/popper.min.js"></script>
<script
src="https://cdn.jsdelivr.net/npm/bootstrap@4.6.1/dist/js/bootstrap.bundle.min.js"></script>
<Script src="scripts/index.js"></Script>
</head>
<body>
<div>

<header>

<div> 

<button class="login" type="button" class="btn btn-light"
data-toggle="modal" data-target="#myModal" style="width:auto;
".style.display='block' >LOGIN</button> </div>

</header>

<div id="Content Div">

<div id="search-bar-div">
<input id="search-bar" type="text" placeholder="click
hear to search">
</div>

```



```

<a href=""></a>

    <div class="image--overly">
        <div class ="image--tittle">Chennai</div>
    </div>
</div>

    <div class="image" >
        <a href=""></a>
        <div class="image--overly">
            <div class ="image--tittle">Agra</div>
        </div>
    </div>

    <div class="image" >
        <a href=""></a>
        <div class="image--overly">
            <div class ="image--tittle">Jaipur</div>
        </div>
    </div>

    <div class="image" >
        <a href=""></a>
        <div class="image--overly">
            <div class ="image--tittle">Bengaluru</div>
        </div>
    </div>

</div>

<div class="viewmore">

    <button type="button" class="btn btn-secondary"> <a
href="#">Viewmore</a></button>
</div>
</div>

<br>
<footer>

<div class="contact">

```

```

•         <button type="button" class="btn btn-primary" data-
toggle="modal" data-target="#exampleModal">
•             contact us
•         </button>
•     </div>
•
•     <!-- Modal -->
•
•         <a href="https://www.facebook.com/" target="_blank"></a>
•         <a href="https://www.instagram.com/" target="_blank"></a>
•         <a href="https://twitter.com/explore" target="_blank"></a>
•         <div class="span">&#169; 2022 ROOM SEARCH PVT. LTD.</div>
•
•
•
•
•     </footer> </div>
•     </div>
•     <!-- modal footer -->
•     <div class="modal fade" id="exampleModal" tabindex="-1"
role="dialog" aria-labelledby="exampleModallabel" aria-hidden="true">
•         <div class="modal-dialog" role="document">
•             <div class="modal-content">
•
•                 <button type="button" class="close" data-
dismiss="modal" style="text-align:right">x</button>
•                 <div class="modal-body">
•                     <h4 class="modal-title">Get In touch</h4>
•
•                 </div>
•
•                 <!-- Modal body -->
•                 <div class="modal-body">
•                     <h6><p>thank you for reaching out!!!</p><br><p>please
enter your email and we will get back to you.</p></h6>
•                     <form action="">
•                         <label for="Email"><b>Email :</b></label>
•                         <input type="email" placeholder="Enter your email"
name="Email" required><br>
•                         </form>
•                     </div>
•                 <div class="modal-footer">

```

```

        <button type="submit" style="background-color: rgb(71,
112, 201);width: 100px;">submit</button>

        </div>
    </div>
</div>
</div>
<!-- modal header -->
<div class="container mt-3">
    <!-- The Modal -->
    <div class="modal fade" id="myModal">
        <div class="modal-dialog">
            <div class="modal-content">

                <!-- Modal Header -->
                <div class="modal-header">
                    <h4 class="modal-title">login please</h4>
                    <button type="button" class="close" data-
dismiss="modal">x</button>
                </div>

                <!-- Modal body -->
                <div class="modal-body">
                    <form action="./index.html" method="get">
                        <label for="name">Username: </label>
                        <input id="name" name="name" type="text"
placeholder="Enter Username" required>
                        <br>
                        <label for="pwd">Password: </label>
                        <input id="pwd" name="pwd" type="password"
placeholder="Enter Password" required>
                        <br>
                        <button onclick="login()" id="button"
type="submit" style="margin-left: 100px;background-color:
green;">Login</button>
                    </form>

                </div>

            </div>
        </div>
    </div>

</div>
</div>
</div>
</div>

```

- `</body>`
-
-
- `</html>`

- **Detail.html**

```

<!DOCTYPE html>
<html lang="en">
<head>
  <meta charset="UTF-8">
  <meta http-equiv="X-UA-Compatible" content="IE=edge">
  <meta name="viewport" content="width=device-width, initial-
scale=1.0">
  <link rel="stylesheet" href="./styles/common.css">
  <link rel="stylesheet" href="./styles/detail.css">
  <link rel="stylesheet"
href="https://cdn.jsdelivr.net/npm/bootstrap@4.6.1/dist/css/bootstrap.m
in.css">
  <script
src="https://cdn.jsdelivr.net/npm/jquery@3.6.0/dist/jquery.slim.min.js"
></script>
  <script
src="https://cdn.jsdelivr.net/npm/popper.js@1.16.1/dist/umd/popper.min.
js"></script>
  <script
src="https://cdn.jsdelivr.net/npm/bootstrap@4.6.1/dist/js/bootstrap.bun
dle.min.js"></script>
  <link rel="stylesheet"
href="https://cdnjs.cloudflare.com/ajax/libs/font-
awesome/4.7.0/css/font-awesome.min.css">
  <title>Detail</title>
</head>
<body>
  <header>
    <div> <a href="index.html"></a>
    <button class="login" type="button" class="btn btn-light"
data-toggle="modal" data-target="#myModal" style="width:auto;
".style.display='block' >LOGIN</button> </div>

```

```

</header>

<div id="content">
  <div id="box">
    <table>
      <tr>
      <th>

    <div class="slides">
      <span class="button"> <button class="w3-button w3-display-left"
onclick="plusDivs(-1)">&#10094;</button>

      <button class="w3-button w3-display-right"
onclick="plusDivs(+1)">&#10095;</button></span>

    </div>

    <br></th>
    <td>

    <div id="form">
      <form action="./payment.html" method="get">

        Adults : <input type="number" name="Adults"
id="Adults" min="1" required><br><br>

```



```

•         Name      :      <input required type="text" name="Name"
id="Name"><br><br>
•
•         From Date   :<input required type="date" name="Fromdate"
id="Fromdate"required><br><br>
•
•         To Date     :<input type="date" name="Todate" id="Todate"
required><br><br>
•
•         Total      :      <input readonly type="number"
name="Total" id="Total"><br><br>
•         <button type="submit" class="btn btn-outline-
success">Book Now</button>
•
•         </form>
•     </div>
• </td></tr>
• </table>
•
• </div>
•
•     <div id="description">
•         <h3>Raddisson Blu Hotel</h3>
•         <h5>RATING</h5>
•
•         <span class="fa fa-star checked"></span>
• <span class="fa fa-star checked"></span>
• <span class="fa fa-star checked"></span>
• <span class="fa fa-star checked"></span>
•         <h5>AMENITIES</h5>
•         <ul>
•             <li>Room service</li>
•             <li>Restaurant</li>
•             <li>Business center</li>
•             <li>Fitness center</li>
•             <li>Pool</li>
•         </ul>
•         <h5>DESCRIPTION</h5>
•         <p>Lorem ipsum dolor sit amet, consectetur adipiscing elit,
sed do eiusmod tempor incididunt ut labore et dolore magna aliqua. Ut
enim ad minim veniam, quis nostrud exercitation ullamco laboris nisi ut
aliquip ex ea commodo consequat.</p>
•     </div>
•     <br>
•     <br>
•     <br>

```

```

    <br>
    <br>

</div>

<footer>
    <br>

    <div class="contact">

        <button type="button" class="btn btn-primary" data-
toggle="modal" data-target="#exampleModal">
            contact us
        </button>
    </div>

    <!-- Modal -->

        <a href="https://www.facebook.com/" target="_blank"></a>
        <a href="https://www.instagram.com/"
target="_blank"></a>
        <a href="https://twitter.com/explore"
target="_blank"></a>
        <div class="span">&#169; 2022 ROOM SEARCH PVT. LTD.</div>

    </footer> </div>
</div>
<!-- modal footer -->
<div class="modal fade" id="exampleModal" tabindex="-1"
role="dialog" aria-labelledby="exampleModalLabel" aria-hidden="true">
    <div class="modal-dialog" role="document">
        <div class="modal-content">

            <button type="button" class="close" data-
dismiss="modal" style="text-align:right">x</button>
            <div class="modal-body">
                <h4 class="modal-title">Get In touch</h4>

            </div>

```

```

•         <!-- Modal body -->
•         <div class="modal-body">
•             <h6><p>thank you for reaching out!!!</p><br><p>please
enter your email and we will get back to you.</p></h6>
•             <form action="">
•                 <label for="Email"><b>Email :</b></label>
•                 <input type="email" placeholder="Enter your email"
name="Email" required><br>
•             </form>
•         </div>
•         <div class="modal-footer">
•             <!-- <button type="button" class="btn btn-secondary"
data-dismiss="modal">Close</button> -->
•             <button type="submit" style="background-color: rgb(71,
112, 201);width: 100px;">submit</button>
•
•         </div>
•     </div>
• </div>
• </div>
• </div>
• <!-- modal header -->
• <div class="container mt-3">
•     <!-- The Modal -->
•     <div class="modal fade" id="myModal">
•         <div class="modal-dialog">
•             <div class="modal-content">
•
•                 <!-- Modal Header -->
•                 <div class="modal-header">
•                     <h4 class="modal-title">login please</h4>
•                     <button type="button" class="close" data-
dismiss="modal">x</button>
•                 </div>
•
•                 <!-- Modal body -->
•                 <div class="modal-body">
•                     <form action="./index.html" method="get">
•                         <label for="name">Username: </label>
•                         <input id="name" name="name" type="text"
placeholder="Enter Username" required>
•                         <br>
•                         <label for="pwd">Password: </label>
•                         <input id="pwd" name="pwd" type="password"
placeholder="Enter Password" required>
•                         <br>
•                         <button type="button" class="btn btn-outline-
success">Submit</button>

```

```

•         <button type="submit" style="margin-left:
100px;background-color: green;">Login</button>
•         </form>
•
•         </div>
•
•
•
•         </div>
•     </div>
• </div>
• </div>
•
• </div>
• <script>
•     var slideIndex = 1;
•     showDivs(slideIndex);
•
•     function plusDivs(n) {
•         showDivs(slideIndex += n);
•     }
•
•     function showDivs(n) {
•         var i;
•         var x = document.getElementsByClassName("mySlides");
•         if (n > x.length) {slideIndex = 1}
•         if (n < 1) {slideIndex = x.length} ;
•         for (i = 0; i < x.length; i++) {
•             x[i].style.display = "none";
•         }
•         x[slideIndex-1].style.display = "block";
•     }
• </script>
•
• </body>
• </html>
•

```

• loader.html

```

• <!DOCTYPE html>
• <html lang="en">
• <head>
•     <meta charset="UTF-8">
•     <meta http-equiv="X-UA-Compatible" content="IE=edge">
•     <meta name="viewport" content="width=device-width, initial-
scale=1.0">
•     <!-- <link rel="stylesheet" href="./styles/common.css"> -->
•     <link rel="stylesheet" href="./styles/loader.css">
•     <title>Loader</title>
•

```

- `</head>`
- `<body>`
- `<div class="loader"></div>`
- `</body>`
- `</html>`

• login.html

- `<!DOCTYPE html>`
- `<html lang="en">`
- `<head>`
- `<meta charset="UTF-8">`
- `<meta http-equiv="X-UA-Compatible" content="IE=edge">`
- `<meta name="viewport" content="width=device-width, initial-scale=1.0">`
- `<link rel="stylesheet" href="./styles/common.css">`
- `<title>Login</title>`
- `</head>`
- `<body>`
- `<form action="./index.html" method="get">`
- `<label for="name">Username: </label>`
- `<input id="name" name="name" type="text" required`
- `placeholder="Enter Username">`
- `
`
- `<label for="pwd">Password: </label>`
- `<input id="pwd" name="pwd" type="password" required`
- `placeholder="Enter Password">`
- `
`
- `<button type="submit">Login</button>`
- `</form>`
-
- `</body>`
- `</html>`

• payment.html

- `<!DOCTYPE html>`
- `<html lang="en">`
- `<head>`
- `<meta charset="UTF-8">`
- `<meta http-equiv="X-UA-Compatible" content="IE=edge">`
- `<meta name="viewport" content="width=device-width, initial-scale=1.0">`
- `<link rel="stylesheet" href="./styles/common.css">`
- `<link rel="stylesheet" href="./styles/payment.css">`
- `<link rel="stylesheet"`
- `href="https://cdn.jsdelivr.net/npm/bootstrap@4.6.1/dist/css/bootstrap.min.css">`
- `<script`
- `src="https://cdn.jsdelivr.net/npm/jquery@3.6.0/dist/jquery.slim.min.js"`
- `></script>`

```

<script
src="https://cdn.jsdelivr.net/npm/popper.js@1.16.1/dist/umd/popper.min.
js"></script>
<script
src="https://cdn.jsdelivr.net/npm/bootstrap@4.6.1/dist/js/bootstrap.bun
dle.min.js"></script>
<title>Payment</title>
</head>
<body>
<header>

<div> 

<button class="login" type="button" class="btn btn-light"
data-toggle="modal" data-target="#myModal" style="width:auto;
".style.display='block' >LOGIN</button> </div>

</header>

<div id="content-div">

<div class="hotel-payment">

<div class="data"> <b><p><h3>Radisson Blu Hotel</h3>
<i><p> #38 of 1,289 hotels in New Delhi <br> </p>
<p> National Highway 8, New Delhi 110017 India
</p></p></i> </div>
</div>

<div id="customer-details">
<div class="A">

```

```

•         <p> <b>Name:</b> John Doe</p>
•         <p><b>Number of Adults:</b> 2</p>
•         <p><b>Check-in Date:</b> 06/06/2020</p>
•         <p><b>Check-out Date:</b> 08/06/2020</p>
•
•     </div>
• <div class="B">
•     <div class="bill-details">
•         <p><b><br>Tariff Breakdown:</b> Rs.1000 x 2 Adults x 5
Nights</p>
•         <p><b>Total Amount</b> Rs:10000</p>
•     </div>
•     <div class="C">
•         <button type="button" class="btn btn-success"><a
href="#">Pay Now</a> </button>
•
•
•
• </div>
•
• </div>
• <br>
•     <br>
•     <br>
•     <br>
•
•     <br>
•     <br>
• </div>
• </div>
•
• <footer>
•     <br>
•
•     <div class="contact">
•
•
•         <button type="button" class="btn btn-primary" data-
toggle="modal" data-target="#exampleModal">
•             contact us
•         </button>
•     </div>
•
• <!-- Modal -->

```

```
<a href="https://www.facebook.com/" target="_blank"></a>
<a href="https://www.instagram.com/"
target="_blank"></a>
<a href="https://twitter.com/explore"
target="_blank"></a>
<div class="span">&#169; 2022 ROOM SEARCH PVT. LTD.</div>

</footer> </div>
</div>
<!-- modal footer -->
<div class="modal fade" id="exampleModal" tabindex="-1"
role="dialog" aria-labelledby="exampleModalLabel" aria-hidden="true">
<div class="modal-dialog" role="document">
<div class="modal-content">

<button type="button" class="close" data-
dismiss="modal" style="text-align:right">x</button>
<div class="modal-body">
<h4 class="modal-title">Get In touch</h4>

</div>

<!-- Modal body -->
<div class="modal-body">
<h6><p>thank you for reaching out!!!</p><br><p>please
enter your email and we will get back to you.</p></h6>
<form action="">
<label for="Email"><b>Email :</b></label>
<input type="email" placeholder="Enter your email"
name="Email" required><br>
</form>
</div>
<div class="modal-footer">
<!-- <button type="button" class="btn btn-secondary"
data-dismiss="modal">Close</button> -->
<button type="submit" style="background-color: rgb(71,
112, 201);width: 100px;">submit</button>

</div>
</div>
</div>
```



```

•     </div>
•     </div>
•     <!-- modal header -->
•     <div class="container mt-3">
•         <!-- The Modal -->
•         <div class="modal fade" id="myModal">
•             <div class="modal-dialog">
•                 <div class="modal-content">
•
•                     <!-- Modal Header -->
•                     <div class="modal-header">
•                         <h4 class="modal-title">login please</h4>
•                         <button type="button" class="close" data-
dismiss="modal">×</button>
•                     </div>
•
•                     <!-- Modal body -->
•                     <div class="modal-body">
•                         <form action="./index.html" method="get">
•                             <label for="name">Username: </label>
•                             <input id="name" name="name" type="text"
placeholder="Enter Username" required>
•                             <br>
•                             <label for="pwd">Password: </label>
•                             <input id="pwd" name="pwd" type="password"
placeholder="Enter Password" required>
•                             <br>
•                             <button type="submit" style="margin-left:
100px;background-color: rgb(95, 121, 204);">Login</button>
•                         </form>
•
•                     </div>
•
•                 </div>
•             </div>
•         </div>
•
•     </div>
•
• </body>
• </html>
•

```

