

Cucumber Report

18 Dec 2023, 23:01:30

Start : Dec 18, 11:00:23.168 pm

End : Dec 18, 11:01:28.677 pm

Duration : 1 m 5.509 s

Features

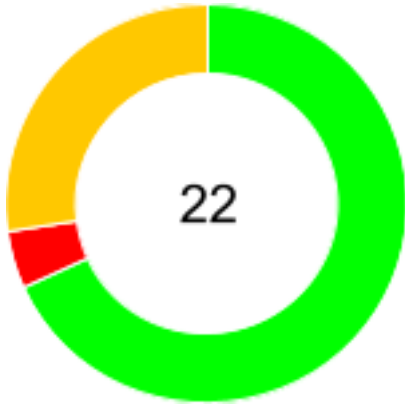
Scenarios

Steps

PASSED - 1
FAILED - 1
SKIPPED - 0

PASSED - 1
FAILED - 1
SKIPPED - 0

PASSED - 15
FAILED - 1
SKIPPED - 6



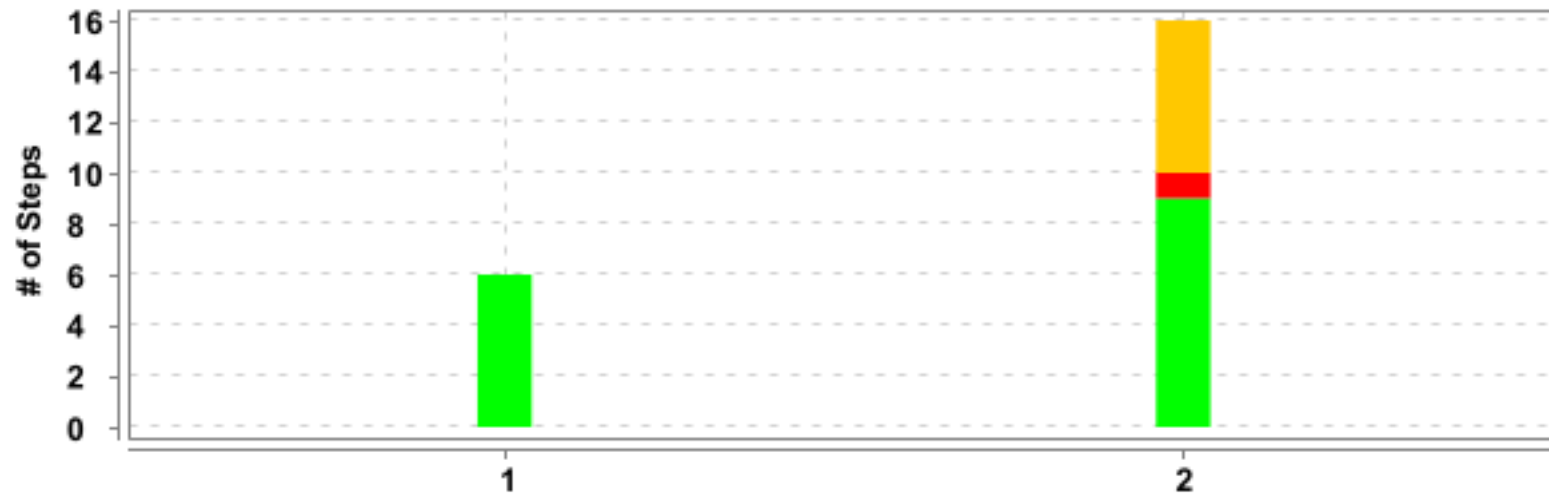
Feature		Scenario				Step			
Name	Duration	T	P	F	S	T	P	F	S
<u>Login Test</u>	12.558 s	1	1	0	0	6	6	0	0
<u>Users Test</u>	52.868 s	1	0	1	0	16	9	1	6

#	Feature Name	Scenario Name
1	<u>Users Test</u>	<u>Admin should add user successfully</u>

TAG	Scenario				Feature			
Name	T	P	F	S	T	P	F	S
@smoke	2	1	1	0	2	1	1	0
@regression	2	1	1	0	2	1	1	0
@sanity	2	1	1	0	2	1	1	0





#	Feature Name	T	P	F	S	Duration
1	Login Test	1	1	0	0	12.558 s
2	Users Test	1	0	1	0	52.868 s

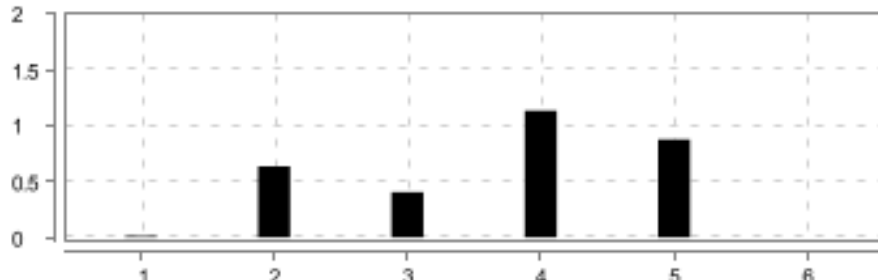



#	Feature Name	Scenario Name	T	P	F	S	Duration
1	Login Test	Verify user should login successfully	6	6	0	0	12.543 s
2	Users Test	Admin should add user successfully	16	9	1	6	52.868 s

Login Test


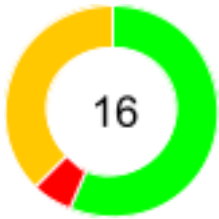
PASSED	DURATION - 12.558 s	Scenarios		Steps	
/ 11:00:23.168 pm // 11:00:35.726 pm /		Total - 1		Total - 6	
		Pass - 1		Pass - 6	
		Fail - 0		Fail - 0	
		Skip - 0		Skip - 0	

Verify user should login successfully

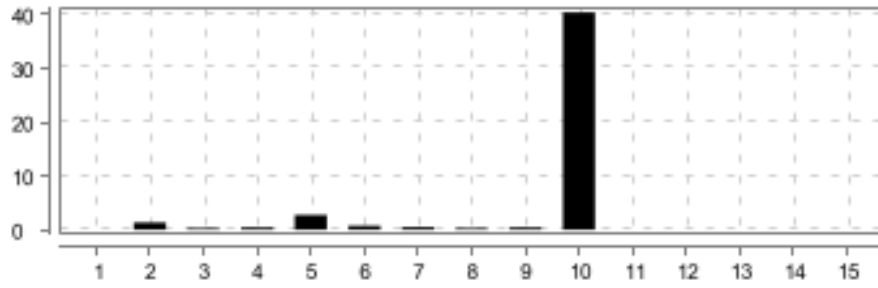
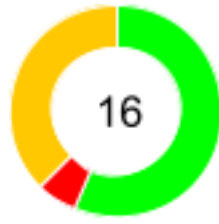
<div>PASSED</div> <div>DURATION - 12.543 s</div>		<div></div>	<div>Steps</div> <div>Total - 6</div> <div>Pass - 6</div> <div>Fail - 0</div> <div>Skip - 0</div>	<div></div>
/ 11:00:23.183 pm // 11:00:35.726 pm /				
Login Test				
@smoke @regression @sanity				

#	Step / Hook Details	Status	Duration
1	Given I am on homepage	PASSED	0.011 s
2	When I enter username "Admin"	PASSED	0.635 s
3	And I enter password "admin123"	PASSED	0.405 s
4	And I click on login button	PASSED	1.135 s
5	Then I should be able to verify message "Dashboard"	PASSED	0.877 s
6	And I should login successfully	PASSED	0.001 s

Users Test

FAILED	DURATION - 52.868 s	Scenarios		Steps	
/ 11:00:35.809 pm // 11:01:28.677 pm /		Total - 1		Total - 16	
		Pass - 0		Pass - 9	
		Fail - 1		Fail - 1	
		Skip - 0		Skip - 6	

Admin should add user successfully

<div>FAILED</div> <div>DURATION - 52.868 s</div>			<div>Steps</div> <div>Total - 16</div> <div>Pass - 9</div> <div>Fail - 1</div> <div>Skip - 6</div>	
/ 11:00:35.809 pm // 11:01:28.677 pm /				
Users Test				
@smoke @regression @sanity				

#	Step / Hook Details	Status	Duration
1	Given I am on homepage	PASSED	0.001 s
2	When I enter username "Admin"	PASSED	1.328 s
3	And I enter password "admin123"	PASSED	0.336 s
4	Then I click on login button	PASSED	0.455 s
5	When I click on admin tab	PASSED	2.738 s
6	And I should be able to verify "System Users" text	PASSED	0.764 s
7	When I click on add button	PASSED	0.492 s
8	And I can verify "Add User" text	PASSED	0.304 s
9	And I select user role "Admin"	PASSED	0.431 s
10	And I enter employee name "Orange Test"	FAILED	40.370 s
	org.openqa.selenium.NoSuchElementException: no such element: Unable to locate element: {"method":"xpath","selector":"//span[contains(text(),'Lisa')]"} (Session info: chrome=120.0.6099.110) For documentation on this error, please visit: https://www.selenium.dev/documentation/webdriver/troubleshooting/errors#no-such-element-exception Build info: version: '4.16.1', revision: '9b4c83354e' System info: os.name: 'Windows 11', os.arch: 'amd64', os.version: '10.0', java.version: '17.0.8' Driver info: org.openqa.selenium.chrome.ChromeDriver Command: [a28855aa5d699e9faca5e50441c68041, findElement {using=xpath, value=//span[contains(text(),'Lisa')]}] Capabilities {acceptInsecureCerts: false, browserName: chrome, browserVersion: 120.0.6099.110, chrome: {chromedriverVersion: 120.0.6099.109 (3419140ab66..., userDataDir: C:\WINDOWS\SystemTemp\scope...}, fedcm:accounts: true, goog:chromeOptions: {debuggerAddress: localhost:58716}, networkConnectionEnabled: false, pageLoadStrategy: normal, platformName: windows, proxy: Proxy(), se:cdp: ws://localhost:58716/devtoo..., se:cdpVersion: 120.0.6099.110, setWindowRect: true, strictFileInteractability: false, timeouts: {implicit: 0, pageLoad: 300000, script: 30000}, unhandledPromptBehavior: dismiss and notify, webauthn:extension:credBlob: true, webauthn:extension:largeBlob: true, webauthn:extension:minPinLength: true, webauthn:extension:prf: true, webauthn:virtualAuthenticators: true} Session ID: a28855aa5d699e9faca5e50441c68041 at java.base/jdk.internal.reflect.NativeConstructorAccessorImpl.newInstance0(Native Method) at java.base/jdk.internal.reflect.NativeConstructorAccessorImpl.newInstance(NativeConstructorAccessorImpl.java:77) at java.base/jdk.internal.reflect.DelegatingConstructorAccessorImpl.newInstance(DelegatingConstructorAccessorImpl.java:45) at java.base/java.lang.reflect.Constructor.newInstanceWithCaller(Constructor.java:499) at java.base/java.lang.reflect.Constructor.newInstance(Constructor.java:480)		

#	Step / Hook Details	Status	Duration
	<pre> at org.openqa.selenium.remote.codec.w3c.W3CHttpResponseCodec.createException(W3CHttpResponseCodec.java:200) at org.openqa.selenium.remote.codec.w3c.W3CHttpResponseCodec.decode(W3CHttpResponseCodec.java:133) at org.openqa.selenium.remote.codec.w3c.W3CHttpResponseCodec.decode(W3CHttpResponseCodec.java:52) at org.openqa.selenium.remote.HttpCommandExecutor.execute(HttpCommandExecutor.java:191) at org.openqa.selenium.remote.service.DriverCommandExecutor.invokeExecute(DriverCommandExecutor.java:200) at org.openqa.selenium.remote.service.DriverCommandExecutor.execute(DriverCommandExecutor.java:175) at org.openqa.selenium.remote.RemoteWebDriver.execute(RemoteWebDriver.java:523) at org.openqa.selenium.remote.ElementLocation\$ElementFinder\$2.findElement(ElementLocation.java:165) at org.openqa.selenium.remote.ElementLocation.findElement(ElementLocation.java:59) at org.openqa.selenium.remote.RemoteWebDriver.findElement(RemoteWebDriver.java:360) at org.openqa.selenium.remote.RemoteWebDriver.findElement(RemoteWebDriver.java:354) at com.orangehrmlive.demo.utility.Utility.mouseHoverToElementAndClick(Utility.java:237) at com.orangehrmlive.demo.pages.AddUserPage.enterEmployeeName(AddUserPage.java:64) at com.orangehrmlive.demo.steps.UserSteps.iEnterEmployeeName(UserSteps.java:40) at ?.I enter employee name "Orange Test"(file:///C:/Users/Wilton/IdeaProjects/avinash-week15-orangehrmlive-sw-6/src/test/resources/features/usertest.feature:17) * Not displayable characters are replaced by '?'. </pre>		
11	When I enter username "Orange.Test" into username field	SKIPPED	0.000 s
12	And I select status "Disable"	SKIPPED	0.000 s
13	And I enter password "Orange123456!"into password field	SKIPPED	0.000 s
14	And I enter confirm password "Orange123456!"	SKIPPED	0.000 s
15	And I click on save button	SKIPPED	0.000 s
16	Then I am able to verify message "Successfully saved"	SKIPPED	0.000 s
	AFTER - com.orangehrmlive.demo.steps.Hooks.tearDown(io.cucumber.java.Scenario)	PASSED	0.380 s
	Admin should add user successfully		
	