

# Cucumber Report

19 Dec 2023, 21:15:59

Start : Dec 19, 9:15:44.642 pm

End : Dec 19, 9:15:57.110 pm

Duration : 12.468 s

Features

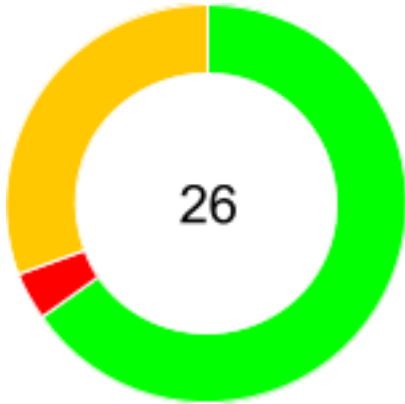
Scenarios

Steps

PASSED - 0  
FAILED - 1  
SKIPPED - 0

PASSED - 0  
FAILED - 1  
SKIPPED - 0

PASSED - 17  
FAILED - 1  
SKIPPED - 8



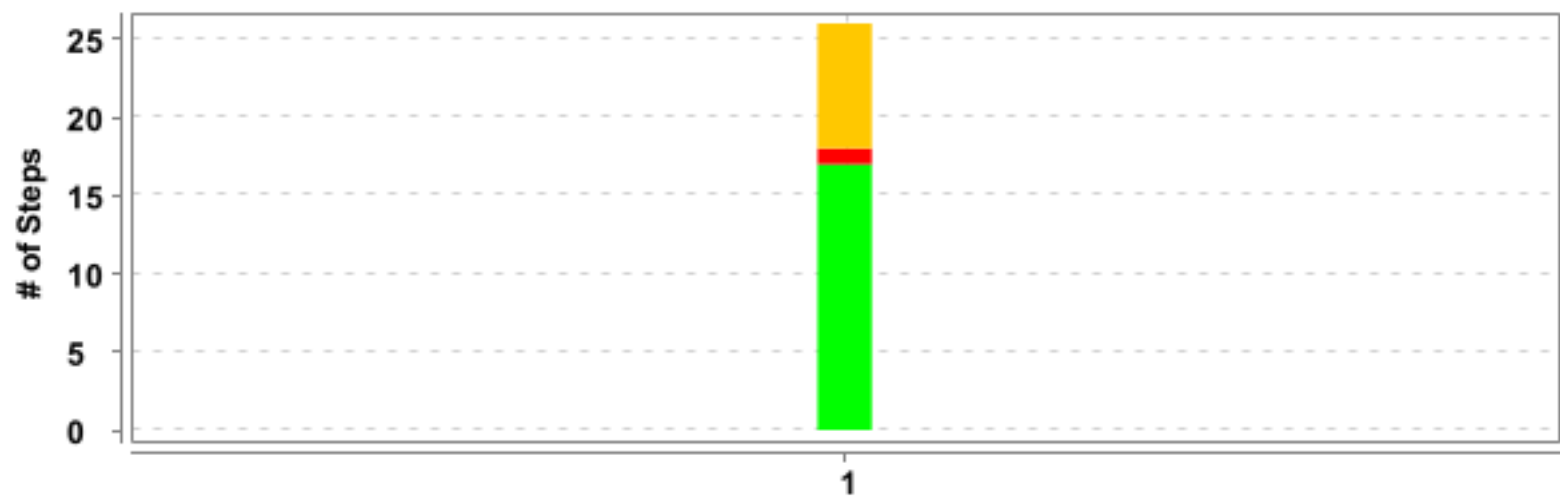
Feature		Scenario				Step			
Name	Duration	T	P	F	S	T	P	F	S
<u>Laptops and Notebook Test</u>	12.468 s	1	0	1	0	26	17	1	8

#	Feature Name	Scenario Name
1	<u>Laptops and Notebook Test</u>	<u>User should place order successfully</u>

TAG	Scenario				Feature			
Name	T	P	F	S	T	P	F	S
@regression	1	0	1	0	1	0	1	0


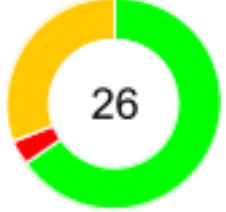


#	Feature Name	T	P	F	S	Duration
1	<u>Laptops and Notebook Test</u>	1	0	1	0	12.468 s

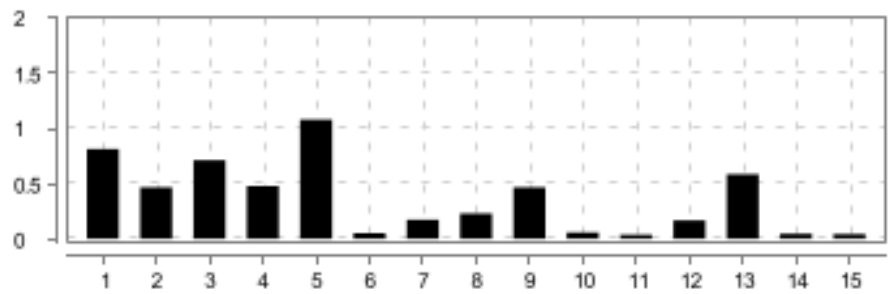
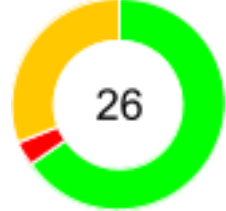


#	Feature Name	Scenario Name	T	P	F	S	Duration
1	<u>Laptops and Notebook Test</u>	<u>User should place order successfully</u>	26	17	1	8	12.463 s

## Laptops and Notebook Test

<b>FAILED</b>	DURATION - 12.468 s	Scenarios Total - 1 Pass - 0 Fail - 1 Skip - 0		Steps Total - 26 Pass - 17 Fail - 1 Skip - 8	
/ 9:15:44.642 pm // 9:15:57.110 pm /					

## User should place order successfully

<div>FAILED</div> <div>DURATION - 12.463 s</div>		<div></div>	<div>Steps</div> <div>Total - 26</div> <div>Pass - 17</div> <div>Fail - 1</div> <div>Skip - 8</div>	<div></div>
<div>/ 9:15:44.647 pm // 9:15:57.110 pm /</div>				
<div>Laptops and Notebook Test</div>				
<div>@regression</div>				

#	Step / Hook Details	Status	Duration
1	When I mouse hover and click on laptop and notebook tab	PASSED	0.814 s
2	And I click on show all laptop and notebook	PASSED	0.466 s
3	And I select currency "£Pound Sterling"	PASSED	0.713 s
4	And I select product sort by "Price (High > Low)"	PASSED	0.478 s
5	And I select product "Macbook" from laptop and notebook page	PASSED	1.080 s
6	Then I should navigate to "MacBook" product	PASSED	0.051 s
7	And I click on add to cart button	PASSED	0.171 s
8	Then I should see product macbook added successfully message	PASSED	0.230 s
9	And I click on shopping cart button	PASSED	0.465 s
10	Then I should see shopping cart text	PASSED	0.056 s
11	And I should see "MacBook" product	PASSED	0.035 s
12	And I change quantity "2" for product	PASSED	0.165 s
13	And I click on update quantity	PASSED	0.586 s
14	Then I should see cart modified message	PASSED	0.046 s
15	And I should see total price for macbook products	PASSED	0.042 s

#	Step / Hook Details	Status	Duration
16	And I click on checkout button	PASSED	0.406 s
17	Then I should navigate to checkout page	PASSED	0.056 s
18	And I should see new customer text  <pre>java.lang.AssertionError: expected [New Customer] but found []     at org.testng.Assert.fail(Assert.java:111)     at org.testng.Assert.failNotEquals(Assert.java:1578)     at org.testng.Assert.assertEqualsImpl(Assert.java:150)     at org.testng.Assert.assertEquals(Assert.java:132)     at org.testng.Assert.assertEquals(Assert.java:656)     at org.testng.Assert.assertEquals(Assert.java:666)     at com.tutorialsninja.demo.steps.LaptopsAndNoteBooksSteps.iShouldSeeNewCustomerText(LaptopsAndNoteBooksSteps.java:91)     at ? I should see new customer text(file:///C:/Users/Wilton/IdeaProjects/avinash-week15-tutorialsninjasw6/src/test/resources/features/laptopsandnotebookstest.feature:32)     * Not displayable characters are replaced by '?'. </pre>	FAILED	0.214 s
19	And I click on guest checkout button	SKIPPED	0.000 s
20	And I click on continue button of guest checkout page	SKIPPED	0.000 s
21	And I filled all mandatory field of checkout page	SKIPPED	0.000 s
22	And I click on continue after fill all detail on checkout page	SKIPPED	0.000 s
23	And I add comments to text area about product order	SKIPPED	0.001 s
24	And I click checkbox of terms and condition	SKIPPED	0.000 s
25	And I click on continue of checkout	SKIPPED	0.000 s
26	Then I should see warning message regarding Payment method	SKIPPED	0.000 s
	AFTER - com.tutorialsninja.demo.steps.Hooks.tearDown(io.cucumber.java.Scenario)	PASSED	0.485 s
	User should place order successfully		
	