

PROFIT ANALYSIS



Sales
2.3M



Profit
286.4K

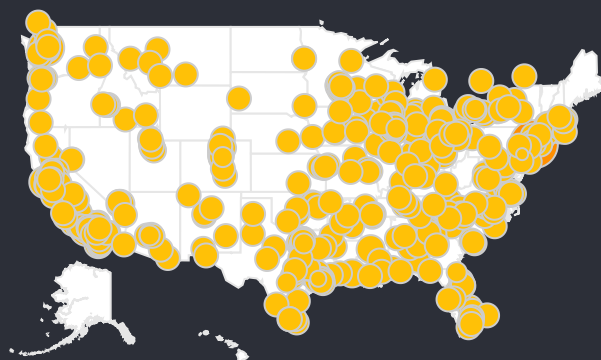


Quantity
37.9K



State
49

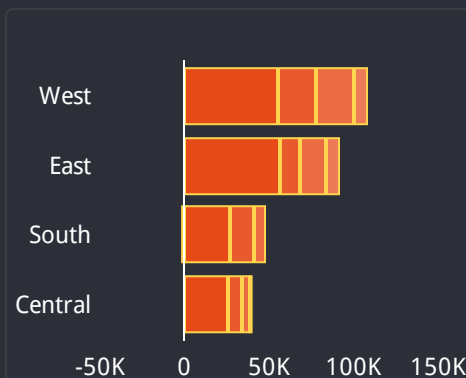
US MAP



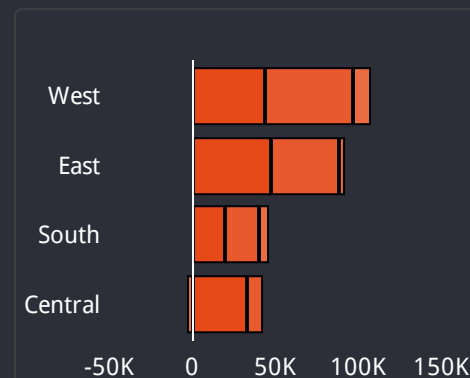
City	State	Region	Profit ▾
New York City	New Y...	East	62K
Los Angeles	Califo...	West	30.4K
Seattle	Washi...	West	29.2K
San Francisco	Califo...	West	17.5K

1 - 100 / 604 < >

Region | Ship mode



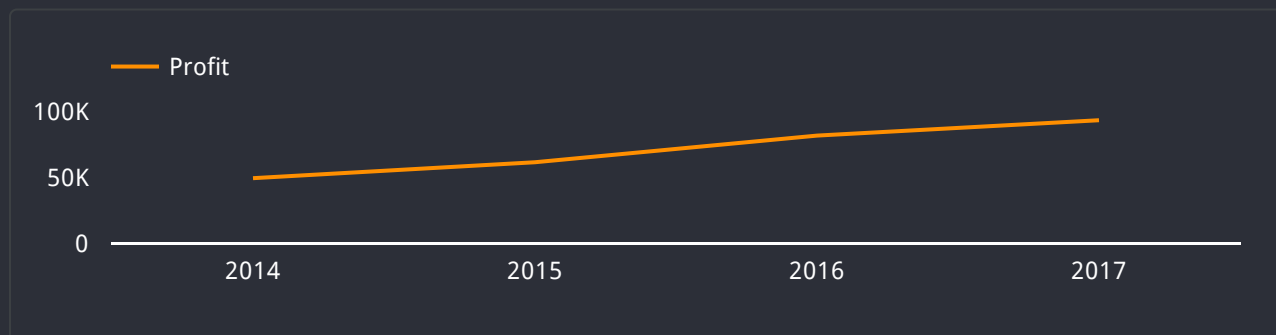
Region | Category



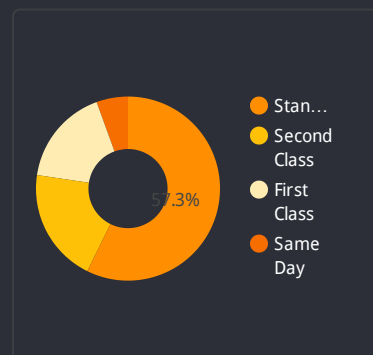
Region	Category	Ship Mode	Profit ▾
West	Office Supplies	Standard Cla...	30.5K
East	Technology	Standard Cla...	30K
East	Office Supplies	Standard Cla...	25.7K
Central	Technology	Standard Cla...	24.3K

1 - 48 / 48 < >

Profit by Year



Ship mode



Category

