

# Laporan Soal Praktik Sertifikasi Kompetensi

**Nama** : Aqil Jawadal Furqon

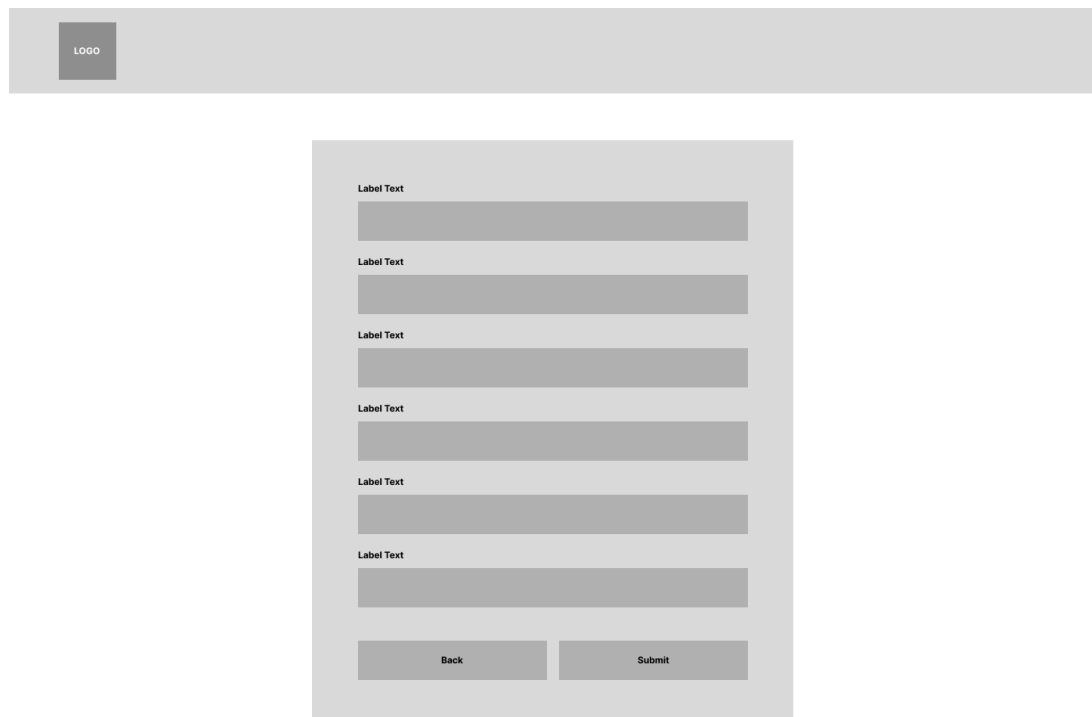
**NIM** : 20104016

**Kelas** : S1SE04A

Link Github Project : <https://github.com/awaqo/serkom>

## 1. Mockup tampilan website

### a) Tampilan Form Daftar



The mockup shows a registration form layout. At the top, there is a header bar with a 'LOGO' placeholder on the left. Below the header, the form consists of several input fields, each preceded by a 'Label Text' placeholder. At the bottom of the form, there are two buttons: 'Back' and 'Submit'.

LOGO

Label Text

Label Text

Label Text

Label Text

Label Text

Label Text

Back Submit

b) Tampilan Hasil Daftar

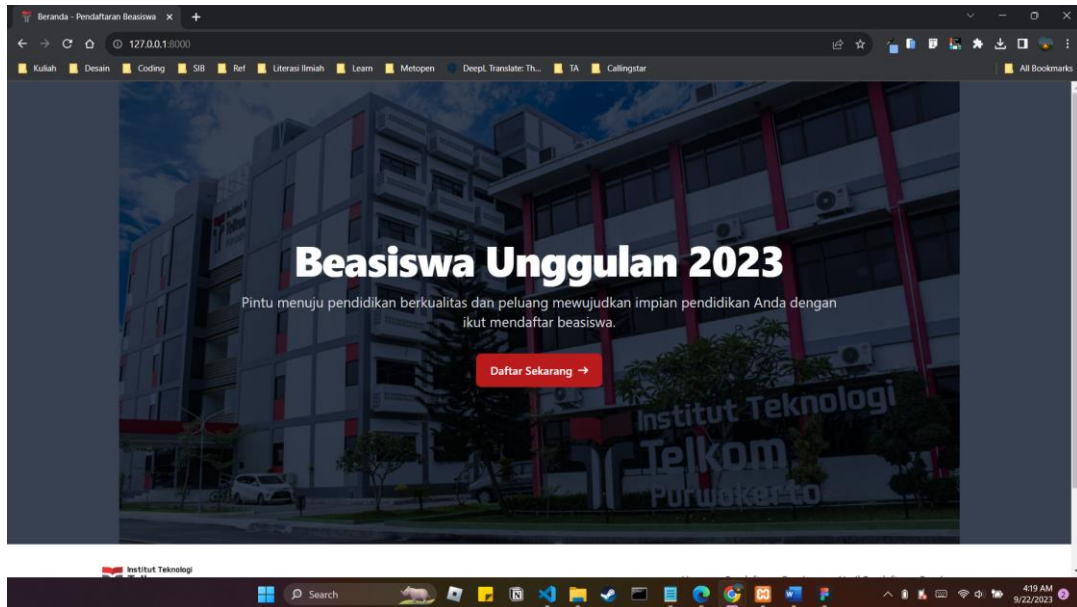


## 2. Usecase Diagram



### 3. Screenshot tampilan hasil program

#### a) Tampilan Beranda



#### b) Tampilan Form Pendaftaran Beasiswa (jika $IPK < 3$ )

The screenshot shows the registration form titled "Formulir Pendaftaran Beasiswa" for the Beasiswa Unggulan 2023 program. The form is displayed in a web browser window with the URL "127.0.0.1:8000/daftar". The form fields include:

- Masukkan Nama:
- Masukkan Email:
- Nomor HP:
- Semester saat ini:
- IPK Terakhir:
- Pilihan Beasiswa:

The browser's address bar shows the URL "127.0.0.1:8000/daftar". The Windows taskbar at the bottom indicates the time is 4:20 AM on 9/22/2023.

The screenshot shows a web browser window with the URL `127.0.0.1:8000/daftar`. The page title is "Formulir Pendaftaran Beasiswa". The form contains the following fields and elements:

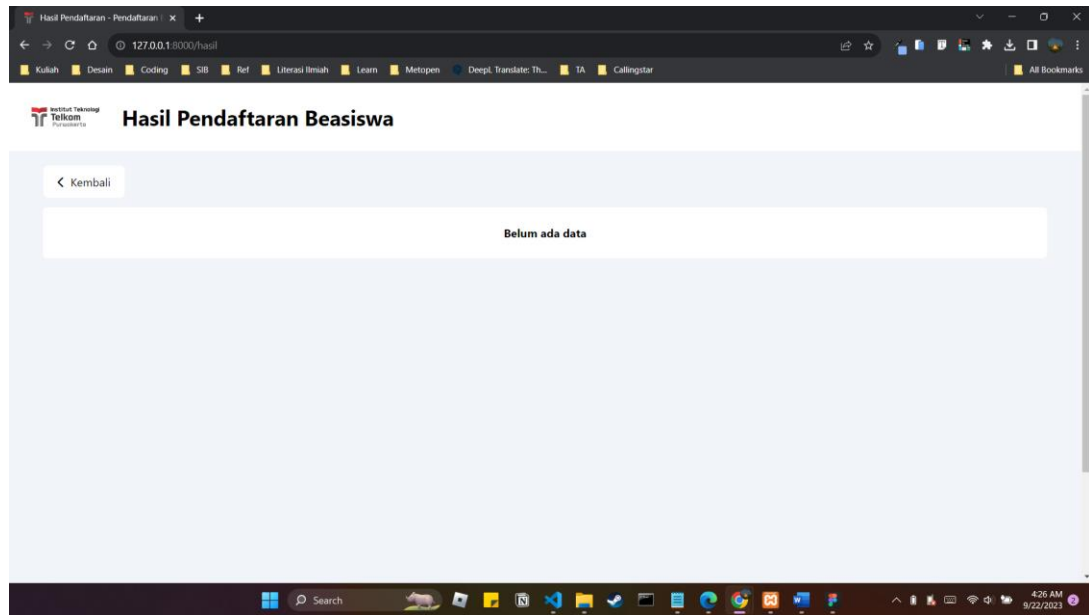
- Masukkan Nama**: Text input field.
- Masukkan Email**: Text input field.
- Nomor HP**: Text input field.
- Semester saat ini**: Dropdown menu with "Pilih semester" selected.
- IPK Terakhir**: Text input field with the value "2.1" entered.
- Pilih Beasiswa**: Dropdown menu with a red error message below it: "Tidak tersedia karena IPK < 3".
- Upload Berkas Syarat**: File upload area with a "Choose File" button and "No file chosen" text.
- Buttons**: "Kembali" (Back) and "Daftar" (Register) buttons at the bottom.

c) Tampilan Form Pendaftaran Beasiswa (jika  $IPK > 3$ )

The screenshot shows the same web browser window with the URL `127.0.0.1:8000/daftar`. The page title is "Formulir Pendaftaran Beasiswa". The form contains the following fields and elements:

- Masukkan Nama**: Text input field.
- Masukkan Email**: Text input field.
- Nomor HP**: Text input field.
- Semester saat ini**: Dropdown menu with "Pilih semester" selected.
- IPK Terakhir**: Text input field with the value "3.3" entered.
- Pilih Beasiswa**: Dropdown menu with "Pilih beasiswa" selected.
- Upload Berkas Syarat**: File upload area with a "Choose File" button and "No file chosen" text.
- Buttons**: "Kembali" (Back) and "Daftar" (Register) buttons at the bottom.

d) Tampilan Hasil (jika tidak ada data)



e) Tampilan Hasil (jika sudah ada data)

