

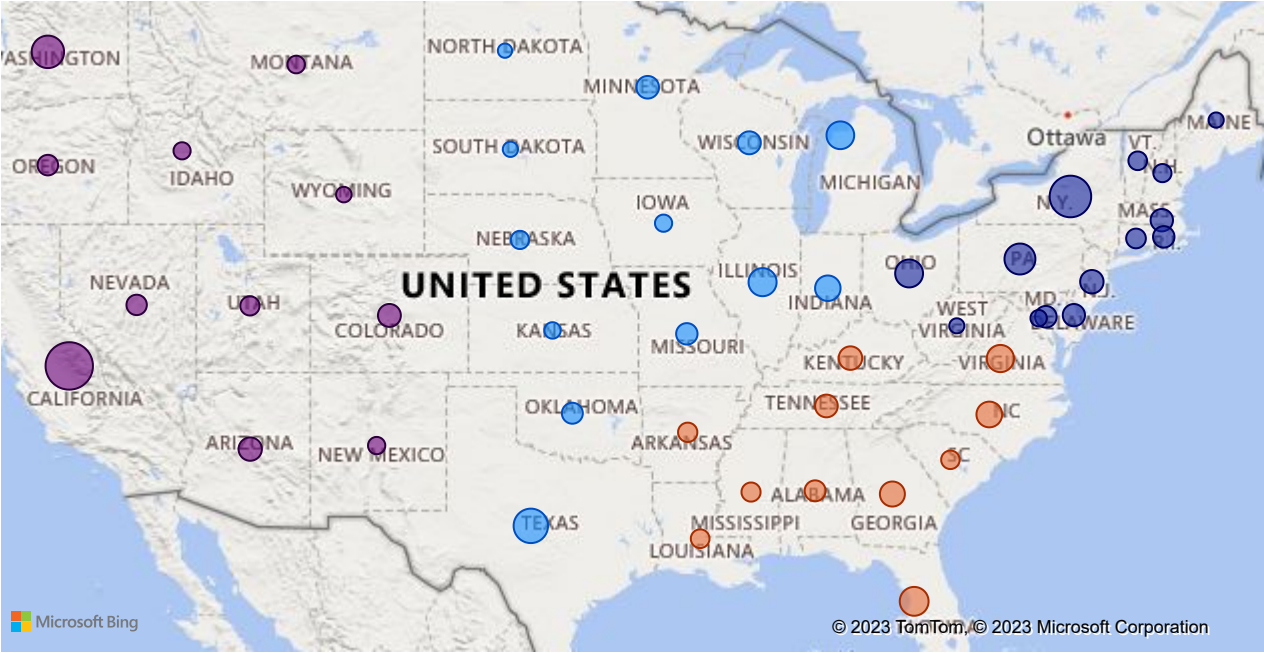
Sum of Sales by City and Category

Category Furniture Office Supplies Technology

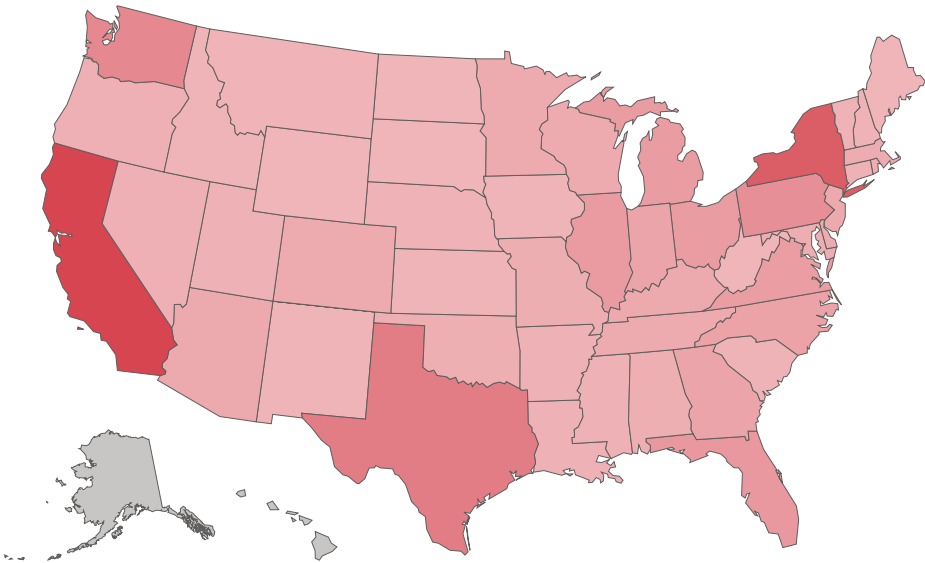


Sum of Sales by State and Region

Region Central East South West



Sum of Sales by State



SUM OF PROFIT

286.40K

Sum of Profit

SUM OF MAX

325K

Max

SUM OF MIN

45K

Min

SUM OF TARGET

725K

Target

Table of Year Profit and Sales

2014	49543.97	₹ 484,247.50
2015	61618.60	₹ 470,532.51
2016	81795.17	₹ 609,205.60
2017	93439.27	₹ 733,215.26

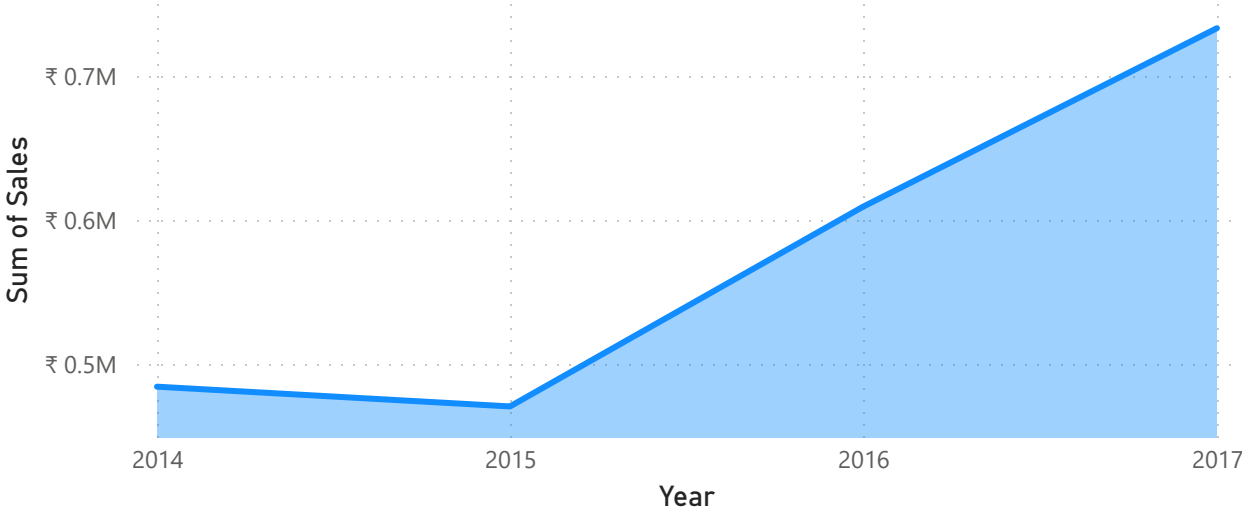
₹ 2.30M

Sum of Sales

Sum of Sales by Year

₹ 733.22K

Sum of Sales by Year



Year, Quarter, Month, Day

✓

2014

✓

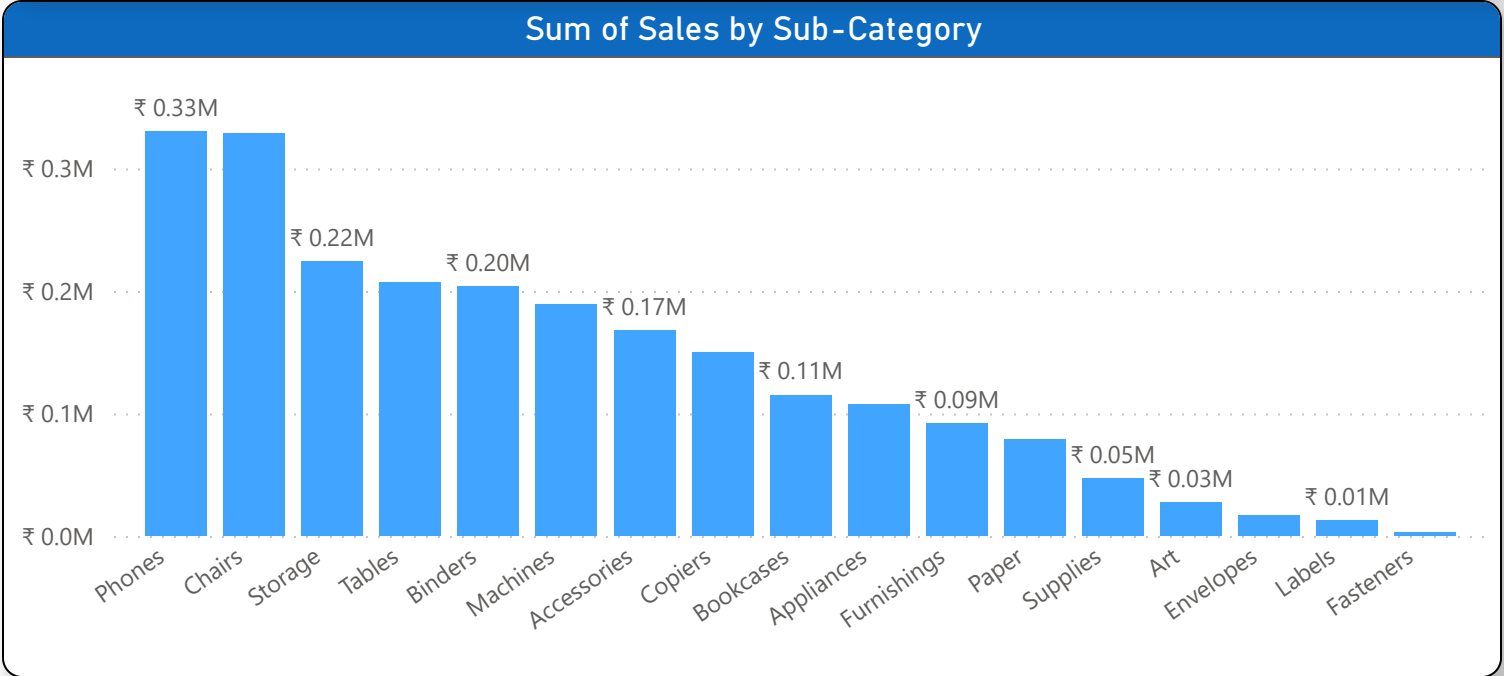
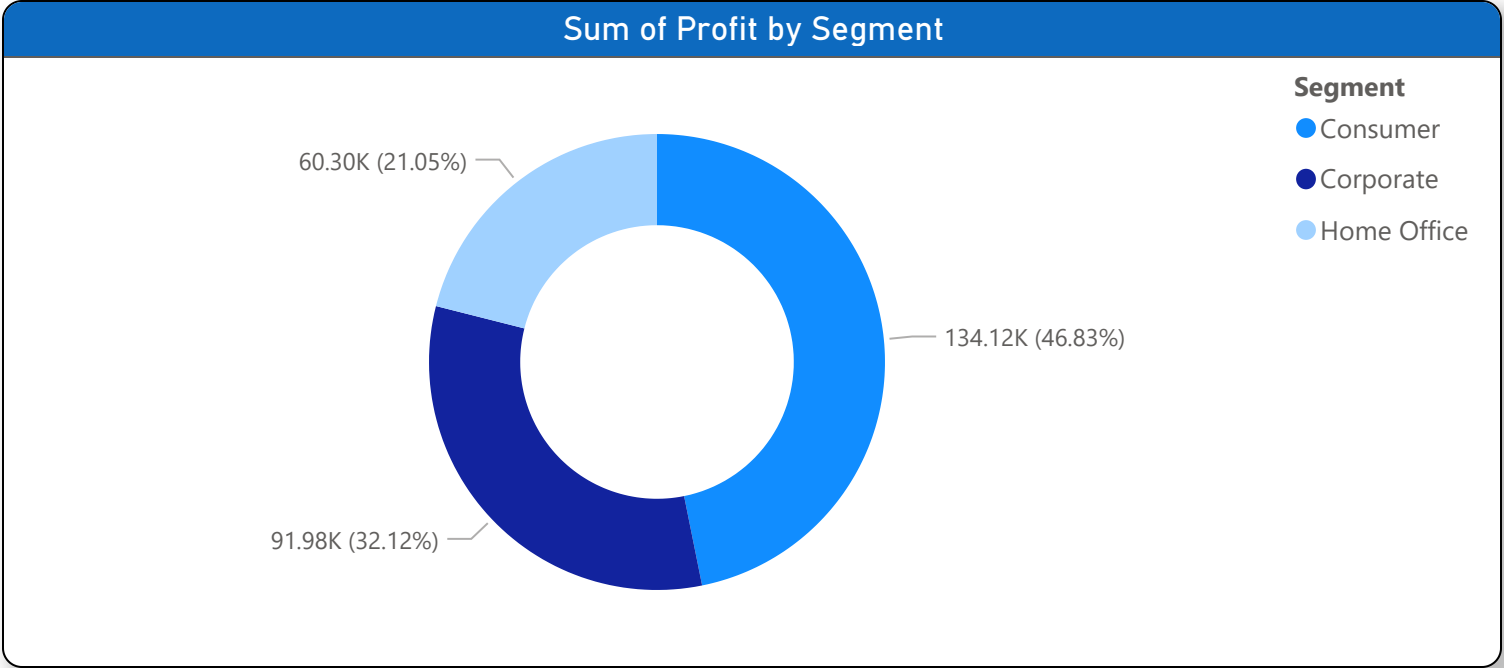
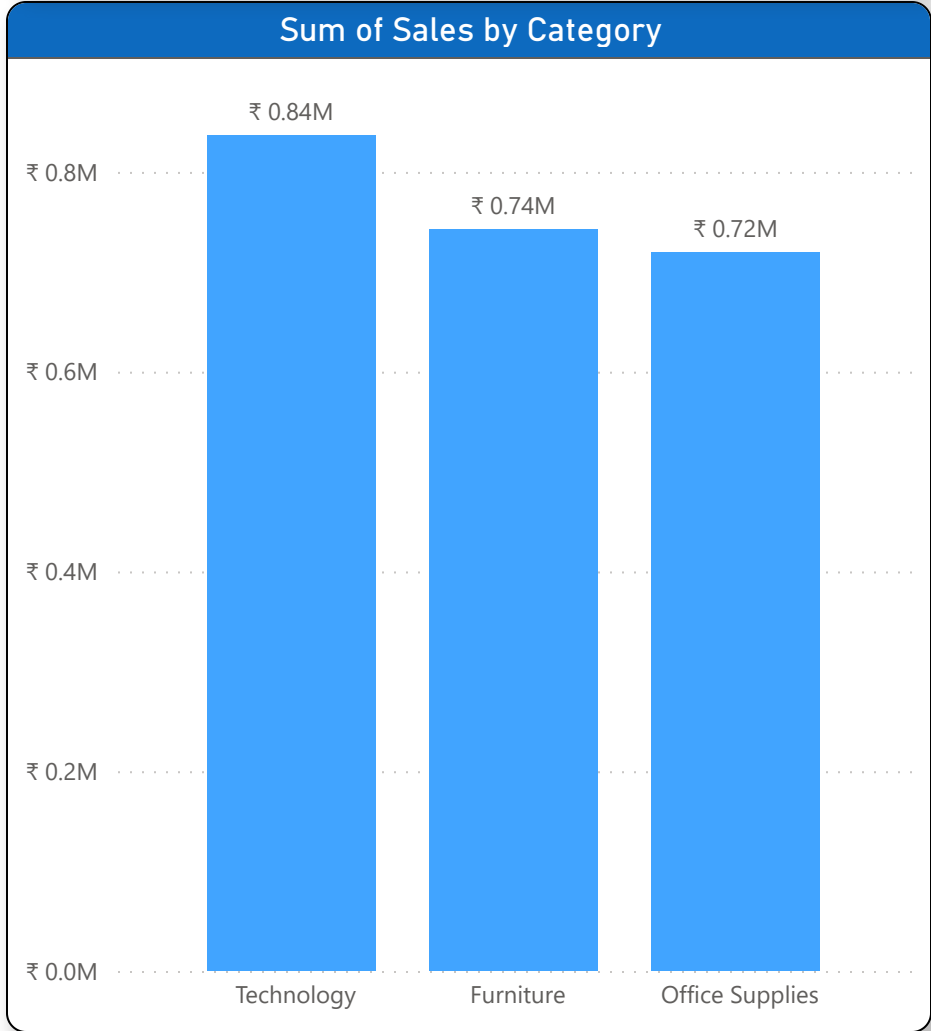
2015

✓

2016

✓

2017

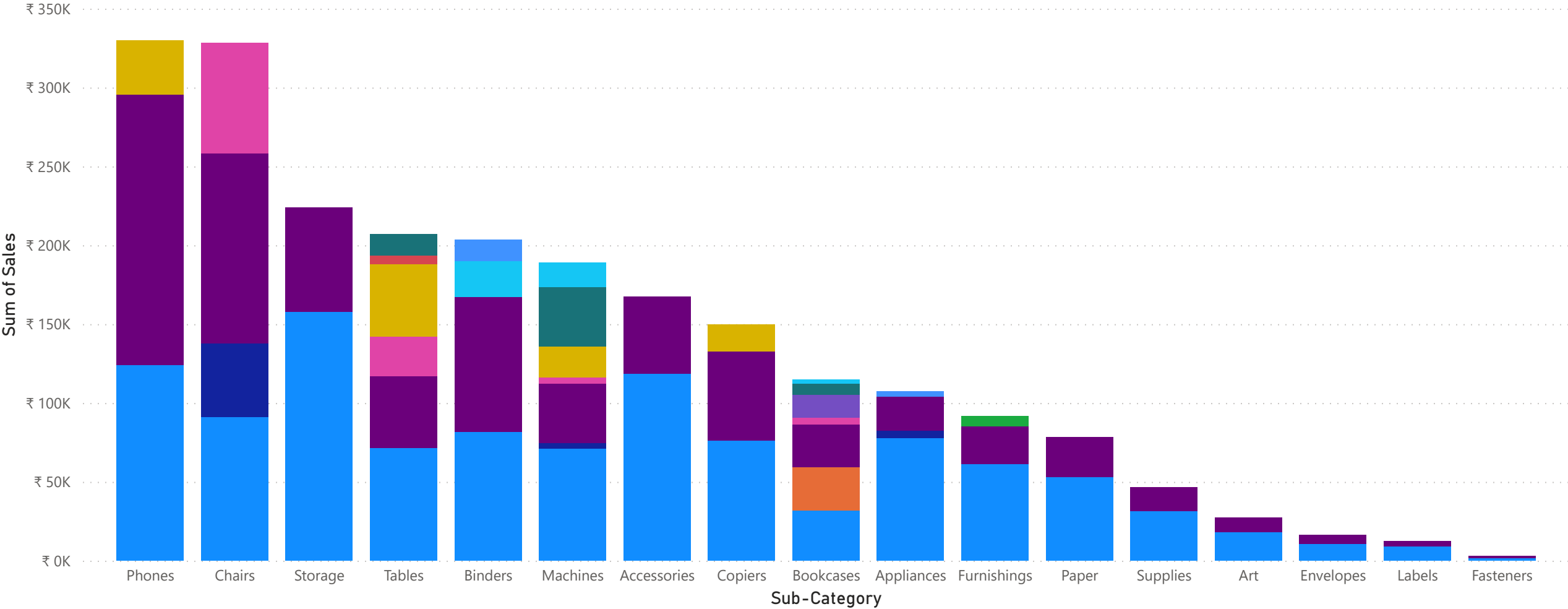


Country	Region	State	City	Sum of Sales
United States	Central	Illinois	Arlington Heights	₹ 14.11
United States	Central	Illinois	Aurora	₹ 7,572.97
United States	Central	Illinois	Bloomington	₹ 963.94
United States	Central	Illinois	Bolingbrook	₹ 218.31
United States	Central	Illinois	Buffalo Grove	₹ 831.40
United States	Central	Illinois	Carol Stream	₹ 1,305.81
United States	Central	Illinois	Champaign	₹ 151.96
United States	Central	Illinois	Chicago	₹ 48,539.54
United States	Central	Illinois	Danville	₹ 43.37
United States	Central	Illinois	Decatur	₹ 3,169.47
United States	Central	Illinois	Des Plaines	₹ 1,493.21
United States	Central	Illinois	Elmhurst	₹ 891.63
United States	Central	Illinois	Evanston	₹ 1,753.80
United States	Central	Illinois	Frankfort	₹ 97.63
United States	Central	Illinois	Freeport	₹ 215.82
United States	Central	Illinois	Glenview	₹ 158.38
United States	Central	Illinois	Highland Park	₹ 2,035.10
United States	Central	Illinois	Naperville	₹ 1,288.30
United States	Central	Illinois	Normal	₹ 366.74
United States	Central	Illinois	Oak Park	₹ 10.19
United States	Central	Illinois	Orland Park	₹ 339.96
United States	Central	Illinois	Oswego	₹ 321.98
United States	Central	Illinois	Palatine	₹ 116.31
United States	Central	Illinois	Park Ridge	₹ 685.00
United States	Central	Illinois	Peoria	₹ 501.48
United States	Central	Illinois	Quincy	₹ 330.28
United States	Central	Illinois	Rockford	₹ 3,166.23
Total				₹ 2,297,200.86

Country	Sum of Sales
United States	₹ 2,297,200.86
Total	₹ 2,297,200.86

Sum of Sales by Sub-Category and Discount

Discount 0 0.1 0.15 0.2 0.3 0.32 0.4 0.45 0.5 0.6 0.7 0.8



Year	Quarter	Month	Day	Order ID	Customer Name	Sum of Sales	Sum of Profit	Sum of Quantity
2014	Qtr 1	January	3	CA-2014-103800	Darren Powers	₹ 16.45	5.55	2
2014	Qtr 1	January	4	CA-2014-112326	Phillina Ober	₹ 288.06	-65.99	8
2014	Qtr 1	January	5	CA-2014-141817	Mick Brown	₹ 19.54	4.88	3
2014	Qtr 1	January	6	CA-2014-106054	Jack O'Briant	₹ 12.78	5.24	3
2014	Qtr 1	January	6	CA-2014-130813	Lycoris Saunders	₹ 19.44	9.33	3
2014	Qtr 1	January	6	CA-2014-167199	Maria Etezadi	₹ 4,374.88	1343.48	24
2014	Qtr 1	January	7	CA-2014-105417	Vivek Sundaresam	₹ 87.16	-71.96	10
2014	Qtr 1	January	9	CA-2014-135405	Melanie Seite	₹ 40.54	10.92	5
2014	Qtr 1	January	10	CA-2014-149020	Anthony Jacobs	₹ 54.83	22.65	2
2014	Qtr 1	January	11	CA-2014-130092	Seth Vernon	₹ 9.94	3.08	2
2014	Qtr 1	January	13	CA-2014-109232	Natalie DeCherney	₹ 545.94	87.35	6
2014	Qtr 1	January	13	CA-2014-118192	Michael Moore	₹ 40.85	10.57	9
2014	Qtr 1	January	13	CA-2014-157147	Brian Dahlen	₹ 1,679.75	249.15	13
2014	Qtr 1	January	13	CA-2014-162775	Chris Selesnick	₹ 1,287.26	326.57	20
2014	Qtr 1	January	14	CA-2014-149524	Brendan Sweed	₹ 61.96	-53.29	4
2014	Qtr 1	January	15	CA-2014-103366	Erica Hackney	₹ 149.95	65.98	5
2014	Qtr 1	January	16	CA-2014-115791	Delfina Latchford	₹ 299.96	-5.93	14
2014	Qtr 1	January	18	CA-2014-123477	David Wiener	₹ 64.86	6.49	4
2014	Qtr 1	January	19	CA-2014-146591	Toby Swindell	₹ 378.59	-288.00	24
2014	Qtr 1	January	20	CA-2014-148614	Mark Van Huff	₹ 38.66	15.08	4
2014	Qtr 1	January	20	CA-2014-167927	Xylona Preis	₹ 708.62	183.55	26
2014	Qtr 1	January	20	US-2014-147627	Hunter Lopez	₹ 1,859.40	437.25	27
2014	Qtr 1	January	20	US-2014-147774	Muhammed MacIntyre	₹ 67.19	-51.52	1
Total						₹ 2,297,200.86	286397.02	37873



Total Orders

1.56K

Total Cities

Aberd...

Total Profit

286.40K

Total Qty

38K

Total Sales

₹ 2.30M

Year

- ☐ 2014
- ☐ 2015
- ☐ 2016
- ☐ 2017

Category

- ☐ Furniture
- ☐ Office Supplies
- ☐ Technology

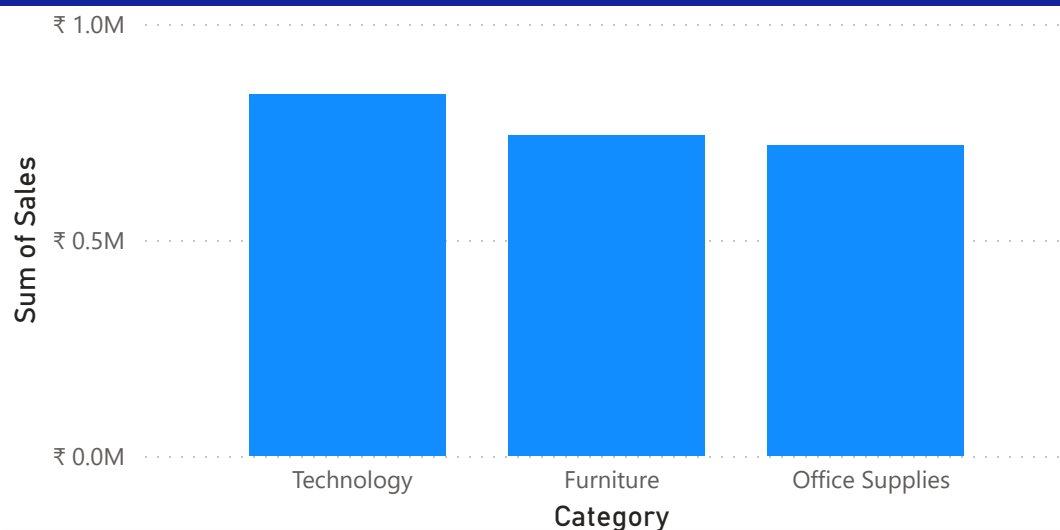
Region

- ☐ Central
- ☐ East
- ☐ South
- ☐ West

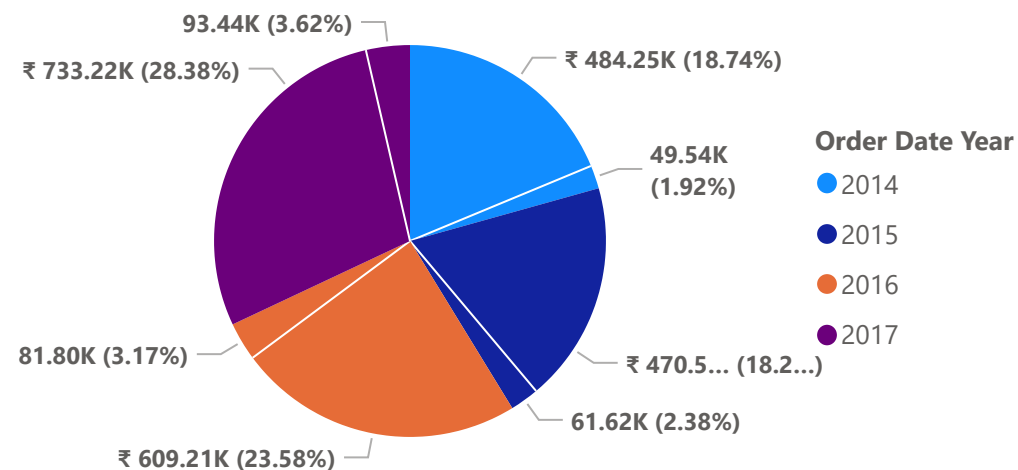
Ship Mode

- ☐ First Class
- ☐ Same Day
- ☐ Second Class
- ☐ Standard Class

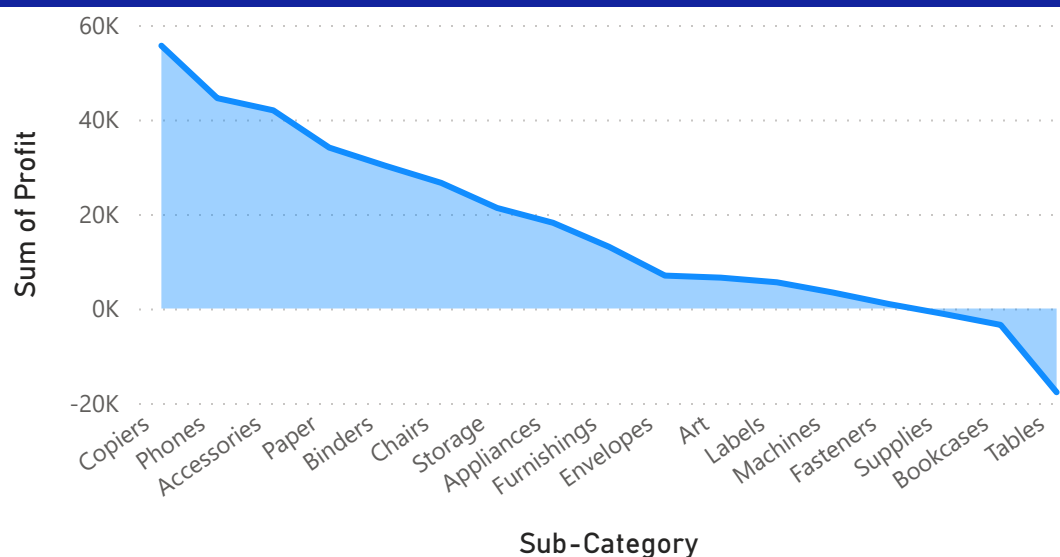
Sum of Sales by Category



Sum of Sales and Sum of Profit by Year



Sum of Profit by Sub-Category



Sum of Sales by Region



SUM OF PROFIT

286.40K

SUM OF MAX

325K

SUM OF MIN

45K

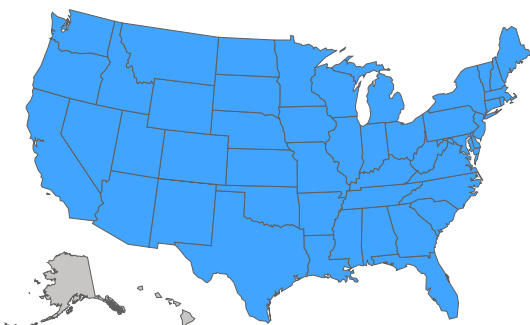
SUM OF TARGET

725K

SUM OF SALES

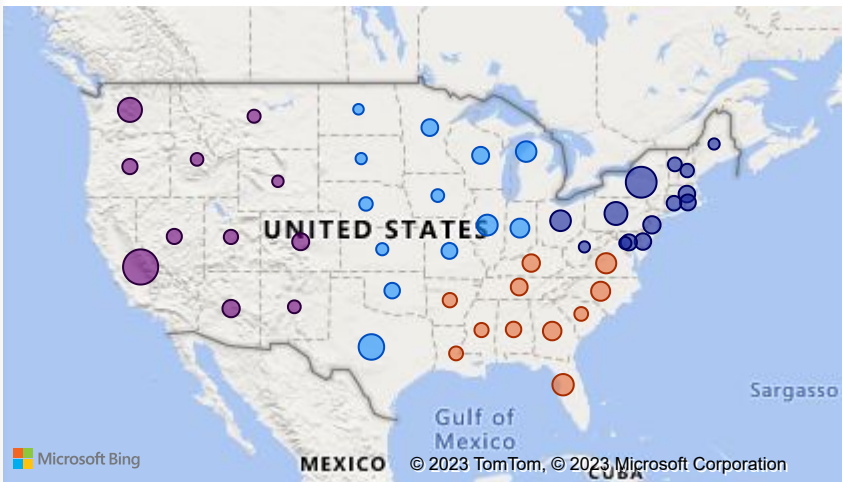
₹ 2.30M

Sum of Sales by State



Sum of Sales by State and Region

Region ● Central ● East ● South ● West



Sum of Sales by Year

₹ 733.22K

Table of Year Profit and Sales

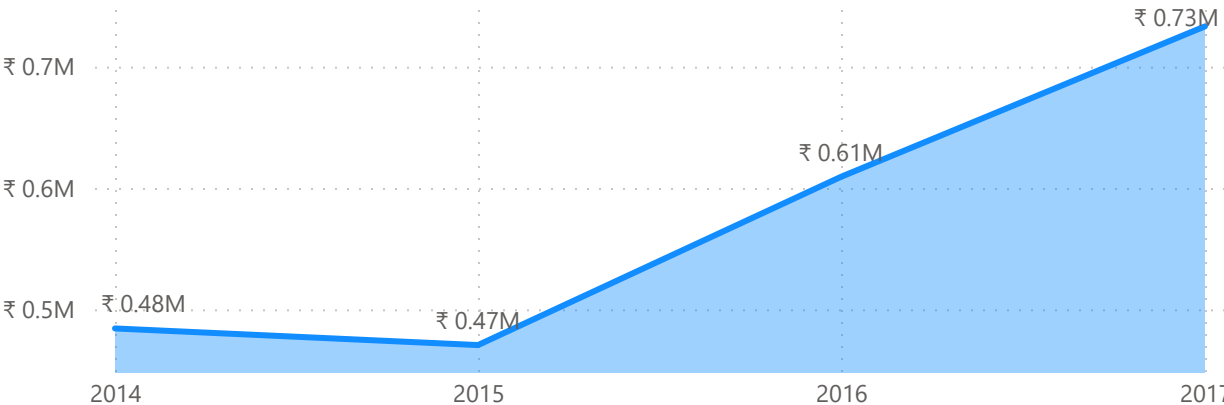
2014	49543.97	₹ 484,247.50
2015	61618.60	₹ 470,532.51
2016	81795.17	₹ 609,205.60
2017	93439.27	₹ 733,215.26

Sum of Sales by City and Category

Category ● Furniture ● Office Supplies ● Technology



Sum of Sales by Year

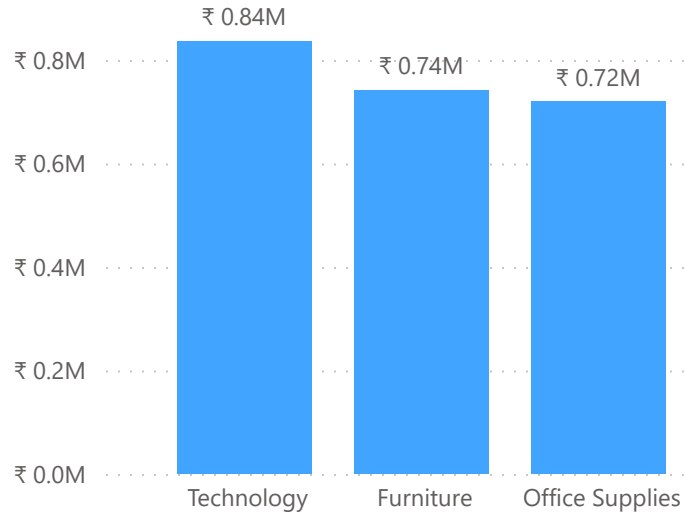




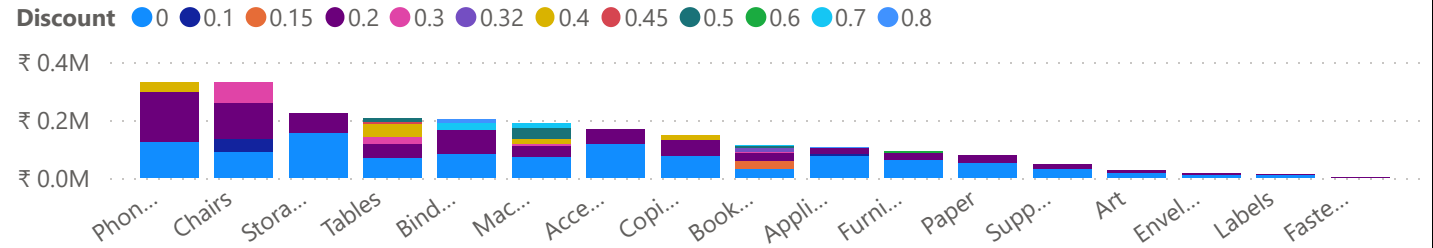
Country Sum of Sales
United States ₹ 2,297,200.86
Total ₹ 2,297,200.86

Year, Quar...
✓ 2014
✓ 2015
✓ 2016
✓ 2017

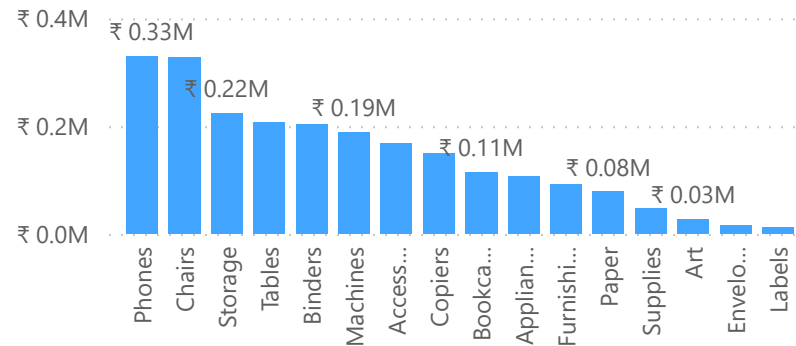
Sum of Sales by Category



Sum of Sales by Sub-Category and Discount



Sum of Sales by Sub-Category



Country	Region	State	City	Sum of Sales
United States	Central	Illinois	Arlington Heights	₹ 14.11
United States	Central	Illinois	Aurora	₹ 7,572.97
United States	Central	Illinois	Bloomington	₹ 963.94
United States	Central	Illinois	Bolingbrook	₹ 218.31
United States	Central	Illinois	Buffalo Grove	₹ 831.40
United States	Central	Illinois	Carol Stream	₹ 1,305.81
United States	Central	Illinois	Champaign	₹ 151.96
United States	Central	Illinois	Chicago	₹ 48,539.54
United States	Central	Illinois	Deerfield	₹ 12.27
Total				₹ 2,297,200.86

Year	Quarter	Month	Day	Order ID	Customer Name	Sum of Sales	Sum of Profit	Sum of Quantity
2014	Qtr 1	January	3	CA-2014-103800	Darren Powers	₹ 16.45	5.55	2
2014	Qtr 1	January	4	CA-2014-112326	Phillina Ober	₹ 288.06	-65.99	8
2014	Qtr 1	January	5	CA-2014-141817	Mick Brown	₹ 19.54	4.88	3
2014	Qtr 1	January	6	CA-2014-106054	Jack O'Briant	₹ 12.78	5.24	3
2014	Qtr 1	January	6	CA-2014-130813	Lycoris Saunders	₹ 19.44	9.33	3
2014	Qtr 1	January	6	CA-2014-167199	Maria Etezadi	₹ 4,374.88	1343.48	24
2014	Qtr 1	January	7	CA-2014-105417	Vivek Sundaresam	₹ 87.16	-71.96	10
2014	Qtr 1	January	9	CA-2014-135405	Melanie Seite	₹ 40.54	10.92	5
2014	Qtr 1	January	10	CA-2014-149020	Anthony Jacobs	₹ 54.83	22.65	2
2014	Qtr 1	January	11	CA-2014-130092	Seth Vernon	₹ 9.94	3.08	2
2014	Qtr 1	January	12	CA-2014-100000	Mick Brown	₹ 515.00	67.00	6
Total						₹ 2,297,200.86	286397.02	37873

Sum of Profit by Segment

