



BANK LOAN REPORT | SUMMARY

Total Loan Applications

38.58K

MTD

4.3K

MoM

7%

Total Funded Amount

\$435.8M

MTD

\$54M

MoM

13%

Total Amount Received

\$473.1M

MTD

\$58M

MoM

15.8%

Avg Interest Rate

12%

MTD

12.4%

MoM

3.5%

Avg DTI

13.33%

MTD

13.7%

MoM

2.7%

Summary

Overview

Details

State

All

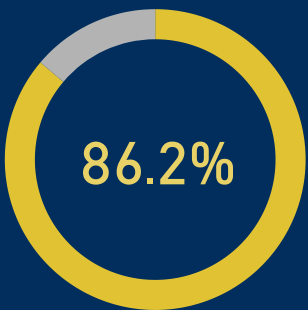
Grade

All

Purpose

All

Good Loan Issued



Good Loan Applications

33.2K

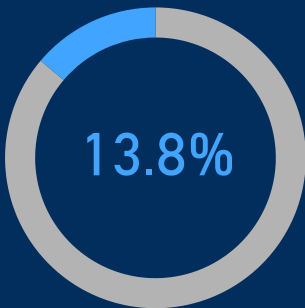
Good Loan funded amount

\$370.2M

Good Loan amount received

\$435.8M

Bad Loan Issued



bad Loan Applications

5.3K

bad Loan funded amount

\$65.5M

bad Loan amount received

\$37.3M

LOAN STATUS

loan_status	Total Loan Applications	total funded amount	total amount received	MTD funded Amount	Mom total amount received	Avg int rate	Avg dti
Fully Paid	32145	\$35,13,58,350	\$41,15,86,256	\$4,13,02,025	12.72%	11.64%	13.17%
Charged Off	5333	\$6,55,32,225	\$3,72,84,763	\$87,32,775	33.30%	13.88%	14.00%
Current	1098	\$1,88,66,500	\$2,41,99,914	\$39,46,625	32.73%	15.10%	14.72%
Grand Total	38576	\$43,57,57,075	\$47,30,70,933	\$5,39,81,425	15.84%	12.05%	13.33%



BANK LOAN REPORT | OVERVIEW

Summary

Overview

Details

Total Loan Applicati... ▾

State

All ▾

Grade

All ▾

Good vs Bad Loan

All ▾

Total Loan Applications

38.58K

MTD

4.3K

MoM

7%

Total Funded Amount

\$435.8M

MTD

\$54M

MoM

13%

Total Amount Received

\$473.1M

MTD

\$58M

MoM

15.8%

Avg Interest Rate

12%

MTD

12.4%

MoM

3.5%

Avg DTI

13.33%

MTD

13.7%

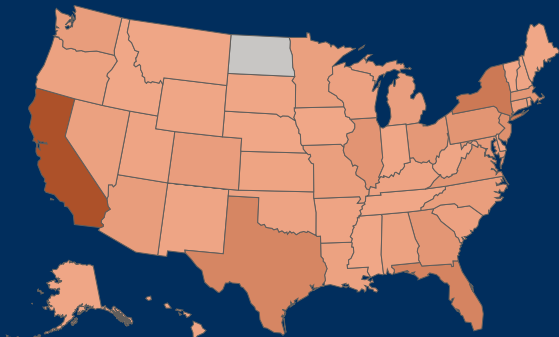
MoM

2.7%

Total Loan Applications by month

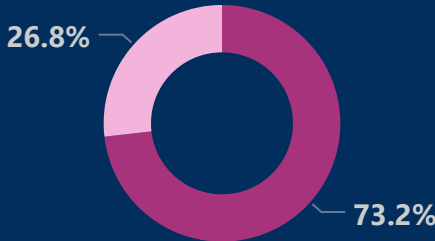


Total Loan Applications by State

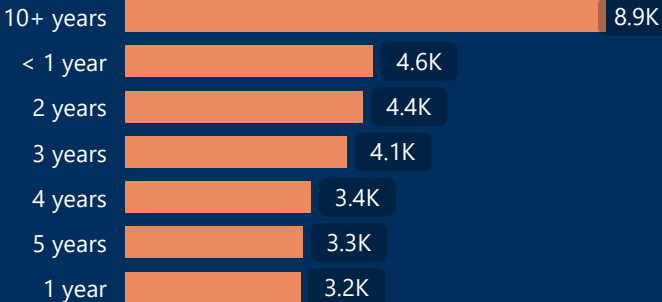


Total Loan Applications by Term

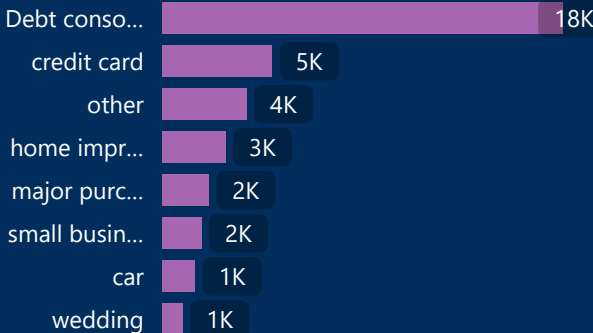
Term ● 36 months ● 60 months




Total Loan Applications by emp length



Total Loan Applications by Purpose



Total Loan Applications by Home Ownership



BANK LOAN REPORT | DETAILS



Summary

Overview

Details

Total Loan Applicati... ▾

State
All ▾

Grade
All ▾

Good vs Bad Loan
All ▾

Total Loan Applications

38.58K

MTD 4.3K MoM 7%

Total Funded Amount

\$435.8M

MTD \$54M MoM 13%

Total Amount Received

\$473.1M

MTD \$58M MoM 15.8%

Avg Interest Rate

12%

MTD 12.4% MoM 3.5%

Avg DTI

13.33%

MTD 13.7% MoM 2.7%

id	Purpose	Home Ownership	Grade	Issue Date	Funded Amount	Int Rate	Installment	Amount Received
65426	car	MORTGAGE	B	09 August 2021	\$4,000	0.11	131.22	\$2,755
112245	car	RENT	A	07 July 2021	\$5,000	0.07	155.38	\$5,594
120525	car	RENT	C	07 August 2021	\$4,000	0.11	130.79	\$4,708
126392	car	MORTGAGE	A	07 September 2021	\$10,000	0.08	313.67	\$10,435
196380	car	RENT	A	08 January 2021	\$11,000	0.08	345.06	\$12,247
206181	car	RENT	A	08 January 2021	\$3,500	0.07	108.27	\$3,863
207910	car	MORTGAGE	A	08 January 2021	\$2,225	0.07	69.14	\$2,508
211723	car	OWN	C	08 January 2021	\$8,000	0.11	262.26	\$2,135
219000	car	RENT	B	08 January 2021	\$5,500	0.09	175.42	\$6,320
219070	car	RENT	B	08 February 2021	\$6,000	0.10	194.91	\$6,982
226154	car	MORTGAGE	E	08 January 2021	\$5,000	0.14	170.72	\$6,146
243406	car	MORTGAGE	B	08 February 2021	\$6,000	0.10	192.93	\$6,945
253727	car	OWN	A	08 February 2021	\$4,500	0.09	142.33	\$5,096
253987	car	RENT	C	08 February 2021	\$3,000	0.11	98.26	\$3,498
266282	car	MORTGAGE	B	08 February 2021	\$8,000	0.10	257.24	\$9,149