

An MLB Bettor's Guide to Profitability

Building a Data Pipeline for MLB Games and Betting Odds



**ESPN
BET**



By Alex Weirth

Betting & Odds Domain Knowledge

American Odds Format

American odds are different than traditional odds (8:1 format). Positive odds signify a less likely event (greater return) and negative odds signify a more likely event (lesser return)

Moneyline Bets (ML)

A moneyline bet is a straightforward wager on which team will win a game, with odds reflecting the relative strength of the teams. You simply pick the winner, and if they win, you win your bet.

TEAM	Odds	Wager	To Win
Seahawks	(+250)	\$1	\$2.50
Rams	(-300)	\$3	\$1

Data Source & Ingestion

Scraping MLB games data and Bookmaker Odds



Railway

Our Data Sources



The Odds API

1. MLB Preseason Odds (x2)
2. MLB Regular Season Odds(x2)

4 endpoints total for **US1** & **US2** betting markets for
h2h matchups for **mlb_preseason/mlb_baseball**



The MLB's Official API

1 API endpoint containing a **schedule** parameter
that was a live scoreboard of the daily games


Ingestion



API Request - 1:00 am PST for US markets 1 & 2



API Request - 11:55 pm PST for Game Results
(final states)



Modeling & Transformations

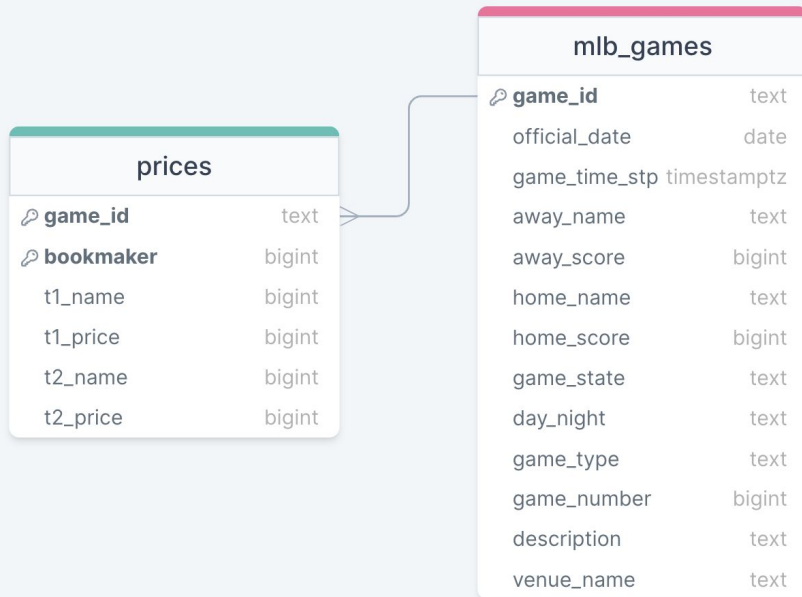
Cleaning raw JSON data, and creating a database in 3NF



Transformation

Our final database updated & cleaned daily @ 2am:

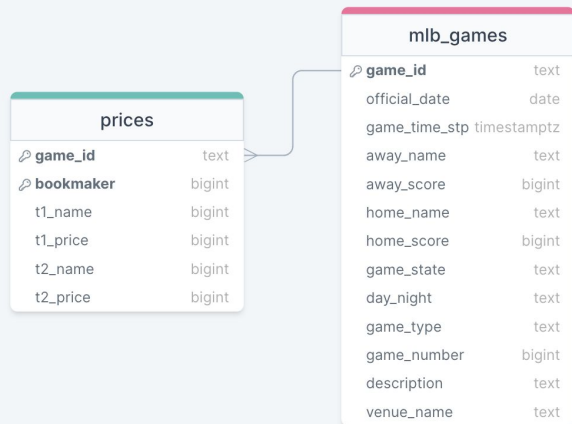
- Scoreboard of daily MLB game Moneyline prices
- Scoreboard of MLB game results (from the previous day)



Wrangling Tables

We struggled to get Power BI to wrangle the data in the structure we needed

- It was easier for us to do the necessary data manipulation in SQL.
- This led us to derive a few smaller support tables for our PowerBI report.
- The winnings variable calculates return on a \$10 bet on every game.



prices_split	
game_id	text
team_name	text
bookmaker	text
price	bigint
commence_time_pst	timestampz

mlb_games_split	
game_id	text
team_name	text
official_date	date
is_winner	boolean
game_type	text

profits	
game_id	bigint
team_name	text
is_winner	bigint
game_type	bigint
bookmaker	bigint
price	bigint
winnings	bigint



Serving the Data

Building a PowerBI Dashboard



Our Questions of Interest

In baseball, a team's profitability from consistent betting reflects its performance compared to sportsbooks' predictions (that use extensive ML modeling), showcasing how well it meets or exceeds expectations.






1. **For the 2024 MLB Season, which teams have been most and least profitable?**
2. **What sportsbooks offer the best odds if we wanted to bet on a game for a given day?**

*** Spring training games, while scraped, were not included in the analysis






Findings

What teams have been most and least profitable?

1. The Royals, Orioles, and Mets have been most profitable across all sportsbooks

National League East							
Team	W	L	Pct	GB	Home	Away	L10
 Braves	17	6	.739	-	9-3	8-3	9-1
 Phillies	15	10	.600	3.0	10-6	5-4	7-3
 Mets	13	11	.542	4.5	6-6	7-5	7-3
 Nationals	10	13	.435	7.0	4-7	6-6	5-5
 Marlins	6	20	.231	12.5	2-11	4-9	3-7

2. The **White Sox**, Twins, and Astros have been the least profitable across all sportsbooks

American League Central							
Team	W	L	Pct	GB	Home	Away	L10
 Guardians	17	7	.708	-	7-4	10-3	8-2
 Royals	15	10	.600	2.5	11-5	4-5	5-5
 Tigers	14	11	.560	3.5	4-7	10-4	5-5
 Twins	10	13	.435	6.5	5-6	5-7	4-6
 White Sox	3	21	.125	14.0	2-9	1-12	1-9

Findings

What sportsbooks offer the best odds if we wanted to bet on a game for a given day?

1. Odds change daily and for each game, however we now have a useful tool to find what sportsbooks will give us the best return on our money.
2. We did notice that on average, larger sportsbooks make more conservative and less favorable odds (likely due to their number of users), and smaller sportsbooks sometimes have more attractive/favorable odds for bettors (possibly trying to attract customers).

Moneyline Prices by Sportsbook

Today's prices shown for selected team

bookmaker	price	commence_time_pst
SuperBook	-190	4/25/2024
MyBookie.ag	-192	4/25/2024
LowVig.ag	-193	4/25/2024
BetOnline.ag	-195	4/25/2024
WynnBET	-195	4/25/2024
Bovada	-198	4/25/2024
BetMGM	-200	4/25/2024
BetUS	-200	4/25/2024
PointsBet (US)	-200	4/25/2024
Wind Creek	-200	4/25/2024
DraftKings	-205	4/25/2024
Caesars	-210	4/25/2024
ESPN BET	-210	4/25/2024
FanDuel	-210	4/25/2024
Hard Rock Bet	-210	4/25/2024
SI Sportsbook	-213	4/25/2024
betPARX	-215	4/25/2024
BetRivers	-215	4/25/2024
Fliff	-215	4/25/2024
Unibet	-215	4/25/2024

Limitations & Future Directions

Hurdles: API missingness, accessing JSON data, wrangling in power BI, connecting Power BI to data, and publishing Power BI.

Future direction: With the Railway trial plan, making constant API calls, and often running of the Docker cleaner container was not possible to the fullest extent: **creating a more frequent CRON schedule would provide more recently updated resources for where someone should place their bets.**

Future direction: API did not contain complete data for all sportsbooks, and some sportsbooks do not provide bets for all games. Find either more complete API's or other endpoints to supplement missingness.

Future direction: look to collect odds on other bets (overs/under, spreads, player props) to create a very useful tool for sports bettors and provide more metrics on profitability of teams.

Future direction: also expand to different sports!

API Endpoint References

<https://the-odds-api.com/> (Reference Website for Odds API's)

API Endpoint for MLB Preseason US Region 1 Odds:

https://api.the-odds-api.com/v4/sports/mlb_preseason/odds?regions=us&oddsFormat=american&apiKey=

API Endpoint for MLB Preseason US Region 1 Odds:

https://api.the-odds-api.com/v4/sports/mlb_preseason/odds?regions=us2&oddsFormat=american&apiKey=

API Endpoint for MLB Preseason US Region 1 Odds:

https://api.the-odds-api.com/v4/sports/baseball_mlb/odds?regions=us&oddsFormat=american&apiKey=

API Endpoint for MLB Preseason US Region 1 Odds:

https://api.the-odds-api.com/v4/sports/baseball_mlb/odds?regions=us2&oddsFormat=american&apiKey=

<https://statsapi.mlb.com/> (Reference Website for MLB game scoreboard)

API Endpoint for Daily Scoreboard:

<https://statsapi.mlb.com/api/v1/schedule/games/?sportId=1>

BEAT THE ODDS - Betting Navigator

Find the best price for your favorite team!

Choose your team from the list below or consult today's game schedule to locate a specific team. The Moneyline (ML) odds for the selected team's game are displayed in the adjacent table:

Team:

Minnesota Twins



Today's Games

Thursday, April 25, 2024	Milwaukee Brewers @ Pittsburgh Pirates
Thursday, April 25, 2024	Boston Red Sox @ Cleveland Guardians
Thursday, April 25, 2024	Chicago White Sox @ Minnesota Twins
Thursday, April 25, 2024	Philadelphia Phillies @ Cincinnati Reds
Thursday, April 25, 2024	Toronto Blue Jays @ Kansas City Royals
Thursday, April 25, 2024	Houston Astros @ Chicago Cubs
Thursday, April 25, 2024	Seattle Mariners @ Texas Rangers
Thursday, April 25, 2024	San Diego Padres @ Colorado Rockies
Thursday, April 25, 2024	Los Angeles Dodgers @ Washington Nationals
Thursday, April 25, 2024	Oakland Athletics @ New York Yankees

Moneyline Prices by Sportsbook

Today's prices shown for selected team

bookmaker	price	commence_time_pst
SuperBook	-190	4/25/2024
MyBookie.ag	-192	4/25/2024
LowVig.ag	-193	4/25/2024
BetOnline.ag	-195	4/25/2024
WynnBET	-195	4/25/2024
Bovada	-198	4/25/2024
BetMGM	-200	4/25/2024
BetUS	-200	4/25/2024
PointsBet (US)	-200	4/25/2024
Wind Creek	-200	4/25/2024
DraftKings	-205	4/25/2024
Caesars	-210	4/25/2024
ESPN BET	-210	4/25/2024
FanDuel	-210	4/25/2024
Hard Rock Bet	-210	4/25/2024
SI Sportsbook	-213	4/25/2024
betPARX	-215	4/25/2024
BetRivers	-215	4/25/2024
Fliff	-215	4/25/2024
Unibet	-215	4/25/2024

Bookmaker

- ☐ Select all
- ☐ BetMGM
- ☐ BetOnline.ag
- ☐ betPARX
- ☐ BetRivers
- ☐ BetUS
- ☐ Bovada
- ☐ Caesars
- ☐ DraftKings
- ☐ ESPN BET
- ☐ FanDuel
- ☐ Fliff
- ☐ Hard Rock Bet
- ☐ LowVig.ag
- ☐ MyBookie.ag
- ☐ PointsBet (US)
- ☐ SI Sportsbook
- ☐ SuperBook
- ☐ Tipico
- ☐ Unibet
- ☐ Wind Creek
- ☐ WynnBET

Game Type

- ☒ Regular Season
- ☐ Spring Training

Profitability by Team - 2024 MLB Season

Net Earnings by Team on a \$10 ML Bet Each Game

