

P-SHOPPING-CART SUMMARY

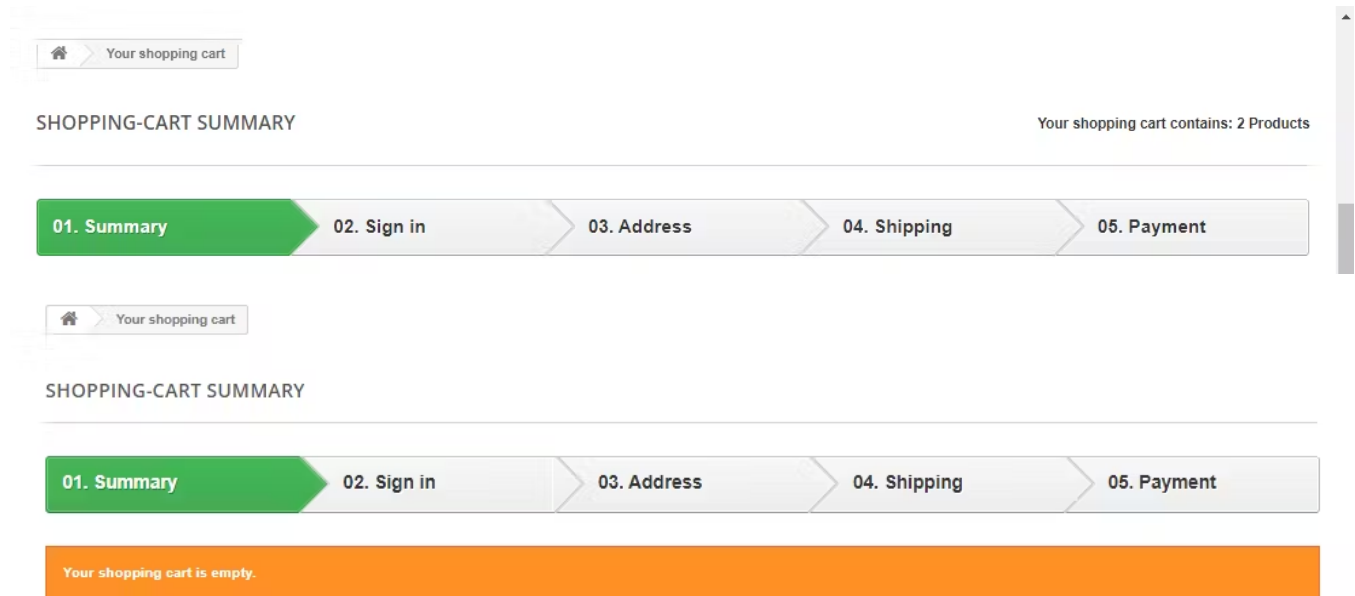
Project: github.com/awika-varathon/automationpractice/

 awika varathon

ABOUT

ABOUT: After doing “Proceed To Checkout” (Ref:  [S-Proceed To Checkout](#)) will link to “SHOPPING-CART SUMMARY” page to


URL: ?controller=order



SHOPPING-CART : Page Element

Name	Detail	Type	Element
Step Detail	Check out step navigation	div	<pre><div class="breadcrumb clearfix"> <i class="icon-home"></i> &gt; Summary </div></pre>
Header	Check out step navigation	h1	<pre><h1 class="page-heading">Summary</h1></pre>
Check out step	Check Out step 01. Summary 02. Sign in 03. Address 04. Shipping 05. Payment Note: If click to next step previous step will append <a> for click back	ul	<pre><ul class="step clearfix" id="order_step"> <li class="step_done first"> 01. Summary <li class="step_done second"> 02. Sign in <li class="step_done third"> 03. Address <li class="step_done step_done_last four"> 04. Shipping <li id="step_end" class="step_current last"> 05. Payment </pre>
Alert Warning	Alert warning when click to this page with 0 selected order	p	<pre><p class="alert alert-warning">Your shopping cart is empty.</p></pre>

Step 01. Summary

 Your shopping cart

SHOPPING-CART SUMMARY

Your shopping cart contains: 2 Products





01. Summary

02. Sign in

03. Address

04. Shipping

05. Payment

Product	Description	Avail.	Unit price	Qty	Total	
	Blouse SKU : demo_2 Color : Black, Size : S	In stock	\$27.00	<div>↑ - +</div>	\$27.00	
	Faded Short Sleeve T-shirts SKU : demo_1 Color : Blue, Size : S	In stock	\$16.51	<div>↑ - +</div>	\$16.51	
					Total products	\$43.51
					Total shipping	\$2.00
					Total	\$45.51
					Tax	\$0.00
					TOTAL	\$45.51





[Continue shopping](#)


Proceed to checkout

Newsletter

Enter your e-mail





Follow us



 [Your shopping cart](#)

SHOPPING-CART SUMMARY

Your shopping cart contains: 3 Products

01. Summary						
02. Sign in						
03. Address						
04. Shipping						
05. Payment						
Product	Description	Avail.	Unit price	Qty	Total	
	Faded Short Sleeve T-shirts SKU : demo_1 Color : Blue, Size : L	In stock	\$16.51	2	\$33.02	
	Printed Summer Dress SKU : demo_5 Color : Yellow, Size : S	In stock	\$28.98 -5% \$28.54	1	\$28.98	
Total products					\$62.00	
Total shipping					\$2.00	
Total					\$64.00	
Tax					\$0.00	
TOTAL					\$64.00	

[Continue shopping](#)

[Proceed to checkout](#)



SALE 70% OFF ALL PRODUCTS

[GET SAVINGS NOW](#)

 Call us now: 0123-456-789

[Contact us](#) [Sign out](#) [Automated Test](#)


Your Logo
a new experience



WOMEN

DRESSES


T-SHIRTS

 [Your shopping cart](#)

SHOPPING-CART SUMMARY

01. Summary						
02. Sign in						
03. Address						
04. Shipping						
05. Payment						

Your shopping cart is empty.

 **Cart** (empty)

No products

Shipping **Free shipping!**

Total **\$0.00**

[Check out](#)

Case: Already Sign In Only

	Total	\$45.51
	Tax	\$0.00
	TOTAL	\$45.51

DELIVERY ADDRESS (MY ADDRESS)	INVOICE ADDRESS (MY ADDRESS)
Automated Test 000, A Building B Street New York, New York 10001 United States 000000000000	Automated Test 000, A Building B Street New York, New York 10001 United States 000000000000

[Continue shopping](#)

[Proceed to checkout](#)

SHOPPING-CART : 01. SUMMARY - Element

Name	Detail	Type	Element
SHOPPING-CART SUMMARY Table	Selected products detail	Table	<pre> <table id="cart_summary" class="table table-bordered stock-management-on">... <thead>...</thead> <tfoot>...</tfoot> <tbody>...</tbody> </table> </pre>
DELIVERY ADDRESS (MY ADDRESS)	[Show Only Login] User delivery address	ul	<pre> <div class="order_delivery clearfix row"> <div class="col-xs-12 col-sm-6"> <ul class="address first_item item box"> <h3 class="page-subheading"> Delivery address (My address) </h3> Automated Test 000, A Building B Street New York, New York 10001 </pre>

```
<li><span class="">
    United States
</span></li>
<li><span class="address_phone_mobile">
    00000000000
</span></li>
</ul>
</div>
...
</div>
```

**INVOICE ADDRESS
(MY ADDRESS)**

[Show Only Login]
User invoice address

```
<div class="order_delivery clearfix row">
...
<div class="col-xs-12 col-sm-6">
    <ul class="address last_item alternate_item box">
        <li>
            <h3 class="page-subheading">
                Invoice address
                <span class="address_alias">(My address)</span>
            </h3>
        </li>
        <li><span class="address_name">
            Automated
            Test
        </span></li>
        <li><span class="address_address1">
            000, A Building B Street
        </span></li>
        <li><span class="address_city">
            New York,
            New York
            10001
        </span></li>
        <li><span class="">
            United States
        </span></li>
        <li><span class="address_phone_mobile">
            00000000000
        </span></li>
    </ul>
</div>
</div>
```

Continue shopping

Back to shoping to
page "?"

Button

```
<p class="cart_navigation clearfix">
...

```

	id_product=1&controller=product"		<pre> <i class="icon-chevron-left"></i>Continue shopping </p> </pre>
Proceed to checkout	Proceed to checkout click to page "Sign in"	Button	<pre> <p class="cart_navigation clearfix"> Proceed to checkout<i class="icon-chevron-right right"> </i> ...</p> </pre>

SHOPPING-CART : 01. SUMMARY - TABLE

Column Name	Detail	Element HTML
Product	Selected product's picture	<pre> <td class="cart_product"> </td> </pre>
Description	Selected product's description e.g. Blouse SKU : demo_2Color : Black, Size : S	<pre> <td class="cart_description"> <p class="product-name">Blouse </p> <small class="cart_ref">SKU : demo_2</small> <small>Color : Black, Size : S</small> </td> </pre>
Avail.	Selected product is available or not e.g. In stock, Out of stock	<pre> <td class="cart_avail"> In stock </td> </pre>
Unit price	Selected product's unit price e.g. \$27.00	<pre> <td class="cart_unit" data-title="Unit price"> \$27.00 </td> </pre>

++++++

Discount Price

```
<td class="cart_unit" data-title="Unit price">
  <span class="price" id="product_price_5_19_0">
    <span class="price special-price">$28.98</span>
    <span class="price-percent-reduction
small">&nbsp;-5%&nbsp;</span>
    <span class="old-price">$30.51</span>
  </span>
</td>
```

Qty	Selected product's quantity e.g. 1	<pre><td class="cart_quantity text-center"> <input type="hidden" value="3" name="quantity_3_13_0_722870_hidden"> <input size="1" type="text" autocomplete="off" class="cart_quantity_input form-control grey" value="1" name="quantity_3_13_0_722870"> <div class="cart_quantity_button clearfix"> <i class="icon-minus"></i> <i class="icon-plus"></i> </div> </td></pre>
Total	Total of selected product depend on selected product's quantity e.g. \$54.00	<pre><td class="cart_total" data-title="Total"> \$27.00 </td></pre>
(Delete)	For deleting this product	<pre><td class="cart_delete text-center" data-title="Delete"> <div> <i class="icon-trash"></i> </div> </td></pre>

SHOPPING-CART : 01. SUMMARY - TABLE(tfoot)

Column Name	Detail	Element HTML
Total products	Sum of selected products	<pre><tr class="cart_total_price"> <td rowspan="5" colspan="3" id="cart_voucher" class="cart_voucher"></td> <td colspan="3" class="text-right">Total products</td> <td colspan="2" class="price" id="total_product">\$43.51</td> </tr></pre>
Total gift-wrapping cost <optional>	Gift-wrapping cost	<pre><tr style="display: none;"> <td colspan="3" class="text-right"> Total gift-wrapping cost: </td> <td colspan="2" class="price-discount price" id="total_wrapping"> \$0.00 </td> </tr></pre>
Total shipping	Shipping Fee	<pre><tr class="cart_total_delivery"> <td colspan="3" class="text-right">Total shipping</td> <td colspan="2" class="price" id="total_shipping">\$2.00</td> </tr></pre>
Total	Sum of Total products + Total shipping	<pre><tr class="cart_total_price"> <td colspan="3" class="text-right">Total</td> <td colspan="2" class="price" id="total_price_without_tax">\$45.51</td> </tr></pre>
Tax	Tax	<pre><tr class="cart_total_tax"> <td colspan="3" class="text-right">Tax</td> <td colspan="2" class="price" id="total_tax">\$0.00</td> </tr></pre>
TOTAL	Sum of Total products + Total shipping + Tax	<pre><tr class="cart_total_price"> <td colspan="3" class="total_price_container text-right"> Total </td> <td colspan="2" class="price" id="total_price_container"> \$45.51 </td> </tr></pre>

Step 02. Sign in

🏠 Authentication

AUTHENTICATION

01. Summary

02. Sign in

03. Address


04. Shipping

05. Payment

CREATE AN ACCOUNT

Please enter your email address to create an account.

Email address


 Create an account

ALREADY REGISTERED?

Email address

Password

[Forgot your password?](#)

 Sign in

Element:  P-AUTHENTICATION

***Note: If already “Sign In” will skip this step**

Step 03. Address

🏠 Addresses

ADDRESSES

01. Summary

02. Sign in

03. Address

04. Shipping

05. Payment

Choose a delivery address:

My address

▼

Add a new address >

☐ Use the delivery address as the billing address.

YOUR DELIVERY ADDRESS

Automated Test
000, A Building B Street
New York, New York 10001
United States
000000000000

Update >

YOUR BILLING ADDRESS

Automated Test
000, A Building B Street
New York, New York 10001
United States
000000000000

Update >

Add a new address >

If you would like to add a comment about your order, please write it in the field below.

< Continue Shopping

Proceed to checkout >

[Cart](#) 3 Products[WOMEN](#) [DRESSES](#) [T-SHIRTS](#)[Addresses](#)

ADDRESSES

[01. Summary](#) [02. Sign in](#) [03. Address](#) [04. Shipping](#) [05. Payment](#)

Choose a delivery address:

Choose a billing address:

☐ Use the delivery address as the billing address.

YOUR DELIVERY ADDRESS

Automated Test
000, A Building B Street
New York, New York 10001
United States
00000000000

[Update >](#)


YOUR BILLING ADDRESS


Automated Test
Test Company
111 1 Road, 2 District
Anahola, Hawaii 96703
United States
11111111111

[Update >](#)[Add a new address >](#)


If you would like to add a comment about your order, please write it in the field below.

[Continue Shopping](#)[Proceed to checkout >](#)




Cart 2 Products

WOMEN
DRESSES
T-SHIRTS


Your addresses

YOUR ADDRESSES

Modify address "My address"

*Required field

First name *

Last name *

Company

Address *

Address (Line 2)

City *

State *

Zip/Postal Code *

Country *

Home phone **

** You must register at least one phone number.

Mobile phone **

Additional information

Please assign an address title for future reference. *

SHOPPING-CART : 03. Address - Element

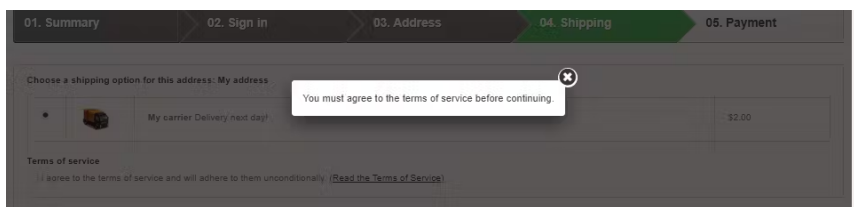
Name	Detail	Type	Element
Choose a delivery address	Choose a delivery address that save in address profile	Dropdown	<pre> <div class="address_delivery select form-group selector1"> <label for="id_address_delivery">Choose a delivery address: </label> <div class="selector" id="uniform-id_address_delivery" style="width: 266.5px;"> My address <select name="id_address_delivery" id="id_address_delivery" class="address_select form-control"> <option value="722870" selected="selected">My address</option> <option value="744871">Invoice Address</option> </pre>

			<pre> </select></div> </div> </pre>
Use the delivery address as the billing address.	Checkbox "Use the delivery address as the billing address" or not if uncheck will enable button "Add a new address"	Checkbox	<pre> <p class="checkbox addressesAreEquals"> <div class="checker" id="uniform-addressesAreEquals"> <input type="checkbox" name="same" id="addressesAreEquals" value="1" checked="checked"> </div> <label for="addressesAreEquals">Use the delivery address as the billing address.</label> </p> </pre>
Add a new address	<p>[Show Only Uncheck "Use the delivery address as the billing address."]</p> <p>Add a new address will go to new page</p>	a	<pre> <div id="address_invoice_form" class="select form-group selector1" style=""> Add a new address <i class="icon-chevron-right right"></i> </div> </pre>
Choose a billing address	<p>[Show Only Uncheck "Use the delivery address as the billing address." && save more than 1 address]</p> <p>Choose a billing address that save in address profile</p>	Dropdown	<pre> <div id="address_invoice_form" class="select form-group selector1" style="display: block;"> <label for="id_address_invoice" class="strong">Choose a billing address:</label> <div class="selector" id="uniform-id_address_invoice" style="width: 266.5px;"> Invoice Address <select name="id_address_invoice" id="id_address_invoice" class="address_select form-control"> <option value="744871" selected="selected">Invoice Address</option> <option value="738779">My address</option> </select></div> </div> </pre>
YOUR DELIVERY ADDRESS	User delivery address can update this delivery address	ul	<pre> <ul class="address item box" id="address_delivery"> <li class="address_title"> <h3 class="page-subheading">Your delivery address</h3> <li class="address_firstname address_lastname">Automated Test <li class="address_address1 address_address2">000, A Building B Street <li class="address_city address_state_name address_postcode">New York, New York 10001 </pre>

			<pre> <li class="address_country_name">United States <li class="address_phone_mobile">0000000000 <li class="address_update">Update<i class="icon-chevron-right right"></i> </pre>
YOUR BILLING ADDRESS	User invoice address can update this invoice address	ul	<pre> <ul class="address alternate_item box" id="address_invoice"> <li class="address_title"> <h3 class="page-subheading">Your billing address</h3> <li class="address_firstname address_lastname">Automated Test <li class="address_address1 address_address2">000, A Building B Street <li class="address_city address_state_name address_postcode">New York, New York 10001 <li class="address_country_name">United States <li class="address_phone_mobile">0000000000 <li class="address_update">Update<i class="icon-chevron-right right"></i> </pre>
Add a new address	Add a new address to new page	a	<pre> <p class="address_add submit"> Add a new address<i class="icon-chevron-right right"> </i> </p> </pre>
If you would like to add a comment about your order, please write it in the field below.	Add order comment	textarea	<pre> <div id="ordermsg" class="form-group"> <label>If you would like to add a comment about your order, please write it in the field below.</label> <textarea class="form-control" cols="60" rows="6" name="message"></textarea> </div> </pre>
Continue shopping	Back to shoping to page "?id_product=1&controller=product"	Button	<pre> <p class="cart_navigation clearfix"> ... <a href="http://automationpractice.com/index.php? </pre>

			<pre> controller=order&step=0" title="Previous" class="button- exclusive btn btn-default"> <i class="icon-chevron-left"></i> Continue Shopping </p> </pre>
Proceed to checkout	Proceed to checkout click to page "Sign in"	Button	<pre> <p class="cart_navigation clearfix"> ... <button type="submit" name="processAddress" class="button btn btn-default button-medium"> Proceed to checkout<i class="icon-chevron-right right"></i> </button> ...</p> </pre>

Step 04. Shipping



SHOPPING-CART : 04. Shipping-Element

Name	Detail	Type	Element
Choose a shipping option for this address: My address	Choose a shipping option	table	<pre> <table class="resume table table-bordered"> <tbody> <tr> <td class="delivery_option_radio"> <div class="radio" id="uniform- delivery_option_722870_0"><input id="delivery_option_722870_0" class="delivery_option_radio" type="radio" name="delivery_option[722870]" data-kev="2." data- </pre>

			<pre> id_address="722870" value="2," checked="checked"> </div> </td> <td class="delivery_option_logo"> </td> <td> My carrier Delivery next day! </td> <td class="delivery_option_price"> <div class="delivery_option_price"> \$2.00 </div> </td> </tr> </tbody> </table> </pre>
I agree to the terms of service and will adhere to them unconditionally. (Read the Terms of Service)	Checkbox agree to the terms of service	Checkbox	<pre> <p class="checkbox"> <div class="checker" id="uniform-cgv"> <input type="checkbox" name="cgv" id="cgv" value="1"> </div> <label for="cgv">I agree to the terms of service and will adhere to them unconditionally.</label> (Read the Terms of Service) </p> </pre>
Continue shopping	Back to shoping to page	Button	<pre> <p class="cart_navigation clearfix"> ... <i class="icon-chevron-left"></i> Continue shopping </p> </pre>
Proceed to checkout	Proceed to checkout click to page "Sign in"	Button	<pre> <p class="cart_navigation clearfix"> ... <button type="submit" name="processCarrier" class="button btn btn-default standard-checkout button-medium" style=""> Proceed to checkout </pre>


```
<i class="icon-chevron-right right"></i>
</span>
</button>
...</p>
```

You must agree to the terms of service before continuing.

[Show only click "Proceed to checkout" & Uncheck "I agree.."]

You must agree to the terms of service before continuing.

```
<div class="fancybox-overlay fancybox-overlay-fixed"
style="display: block; width: auto; height: auto;">

  <div class="fancybox-wrap fancybox-desktop fancybox-type-
html fancybox-opened" tabindex="-1"

    style="opacity: 1; overflow: visible; height: auto; width: 384px;
position: absolute; top: 574px; left: 403px;">

      <div class="fancybox-skin" style="padding: 0px; width: auto;
height: auto;">

        <div class="fancybox-outer">

          <div class="fancybox-inner" style="overflow: auto; width:
384px; height: auto;">

            <p class="fancybox-error">You must agree to the terms
of service before continuing.</p>

          </div>

          <div><a title="Close" class="fancybox-item fancybox-
close" href="javascript:;"></a>

          </div>

        </div>

      </div>

    </div>
```

Step 05. Payment

Your payment method

PLEASE CHOOSE YOUR PAYMENT METHOD



01. Summary


02. Sign in

03. Address


04. Shipping

05. Payment

Product	Description	Avail.	Unit price	Qty	Total
	Faded Short Sleeve T-shirts SKU : demo_1 Color : Orange, Size : S	In stock	\$16.51	1	\$16.51
	Blouse SKU : demo_2 Color : Black, Size : S	In stock	\$27.00	1	\$27.00
Total products					\$43.51
Total shipping					\$2.00
TOTAL					\$45.51



Pay by bank wire (order processing will be longer)



Pay by check (order processing will be longer)

Continue shopping

Check payment

ORDER SUMMARY

01. Summary
 >
 02. Sign in
 >
 03. Address
 >
 04. Shipping
 >
 05. Payment

CHECK PAYMENT

You have chosen to pay by check. Here is a short summary of your order:

- The total amount of your order comes to: \$70.51 (tax incl.)
- We allow the following currencies to be sent by check: Dollar
- Check owner and address information will be displayed on the next page.
- Please confirm your order by clicking "I confirm my order".

< Other payment methods

I confirm my order >

Bank-wire payment.

ORDER SUMMARY

01. Summary
 >
 02. Sign in
 >
 03. Address
 >
 04. Shipping
 >
 05. Payment

BANK-WIRE PAYMENT.

You have chosen to pay by bank wire. Here is a short summary of your order:

- The total amount of your order comes to: \$70.51 (tax incl.)
- We allow the following currency to be sent via bank wire: Dollar
- Bank wire account information will be displayed on the next page.
- Please confirm your order by clicking "I confirm my order".

< Other payment methods

I confirm my order >

SHOPPING-CART : 05. Payment-Element

Name	Detail	Type	Notes
SHOPPING-CART SUMMARY Table	Selected products detail Note: Same element name as Step 1 table	Table	<pre><table id="cart_summary" class="table table-bordered stock-management-on">...</table></pre>
Pay by bank wire (order processing will be longer)	For “Pay by bank wire” method	a	<pre><div id="HOOK_PAYMENT"> <div class="row"> <div class="col-xs-12 col-md-6"> <p class="payment_module"> Pay by bank wire (order processing will be longer) </p> </div> </div> </div> ... </div></pre>
Pay by check (order processing will be longer)	For “Pay by check” method	a	<pre><div id="HOOK_PAYMENT"> ... <div class="row"> <div class="col-xs-12 col-md-6"> <p class="payment_module"></pre>

			<pre> Pay by check (order processing will be long </p> </div> </div> </div> </pre>
Continue shopping	Back to shopping to page "?" id_product=1&controller=product"	Button	<pre> <p class="cart_navigation clearfix"> <i class="icon-chevron-left"></i> Continue shopping </p> </pre>
After Select: "Pay by bank wire"	Form confirm when selected "Pay by bank wire"	form	<pre> <form action="http://automationpractice.com/index.php? fc=module&module=bankwire&controller=validation" method="post"> <div class="box cheque-box"> <h3 class="page-subheading">Bank-wire payment.</h3> <p class="cheque-indent"> <strong class="dark">You have chosen to pay by bank wir Here is a short summary of your order: </p> <p>- The total amount of your order comes to:\$70.51(tax incl.)</p> <p>-We allow the following currency to be sent via bank wire:&nbsp;Dollar<input type="hidden" name="currency_payement" value="1"></p> <p>- Bank wire account information will be displayed on the next page.
- Please confirm your order by clicking "I confirm r order."</p> </div><!-- .cheque-box --> ... </form> </pre>
After Select: "Pay by check"	Form confirm when selected "Pay by check"	form	<pre> <form action="http://automationpractice.com/index.php? fc=module&module=cheque&controller=validation" method="post"> <div class="box cheque-box"> <h3 class="page-subheading">Check payment</h3> <p class="cheque-indent"> <strong class="dark"> You have chosen to pay by check. Here is a short summary of your order: </pre>

```

    </p>
    <p>- The total amount of your order comes to:<span
id="amount" class="price">$70.51</span> (tax incl.)</p>
    <p> - We allow the following currencies to be sent by
check:&nbsp; <b>Dollar</b><input type="hidden"
name="currency_payment" value="1"></p>
    <p>- Check owner and address information will be displayed
the next page.<br>- Please confirm your order by clicking 'I confir
my order'.</p>
    </div>
    ...
</form>

```

Button "I
confirm my
order"

Button

```

<form action="http://automationpractice.com/index.php?
fc=module&module=cheque&controller=validation"
method="post">
    ....
    <p class="cart_navigation clearfix" id="cart_navigation">
        <a href="http://automationpractice.com/index.php?
controller=order&step=3" class="button-exclusive btn btn-
default">
            <i class="icon-chevron-left"></i>Other payment methods
        </a>
        <button type="submit" class="button btn btn-default button-
medium">
            <span>I confirm my order<i class="icon-chevron-right rig
</i></span>
        </button>
    </p>
</form>

```

Step 06. Order Confirmation

ORDER CONFIRMATION

01. Summary

02. Sign in

03. Address

04. Shipping

05. Payment

Your order on My Store is complete.

Please send us a bank wire with

- Amount \$70.51
- Name of account owner Pradeep Macharla
- Include these details xyz
- Bank name RTP

- Do not forget to insert your order reference PUGEWFTQ in the subject of your bank wire.

An email has been sent with this information.

Your order will be sent as soon as we receive payment.

If you have questions, comments or concerns, please contact our expert customer support team .

Back to orders

ORDER CONFIRMATION

01. Summary

02. Sign in

03. Address

04. Shipping

05. Payment

Your order on My Store is complete.

YOUR CHECK MUST INCLUDE:

- Payment amount, \$18.51
- Payable to the order of pradeep
- Mail to xyz
- Do not forget to include your order reference QGLDHGVZJ.
- An email has been sent to you with this information.
- Your order will be sent as soon as we receive your payment.
- If you have questions, comments or concerns, please contact our [customer service department](#).

Back to orders

WOMEN

DRESSES

T-SHIRTS

MY ACCOUNT

Welcome to your account, here you can manage all of your personal information and orders.

ORDER HISTORY AND DETAILS

MY WISHLISTS

MY CREDIT SLIPS

MY ADDRESSES

MY PERSONAL INFORMATION

Home

ORDER HISTORY

Here are the orders you've placed since your account was created.

Order reference	Date	Total price	Payment	Status	Invoice	
QGLDHGVZJ	07/08/2022	\$18.51	Payment by check	On backorder	PDF	Details > Reorder
PUGEWFTQ	07/08/2022	\$70.51	Bank wire	On backorder	PDF	Details > Reorder

Back to your account

Home

SHOPPING-CART : 06. Order Confirmation

Name	Detail	Type	Element
Order Confirmation: "Pay by bank wire "	Order Confirmation when selected "Pay by bank wire" Note: Need to find reference number to refer at "Order History" Page	form	<pre><div class="box"> <p class="cheque-indent"><strong class="dark">Your order on My Store is complete. </p> Please send us a bank wire with
- Amount \$70.51
- Name of account owner Pradeep Macharla
- Include these details xyz
- Bank name RTP
- Do not forget to insert your order reference PUGEWKFTO in the subject of your bank wire.
An email has been sent with this information.
Your order will be sent as soon as we receive payment.
If you have questions, comments or concerns, please contact our expert customer support team. . </div></pre>
Order Confirmation: "Pay by check "	Order Confirmation when selected "Pay by check" Note: Need to find reference number to refer at "Order History" Page	form	<pre><p class="alert alert-success">Your order on My Store is complete.</p> <div class="box order-confirmation"> <h3 class="page-subheading">Your check must include: </h3> - Payment amount. \$18.51
- Payable to the order of pradeep
- Mail to xyz
- Do not forget to include your order reference QGLDHGVZJ.
- An email has been sent to you with this information.
- Your order will be sent as soon as we receive your payment.
- If you have questions, comments or concerns, please contact our customer service department.. </div></pre>