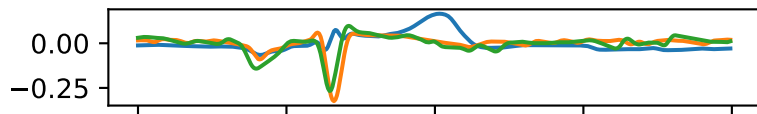
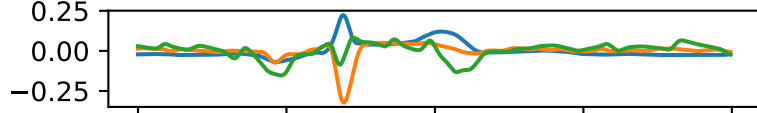


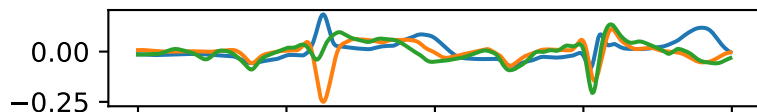
R-Peak 0, Outlier Factor: -0.975



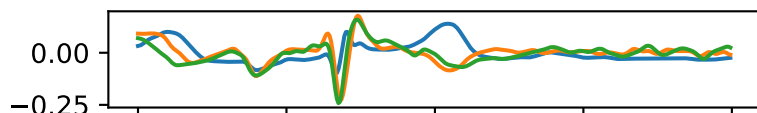
R-Peak 1, Outlier Factor: -0.975



R-Peak 2, Outlier Factor: -1.459



R-Peak 3, Outlier Factor: -1.092



R-Peak 5, Outlier Factor: -1.053

