The background is a light yellow grid pattern. At the top, there's a spiral binding. Various school supplies are scattered around: a pink ruler, two orange and pink binder clips, a red pushpin, a pink pencil with an eraser, a stack of books, several paper clips (yellow, orange, pink), and a pink pencil sharpener. There are also some yellow starburst shapes in the top right.

SOPHOMORE CAUCUS

SEPTEMBER MAGAZINE

BACK TO SCHOOL EDITION

TABLE OF CONTENTS:

- MEMBER APPLICATIONS
- TEACHER GUIDES
- PROGRAM CHANGE
- STUDY TIPS

MEMBER APPLICATIONS!!

DUE SEPTEMBER 15!!



MEMBER POSITIONS AVAILABLE



OUTREACH

FINANCE



INTERNALS

IT



GRAPHICS!!

EVENTS



OPPORTUNITIES



HOW TO APPLY

**CLICK OUR PROFILE AND
LOOK AT OUR BIO**



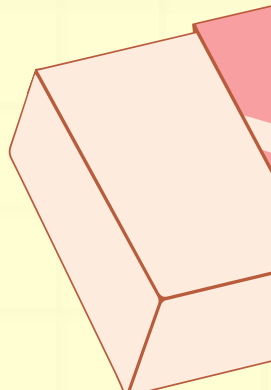


**CLICK OUR LINK TREE
AND THEN CLICK ON
“MEMBER
APPLICATIONS”**



TEACHER GUIDES!


FIND OUR TEACHER COURSE GUIDE
LINKED IN OUR BIO!



SCHEDULES ARE OUT!



GET TO KNOW YOUR NEW
CLASSMATES!!



THE DEADLINE TO REQUEST A PROGRAM
CHANGE IS SEPTEMBER 5, CHECK OUT THE
NEXT SLIDE ON INSTRUCTIONS TO DO SO

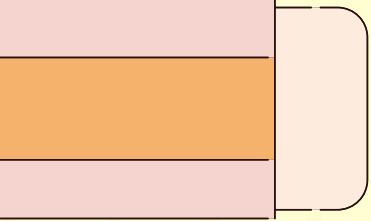


PROGRAM CHANGES!

DIRECTIONS ON HOW TO PROGRAM CHANGE




1).LOGIN TO TALOS




2).MAKE SURE YOU ARE IN THE 2022-
2023 SCHOOL YEAR, TERM 2



3).CLICK ON "PROGRAM MANAGEMENT
PORTAL" AND CLICK "CREATE CHANGE"
LOCATED ON THE RIGHT.



4).CLICK THE CORRESPONDING "DROP"
TO DROP A COURSE AND FIND THE
REQUESTED COURSE IN THE SEARCH
AREA IN THE LOWER LEFT AND CLICK
"ADD COURSE".





PROGRAM CHANGES!



KEEP IN MIND!

YOUR REQUEST WILL BE
DENIED IF YOUR REASONS
ARE PERSONAL

EX: TEACHERS,
INCONVENIENCES

PROGRAM OFFICE
PRIORITIZES
GRADUATION AND STUDY
ENDORSEMENT
REQUIREMENTS

YOU ONLY HAVE ONE
REQUEST

THE MORE ACTIONS YOU
REQUEST, THE LESS
LIKELY IT WILL BE
APPROVED.

PROGRAM CHANGE
REQUESTS ARE
EXCLUSIVELY
HANDLED THROUGH
TALOS. DO NOT EMAIL
ANYONE

LOOK @ MS. INGRAM'S EMAIL FOR MORE
INFORMATION!



STUDY TIPS!



PART 1

BLURTING METHOD

START BY READING
YOUR NOTES

WRITE DOWN KEY
POINTS YOU FORGOT,
AND FOCUS ON THESE
TOPICS.

WRITE AS MUCH
INFORMATION AS YOU
CAN ON THE TOPIC
WITHOUT THE NOTES.

FEYNMAN TECHNIQUE

CHOOSE YOUR TOPIC
AND STUDY IT.

TEACH WHAT YOU'VE
LEARNED TO SOMEONE
ELSE OR AN IMAGINARY
AUDIENCE.

HELPS DISCOVER THE GAPS
TO IDENTIFY AREAS YOU
NEED TO REVIEW AND
FOCUS ON THEM

STUDY TIPS!

PART 2

POMODORO TECHNIQUE

25 MINUTES OF
WORK



REPEAT

5 MINUTES OF
REST

*ADJUSTABLE

INTERLEAVING/ SPACE REPITITION



STUDY DIFF SUBJECTS
DURING A SESSION.
IT HELPS!

