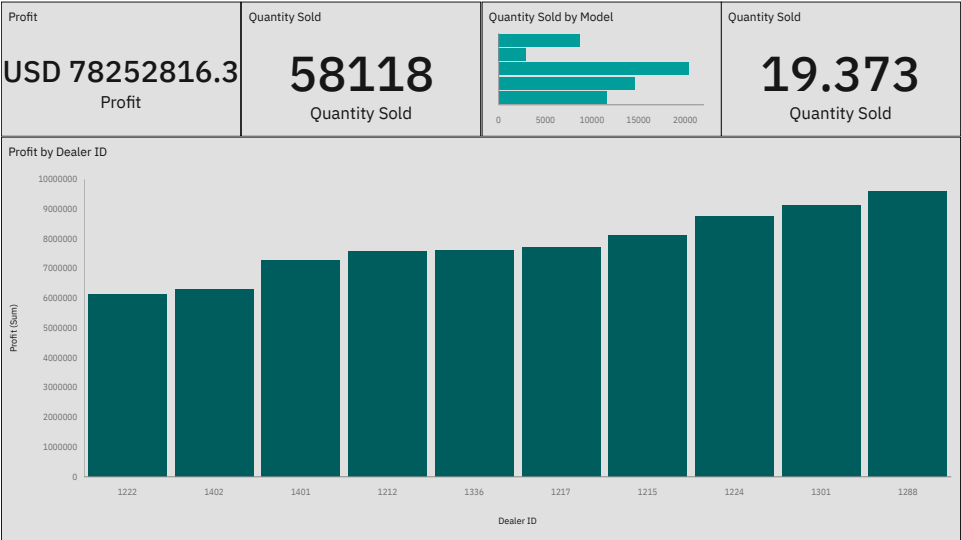
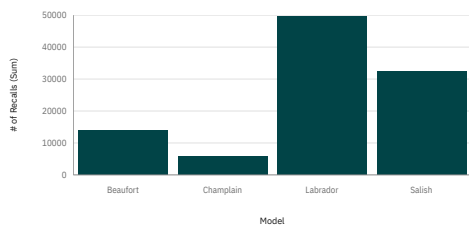


Sales

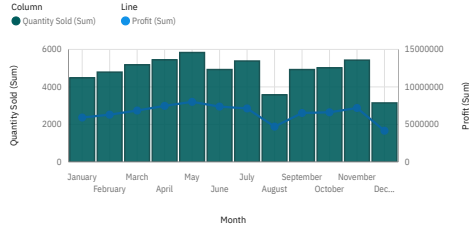


Service

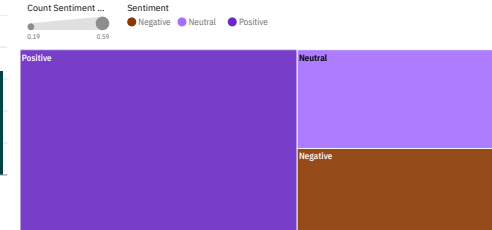
of Recalls by Model



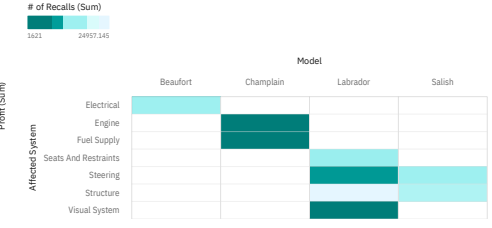
Profit and Quantity Sold by Month



1 Count Sentiment For Year for Sentiment hierarchy



2 # of Recalls by Affected System and Model



3

Filter(s) applied to the visualization(s):

Widget 1

Month Includes: January, February, March, April, May, June, July, August, September, October, November, December

Widget 2

Month Includes: January, February, March, April, May, June, July, August, September, October, November, December

Widget 3

Month Includes: January, February, March, April, May, June, July, August, September, October, November, December