

State

Batch No.

1 Jan 2024 - 31 Dec 2

APP
₹338

HON (MT)
8K

Total Batches
1K

SUPPLIER

Yield %

69%

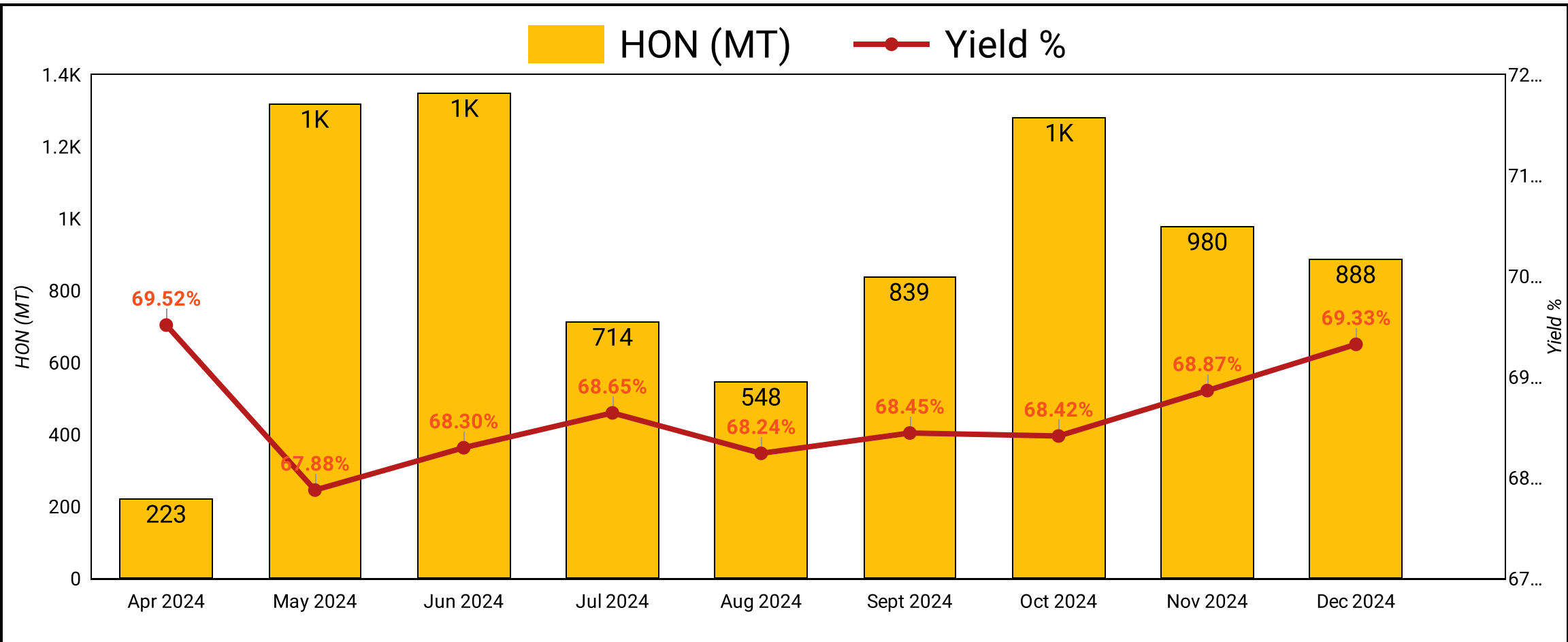
Avg CT

0132.62

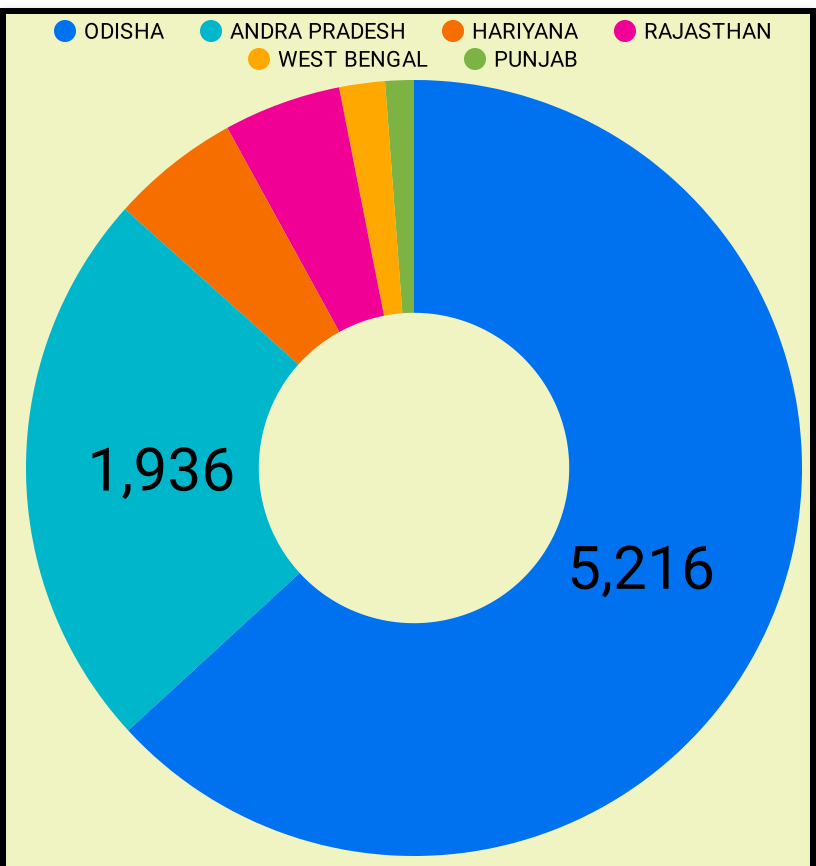
STATEWISE MONTHLY APP

State / Avg CT / APP / HON (MT)												
MONTH	WEST BENGAL			RAJASTHAN			PUNJAB			ODISHA		
	Avg CT	APP	HON (MT)	Avg CT	APP	HON (MT)	Avg CT	APP	HON (MT)	Avg CT	APP	HON (MT)
Apr 2024	-	-	-	-	-	-	-	-	-	61	303	16
May 2024	-	-	-	-	-	-	-	-	-	62	258	1K
Jun 2024	56	299	41	-	-	-	-	-	-	46	296	1K
Jul 2024	40	373	35	89	207	15	-	-	-	44	326	622
Aug 2024	52	261	41	45	248	107	46	224	4	50	254	200

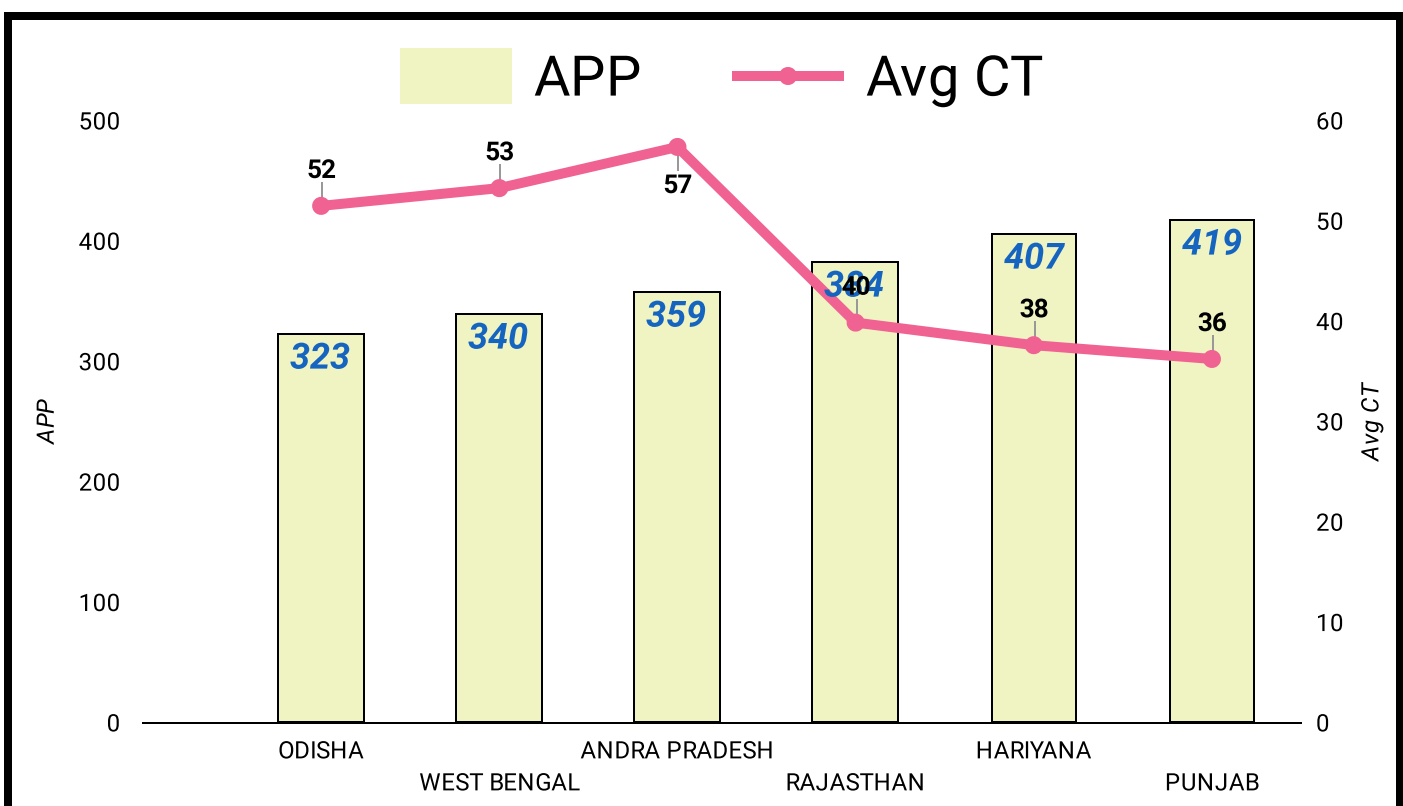
MoM RM QTY with HL Yield



STATE WISE HON (MT)



STATE WISE APP & CT



SUPPLIER RANKING - OCTOBER 2024

Weightage: 30% for Volume, 20% each for Yield, Prod Val & PnL / Kg

PARTY NAME	RANK ▲	HON QTY (Kg)	HL QTY (Kg)	YIELD	PROD VAL	P/L/ KG
GITANJALI TRADERS	1	168K	114K	67.8%	₹64.75M	₹27
A.K TRADERS (RJ)	2	111K	75K	67.73%	₹49.64M	₹35
HARIYANA AQUA FOOD (HR)	3	100K	70K	69.93%	₹42.43M	₹41
JAY LAXMI AQUA TRADERS (AP)	4	130K	88K	67.75%	₹45.68M	₹8
SAHOO AQUATICS	5	80K	55K	68.37%	₹31.16M	₹85
AJAY KUMAR PARIDA (AP)	6	145K	93K	64.4%	₹55.22M	₹(1)
AJAY KUMAR PARIDA	7	65K	44K	67.33%	₹24.06M	₹30
A.K TRADERS (HR)	8	54K	39K	71.57%	₹26.86M	₹29
MAA MANGALA ENTERPRISES	9	60K	41K	67.88%	₹20.21M	₹32
JAY LAXMIAQUA TRADERS (AP)	10	54K	37K	68.4%	₹19.68M	₹13
PS.R.KRISHNA (AP)	11	45K	30K	67.7%	₹15.57M	₹20
MAA SARAI TRADERS	12	34K	24K	69.09%	₹13.01M	₹35
GOPAL PATRA	13	27K	18K	67.63%	₹11.04M	₹50
HARIYANA AQUA FOOD (RJ)	14	27K	19K	69.05%	₹11.09M	₹41
CC AQUA (AP)	15	42K	28K	66.76%	₹14.21M	₹11