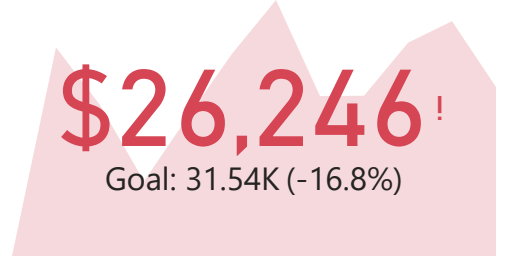




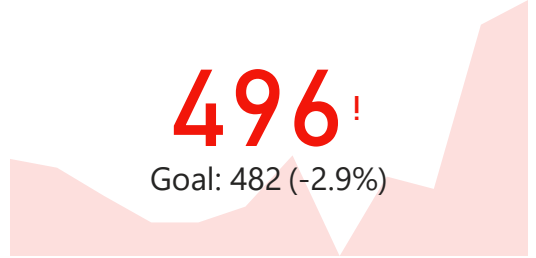
Current Month Transactions



Current Month Profits



Current Month Returns



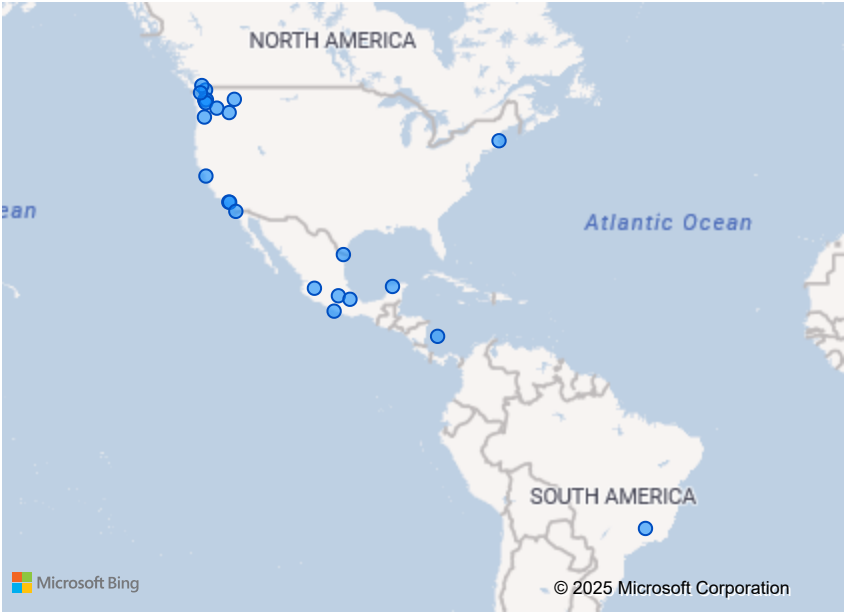
product_brand	Total Transactions	Total Profit	Profit Margin	Return Rate
Hermanos	2305	\$9,419	58.58%	0.02
Ebony	2275	\$8,898	59.76%	0.02
Tri-State	2244	\$8,728	58.96%	0.03
Tell Tale	2243	\$8,840	57.99%	0.02
High Top	2089	\$8,395	60.57%	0.02
Nationeel	1973	\$8,326	60.51%	0.03
Best Choice	1806	\$7,844	60.76%	0.02
Horatio	1802	\$7,583	58.23%	0.03
Fort West	1780	\$6,866	59.90%	0.02
Red Wing	1758	\$7,154	59.34%	0.02
Fast	1729	\$6,949	61.13%	0.03
Carrington	1716	\$6,680	59.49%	0.02
Sunset	1713	\$6,133	60.51%	0.02
Big Time	1632	\$6,684	60.27%	0.02
Cormorant	1631	\$6,888	61.46%	0.02
BBB Best	1560	\$5,801	62.01%	0.02
Golden	1555	\$5,828	58.84%	0.02
High Quality	1550	\$7,093	59.77%	0.03
Denny	1538	\$6,866	57.94%	0.02
Super	1537	\$5,919	60.55%	0.02
Imagine	1519	\$6,823	61.58%	0.03
PigTail	1517	\$5,090	60.78%	0.02
Plato	1488	\$5,832	63.53%	0.02
Landslide	1379	\$4,485	58.66%	0.02
CDR	1292	\$5,102	58.91%	0.03
Better	1202	\$3,987	61.09%	0.02
Pleasant	1124	\$4,359	60.20%	0.02
Total	49232	\$1,94,962	59.95%	0.02

Select all


Canada

Mexico

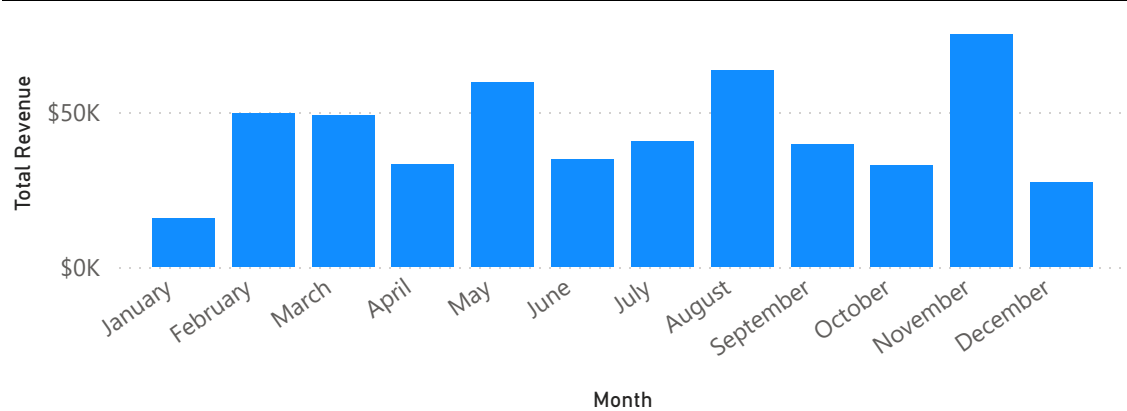
USA



Store Country



Weekly Revenue Trending



Revenue vs Target

