

A PROJECT REPORT ON
QnA - Doubt Solving Forum

By

Mahammadayan Shaikh (CE124) (18CEUOG004)

B. Tech CE Semester - VI
Subject : Object Oriented Software Engineering

Guided By:

Prof. Mrudang T. Mehta
Associate Professor
Dept. Of Computer
Engineering

Prof. Jatayu H. Baxi
Assistant Professor
Dept. Of Computer
Engineering



Faculty of Technology
Department of Computer Engineering
Dharm Singh Desai University



**Faculty of Technology
Department of Computer Engineering
Dharmsinh Desai University**

CERTIFICATE

This is to certify that the practical / term work carried out in the subject of
Object Oriented Software Engineering and recorded in this journal is
the bonafide work of

Mahammadayan Shaikh (CE124) (18CEUOG004)

of B.Tech semester **VI** in the branch of **Computer Engineering** during the
academic year **2020-2021**.

Prof. Mrudang T. Mehta,
Associate Professor,
Dept. of Computer
Engg.,
Faculty of Technology,
Dharmsinh Desai
University, Nadiad

Prof. Jatayu H. Baxi,
Assistant Professor,
Dept. of Computer
Engg.,
Faculty of Technology,
Dharmsinh Desai
University, Nadiad

Dr. C. K. Bhensdadia,
Head,
Dept. of Computer
Engg.,
Faculty of Technology,
Dharmsinh Desai
University, Nadiad

Table Of Contents

Abstract	4
Purpose	4
Scope	4
Introduction	5
Brief Introduction	5
Technology/Platform/Tools used	5
Software Requirements Specification - SRS	6
Functional Requirements	6
Design	10
Use Case Diagram	10
Class Diagram	10
State Diagram	11
ER Diagram	11
Activity Diagram	12
Sequence Diagram	13
Collaboration Diagram	13
Component Diagram	13
Deployment Diagram	14
Package Diagram	15
Data Dictionary	15
Implementation Detail	18
Modules	18
Function prototypes which implements major functionality	19
Testing	20
Screenshots	22
New Question	23
Conclusion	27
Limitation and Future Extensions	28
Limitations	28
Functionalities not implemented	28
Possible future extensions	28
Bibliography	29

Abstract

This Doubt Solving forum is a web application for persons related to the CSE field. It provides a platform to users to ask their doubts regarding technical questions, technical issues or errors. Users can post their questions and other users who know the answer can post the answers. In this manner, this application provides a smooth way for getting solutions of their questions and makes debugging easy.

Purpose

The purpose of this document is to collect and present ideas, requirements & analysis done in order to develop this system. This document provides a detailed overview of the system, details of the functionalities provided to users, target audience of the system and their user interfaces.

Scope

The scope of the system is providing a handy web application to users for doubt solving. Any user with a registered account on the system can use the functionalities & get benefits of the provided features.

Introduction

- Brief Introduction

The doubt solving forum is a web application which reduces the time for debugging errors by providing a user friendly way of doubt solving. This application works around end users. Users can register themselves to the system and then they can get benefits of all features after successful login. Users can post the questions, post answers of the questions asked by other users, upvote the answer if they find it useful, downvote the answer if the answer is not useful or wrong, post the feedback regarding the application to the admin.

- Technology/Platform/Tools used

Technology :

- Dot net core framework
- SQL Server database.
- Javascript
- Bootstrap

Platform :

- Windows

Tools :

- Visual Studio

Software Requirements Specification - SRS

Total 2 types of users are there in system:

1. User
2. Admin

Functional Requirements

R1 Manage User Accounts

R 1.1 Create User Account

Description :- New User can create his/her account on the system.

Input :- User's information : Email Id & Password.

Output :- Confirmation message regarding successful account creation.

R 1.2 Manage Login

Description :- Registered users can login to the system through their credentials.

Input :- User's credentials : Email Id & Password.

Output :- Redirect to home page on successful login. Error message in case of error.

R 1.3 Forgot Password

Description :- User can reset his/her password using this functionality.

Input :- User's Email-Id.

Output :- Reset password link to be sent to user via mail.

R 1.4 Delete Account.

Description :- User can delete his/her account.

Input :- User selection.

Output :- Success message regarding deletion of account .

R2 Manage Questions

R 2.1 Ask Questions

Description :- User can ask question or doubt regarding their issues or errors.

Input :- User's Question.

Output :- Confirmation message regarding posting of question.

R 2.2 Search Questions.

Description :- User can search for a question containing particular keywords

Input :- Search String.

Output :- Result of search query.

R 2.3 View My Questions.

Description :- User can view the list of questions which are posted by him/her.

Input :- User selection.

Output :- List of questions posted by user.

R 2.4 Edit Questions.

Description :- User can edit the question posted by him

Input :- Updated details of the question.

Output :- Confirmation message regarding updation.

R3 Manage Answers

R 3.1 Post answers.

Description :- User can post answers to the questions posted by other users.

Input :- Answer of the question.

Output :- Confirmation message regarding posting of answer.

R 3.2 Edit Answers.

Description :- User can edit the answer posted by him

Input :- Updated details of the answer.

Output :- Confirmation message regarding updation.

R 3.2 Up-vote or down-vote answer.

Description :- User can up-vote or down-vote the answer posted by other users

Input :- User Selection.

Output :- Confirmation regarding the action performed.

R 4 Give Feedback.

Description :- User can give feedbacks about the system to the admin.

Input :- Feedback message.

Output :- Confirmation message regarding posting of feedback.

R 5 Manage Admin Panel.

R 5.1 View statistical data.

Description :- Admin can view statistical data of the application like total users, total questions, total answers.

Input :- User selection.

Output :- Statistical data of the application.

R 5.2 View Feedbacks.

Description :- Admin can view feedbacks given by users.

Input :- User Selection.

Output :- Feedbacks given by user.

R 5.3 Block/Unblock user.

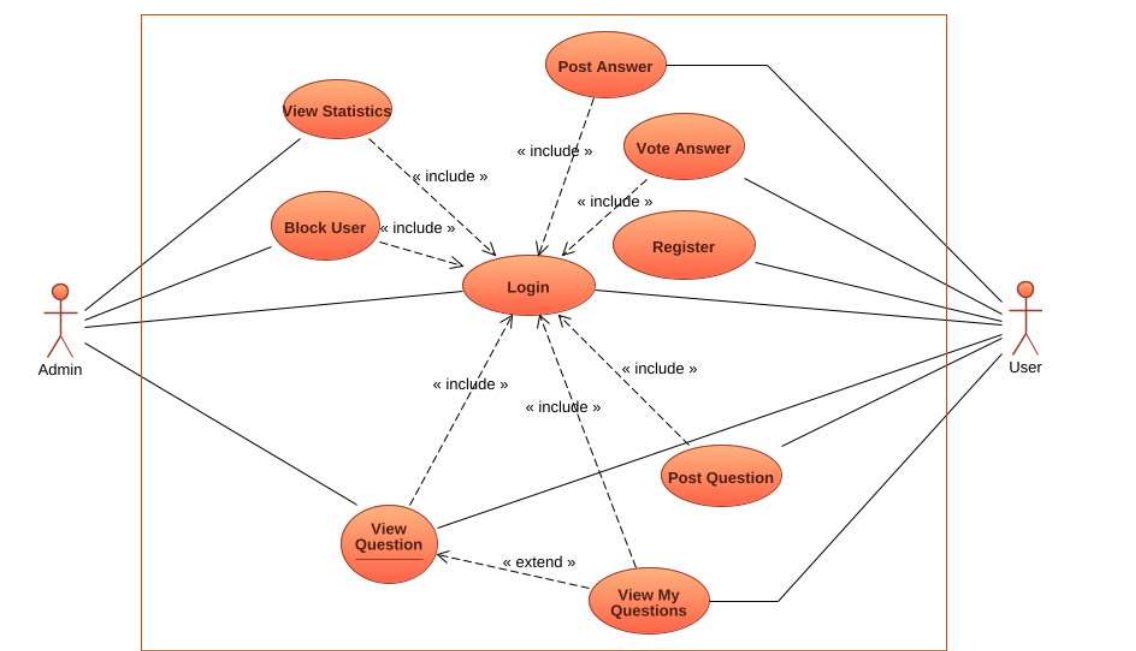
Description :- Admin can block/unblock a particular user.

Input :- User selection.

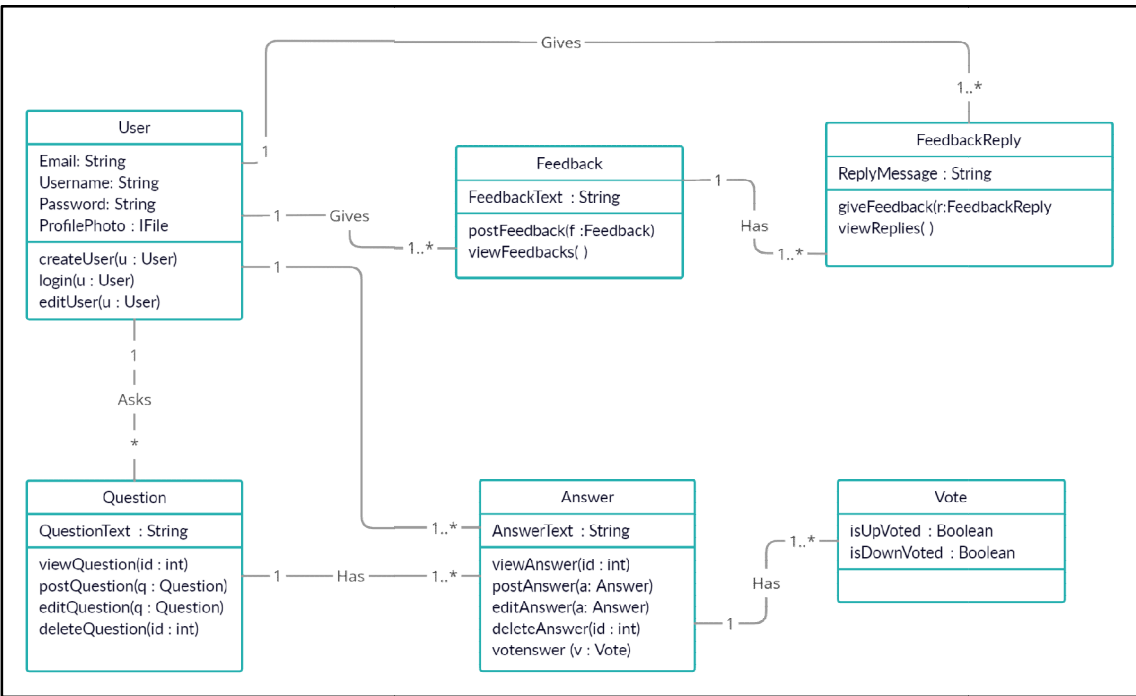
Output :- Updated list of users after performing requested action.

Design

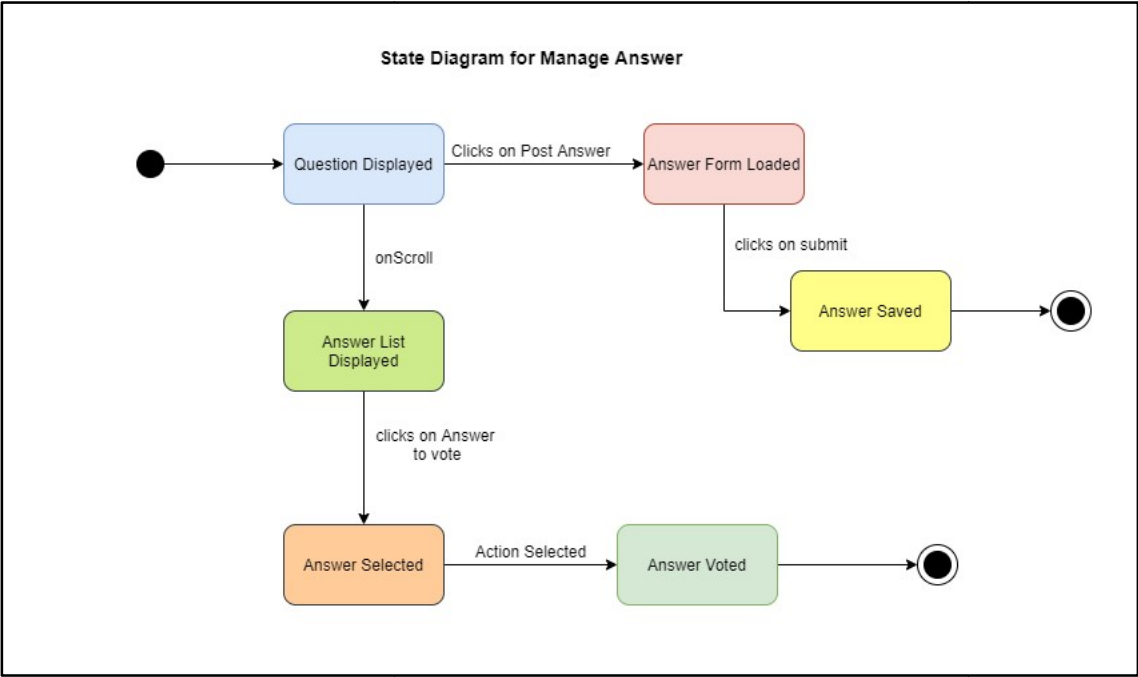
Use Case Diagram



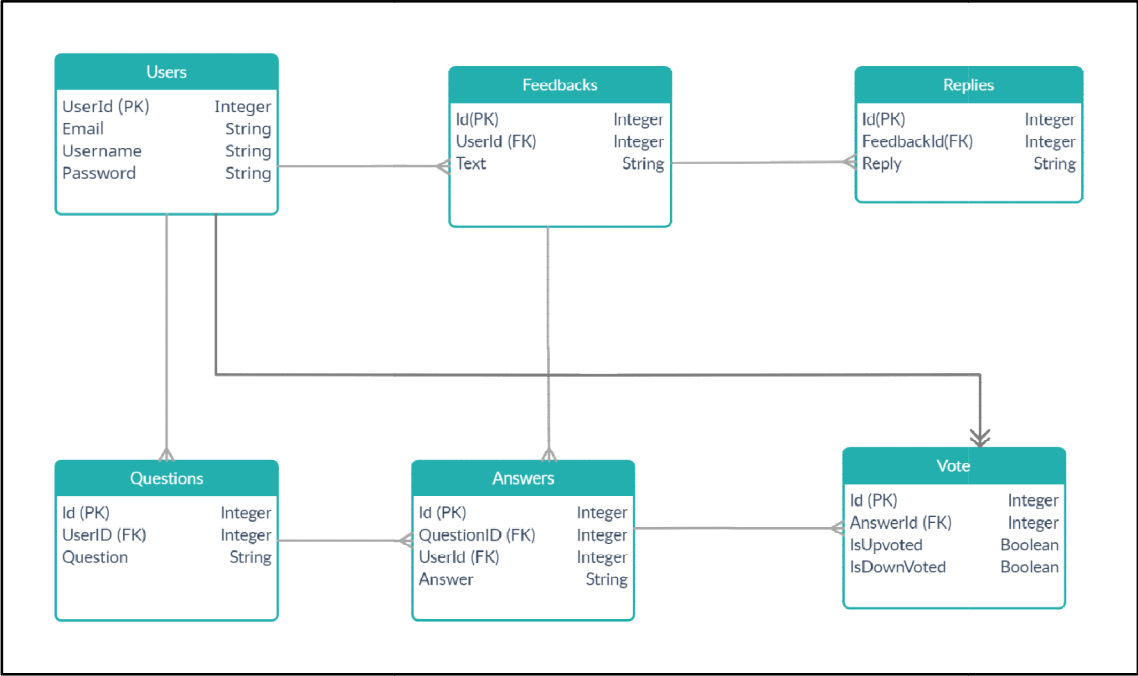
Class Diagram



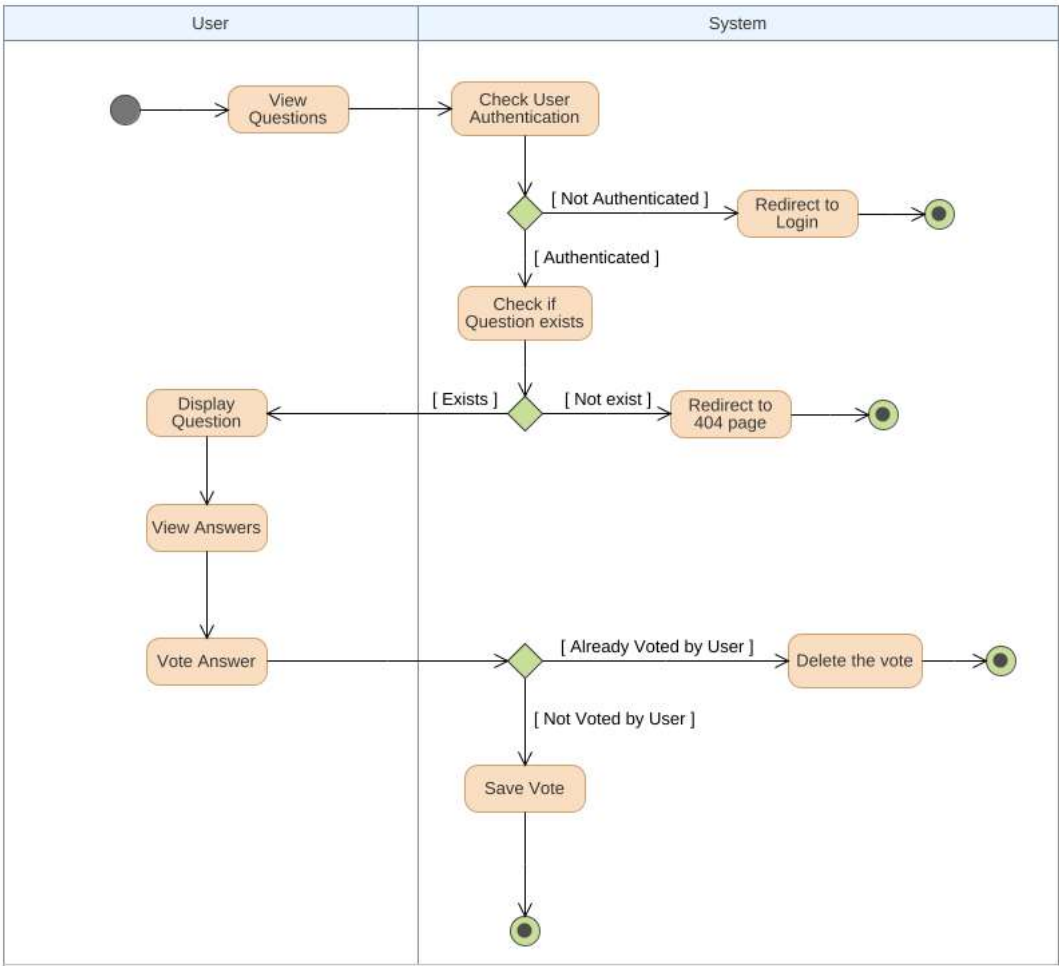
State Diagram



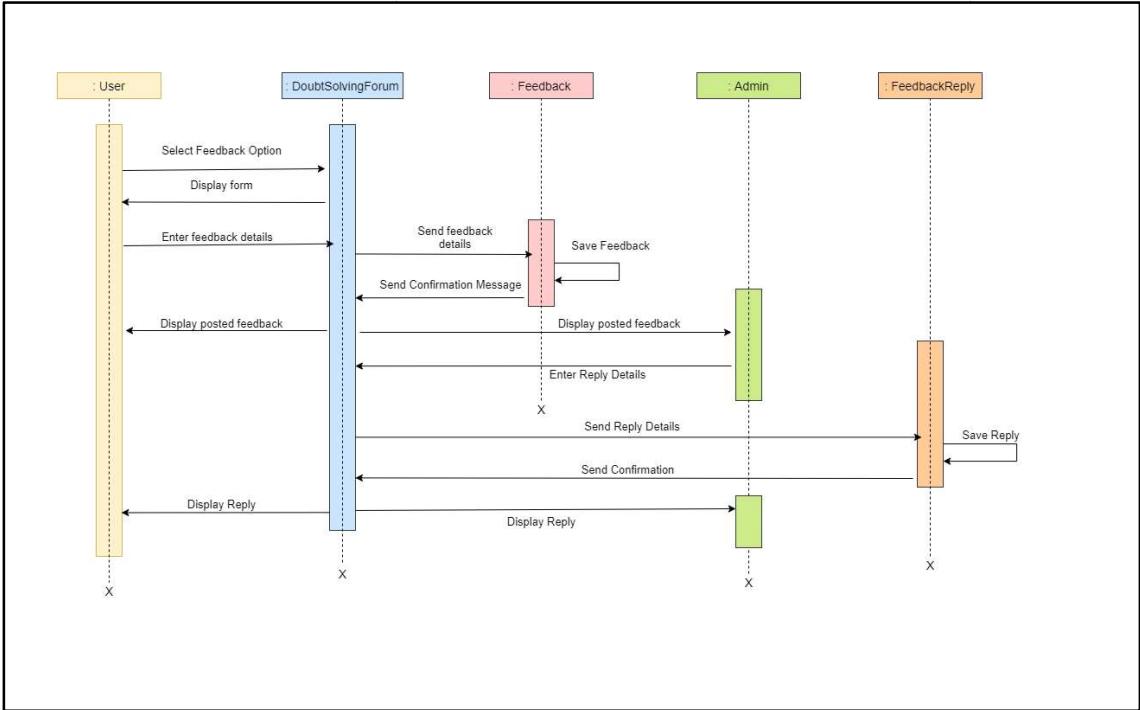
ER Diagram



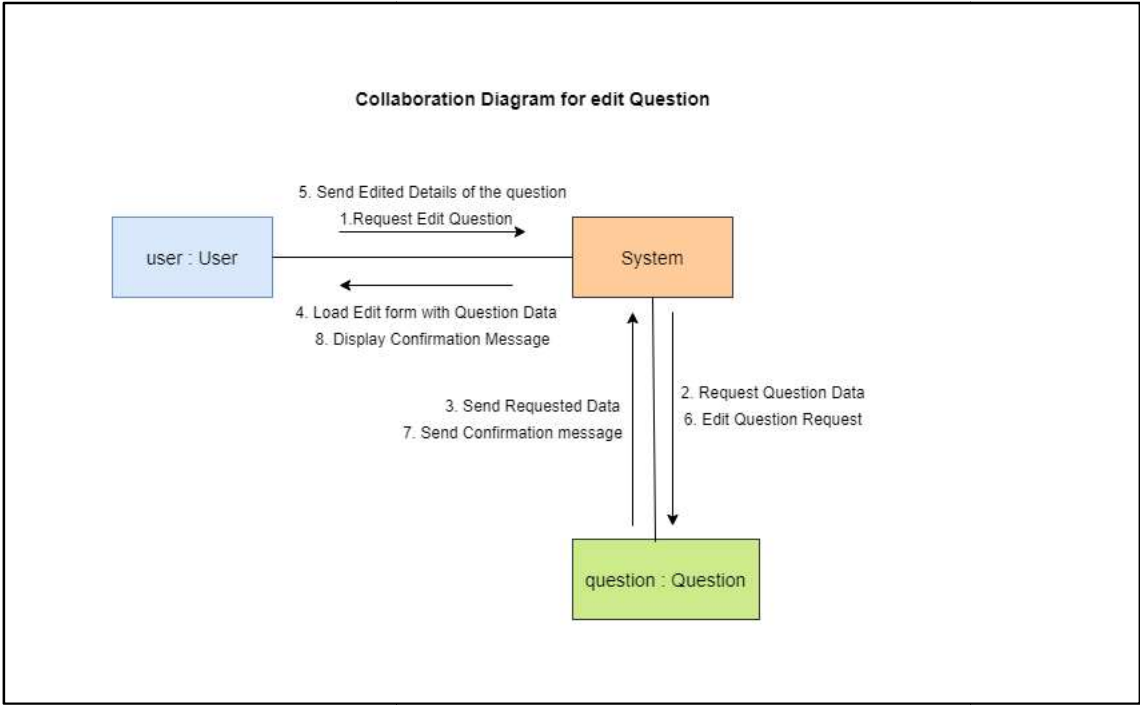
Activity Diagram



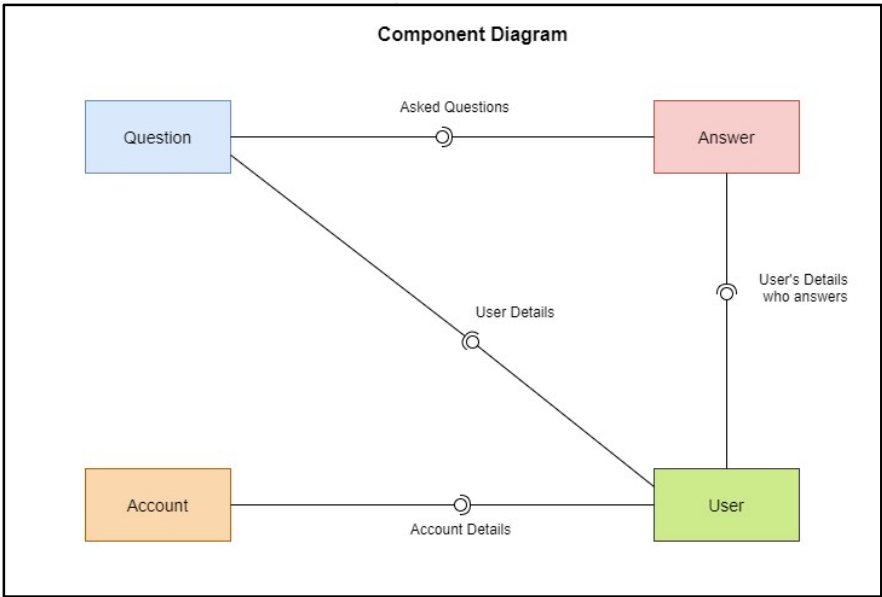
Sequence Diagram



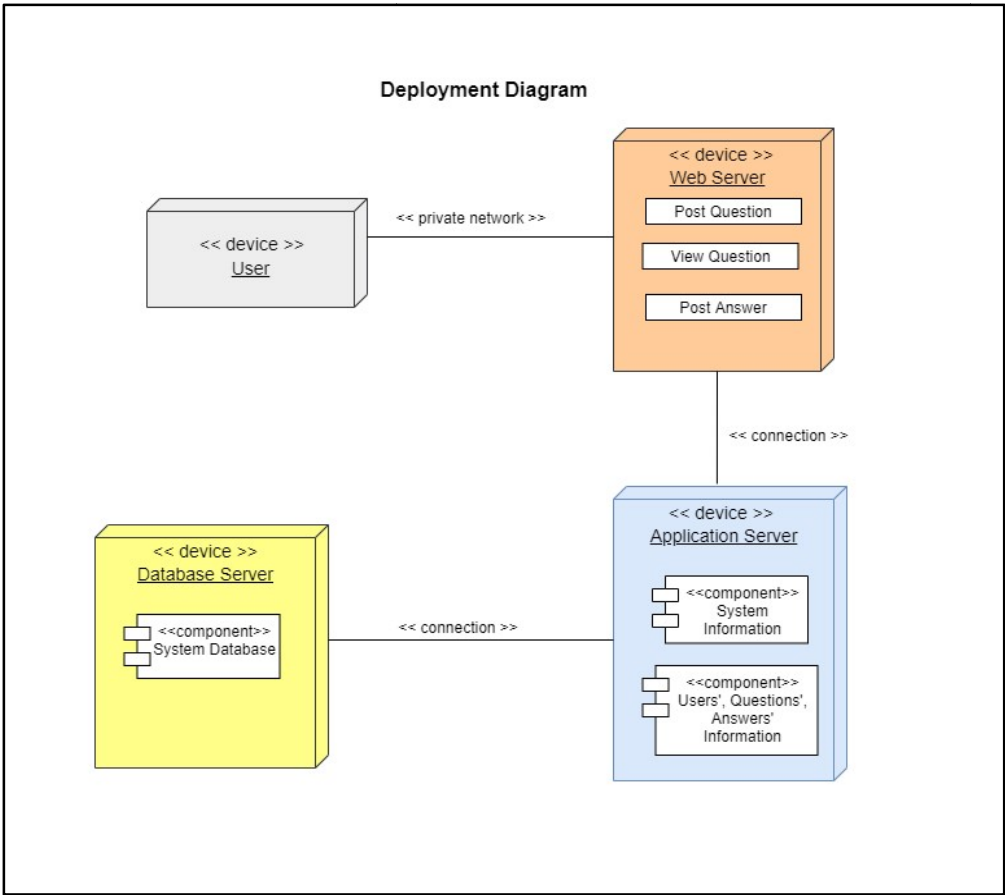
Collaboration Diagram



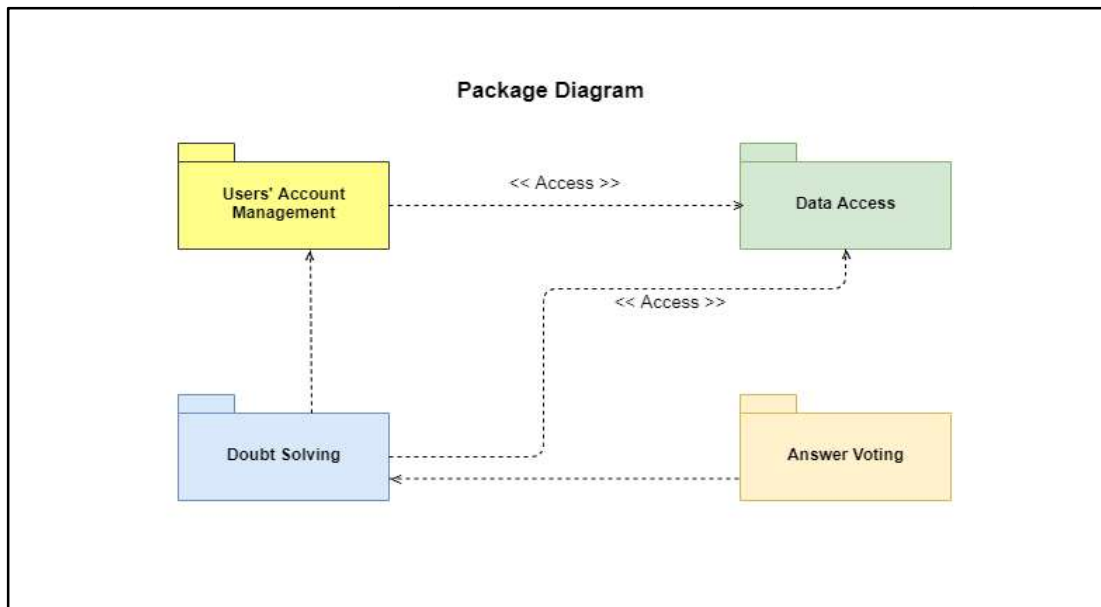
Component Diagram



Deployment Diagram



Package Diagram



Data Dictionary

1. User

No	Field name	Data type	Required	Unique	PK / FK	Ref. Table
1	UserId	string	true	true	PK	-
2	Email	string	true	true	-	-
3	Username	string	true	false	-	-
4	Password	string	true	false	-	-

2. Question

No	Field name	Data type	Required	Unique	PK / FK	Ref. Table
1	QuestionId	int	true	true	PK	-
2	UserId	string	true	false	FK	User

3	QuestionText	string	true	false	-	-
---	--------------	--------	------	-------	---	---

3. Answer

No	Field name	Data type	Required	Unique	PK / FK	Ref. Table
1	AnswerId	int	true	true	PK	-
2	UserId	string	true	false	FK	User
3	QuestionId	string	true	true	-	-
4	AnswerText	string	false	false	-	-

4. Vote

No	Field name	Data type	Required	Unique	PK / FK	Ref. Table
1	Id	int	true	true	PK	-
2	UserId	string	true	false	FK	User
3	AnswerId	int	true	false	FK	Answer
4	IsUpVoted	boolean	false	false	-	-
5	IsDownVoted	boolean	false	false	-	-

5. Feedback

No	Field name	Data type	Required	Unique	PK / FK	Ref. Table
1	Id	int	true	true	PK	-
2	UserId	string	true	false	FK	User
3	Text	string	true	false	-	-

6. FeedbackReply

No	Field name	Data type	Required	Unique	PK / FK	Ref. Table
1	Id	int	true	true	PK	-
2	Feedback	int	true	false	FK	Feedback
3	Text	string	true	false	-	-

Implementation Detail

Modules

Total modules :- 4

1. Account Module :-

This module manages operations related to users' accounts like login, signup and forgot password. Existing users can login to the system by providing their email-id and password. New users can create their account by providing the required details. If any user forgot a password then he/she can reset it using the forgot password. Admin can view statistical data and list of users of the system.

2. Question Module :-

This module manages operations related to questions. Users can post new questions. They can view a list of questions added by other users, questions added by the user himself/herself. They can update & delete their questions as well.

3. Answer Module :-

This module manages all answer related operations. Users can post answers of questions posted by others. They can view a list of all answers posted by other users for a particular question. Users can edit and delete their answers, too. Users can up-vote or down-vote the answer given by other users.

4. Feedback Module :-

This module manages all feedback related operations. Users can post the feedback regarding the system to admin. Admin can reply back to the feedbacks given by users.

Function prototypes which implements major functionality

- Function prototypes of Question Module

- Question Add(Question question);
- Question GetQuestion(int id);
- IList<Question> GetQuestions();
- Question Update(Question question);
- Question Delete(int id);

- Function prototypes of Answer Module

- IEnumerable<Answer> GetAnswers();
- Answer Add(Answer answer);
- IEnumerable<Answer> GetAnswers(int qid);
- Answer GetAnswer(int id);
- void DeleteAnswer(int id);
- Answer Update(Answer answer);
- Vote VoteAnswer(Vote vote);
- void DeleteVoteByUserId(string userId);
- IEnumerable<Vote> GetVotes();

- Function prototypes of Feedback Module

- Feedback Add(Feedback feedback);
- IEnumerable<Feedback> GetFeedbacks();
- FeedbackReply PostReply(FeedbackReply feedbackReply);

Testing

Unit testing of each module was done after successfully completing the module. Each module was tested individually before integrating them with the whole system.

After integrating each module with the system, integration testing was done in order to check if modules are working properly together.

After completing all integrations, black-box testing of the whole system was carried out to ensure the system works in a correct manner.

Black box testing of Major functions of the system

1. Log in to the system.

Case 1 : Invalid Username or password entered by the user.

Output : Error message on the screen saying "Invalid credentials"

Case 2 : Valid credentials.

Output : The user is redirected to the Dashboard page.

2. Register to system

Case 1 : Username already exists.

Output : Error message on the screen saying "Username is taken"

Case 2 : Unique username is provided by the user.

Output : User registered successfully.

3. Edit Question.

Case 1 : User is not logged in.

Output : Redirected to the login page with error message "Please login..!".

Case 2 : Provided question ID in url not exists at all.

Output : 404 Error page displayed.

Case 3 : Question is not posted by the logged in user.

Output : Access Denied page displayed.

Case 4 : Question Id is correct & it is posted by a logged in user.

Output : Edit question form is displayed loaded with question details.

4. Vote Answer.

Case 1 : User has already given a vote to the answer.

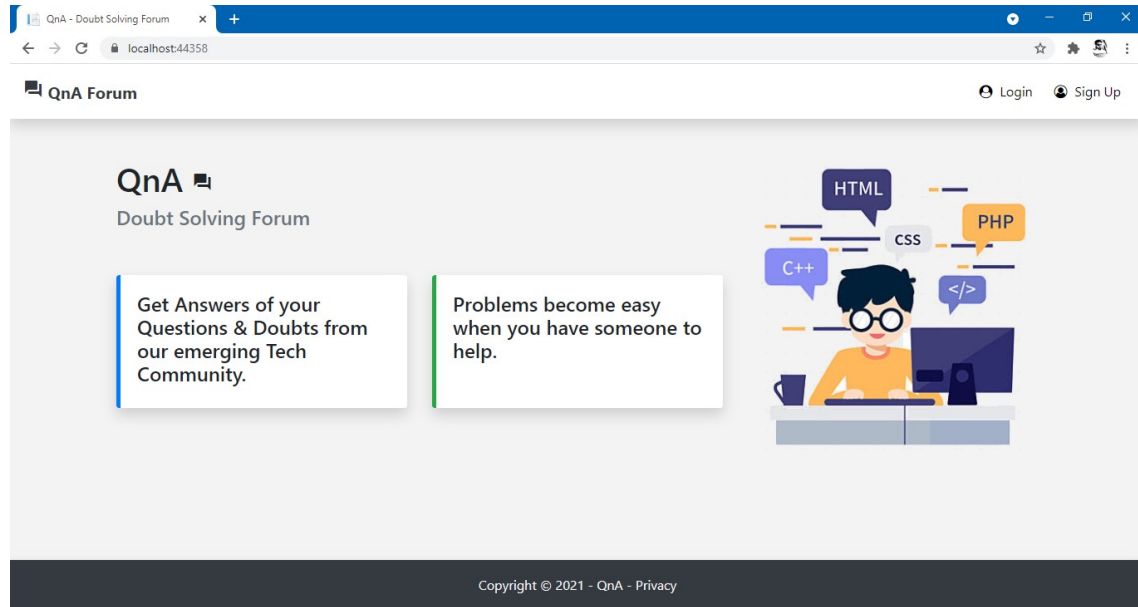
Output : User's vote is cancelled successfully.

Case 2 : User has voted for the first time.

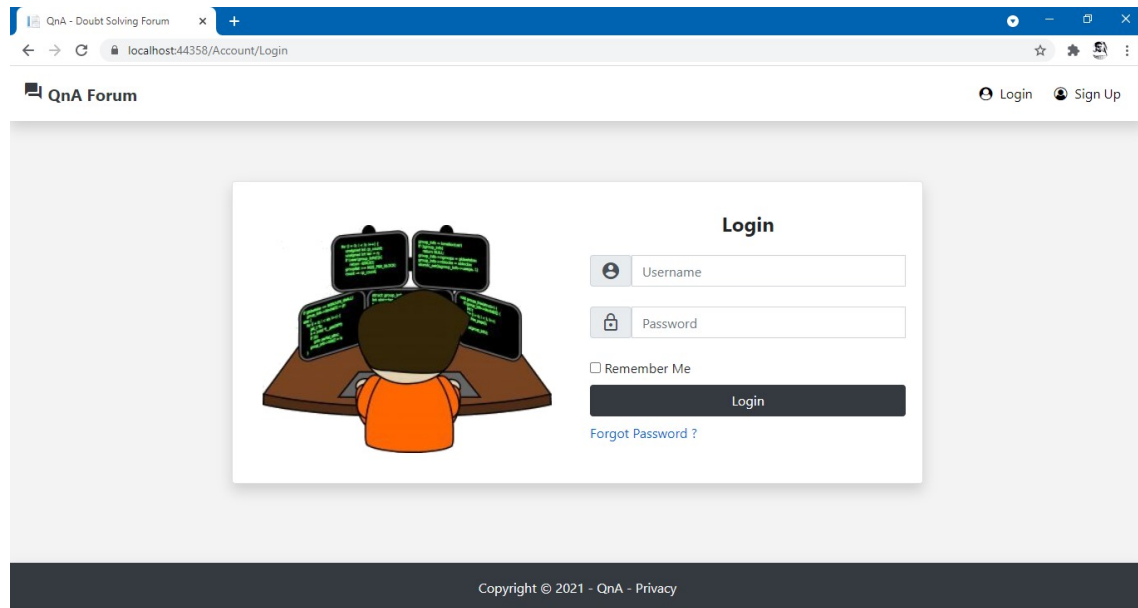
Output : User's vote is saved and vote count to answer is modified.

Screenshots

1. Home Page



2. Login



3. New Question

The screenshot shows the 'Ask Question' form in a web browser. The browser's address bar displays 'localhost:44358/Question/NewQuestion'. The page has a navigation bar with 'QnA Forum', 'Home', 'My Questions', 'Feedbacks', a search bar, and a 'Logout' button. The form itself has a title field containing '\$(document).ready not Working' and a description field containing a paragraph about jQuery and WebMethods, followed by a code block for an ASP.NET ContentPlaceHolder and a JavaScript script tag.

Ask Question

Title

\$(document).ready not Working

Description

B I H

I am trying to run **jQuery** and **WebMethods** with ASP.NET; I have added a **ScriptManager** to the master page, and a content on the content page

```
<asp:Content ID="ch" ContentPlaceHolderID="cHead" runat="server">

<script language="javascript" type="text/javascript">
```

4. Question List

The screenshot shows the 'All Questions' list in a web browser. The browser's address bar displays 'localhost:44358/question/list'. The page has a navigation bar with 'QnA Forum', 'Home', 'My Questions', 'Feedbacks', a search bar, and a 'Logout' button. The list contains three questions, each with a title, number of answers, and the user who asked it. The first question is highlighted in grey.

All Questions

[Ask a Question](#)

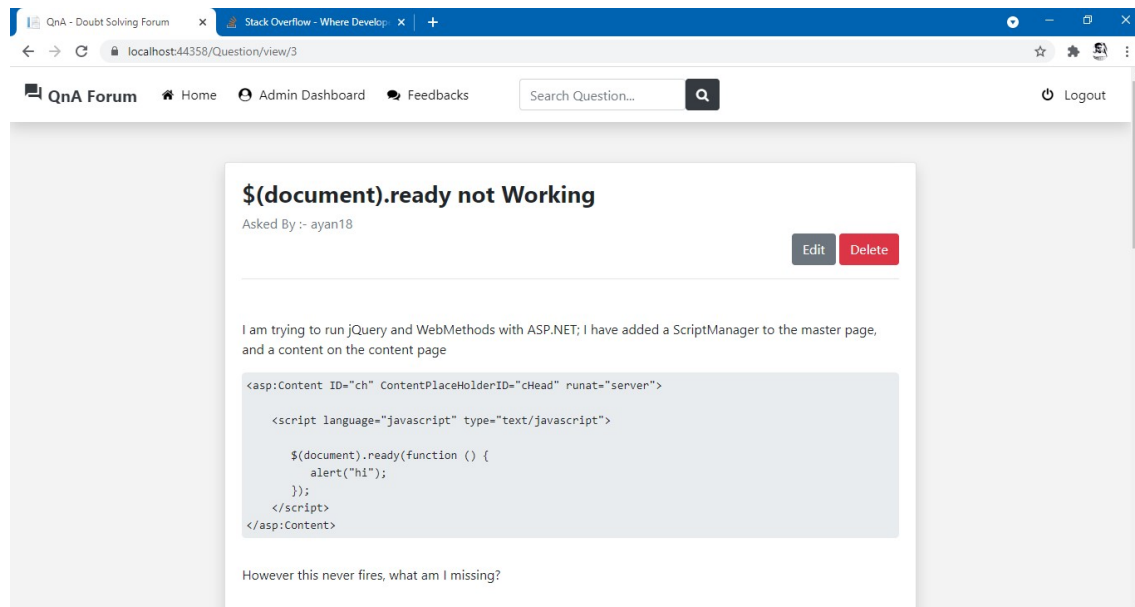
\$(document).ready not Working
2 Answers
Asked By :- ayan18

Difference between function with returned type pointer and function pointer
0 Answers
Asked By :- ayan18

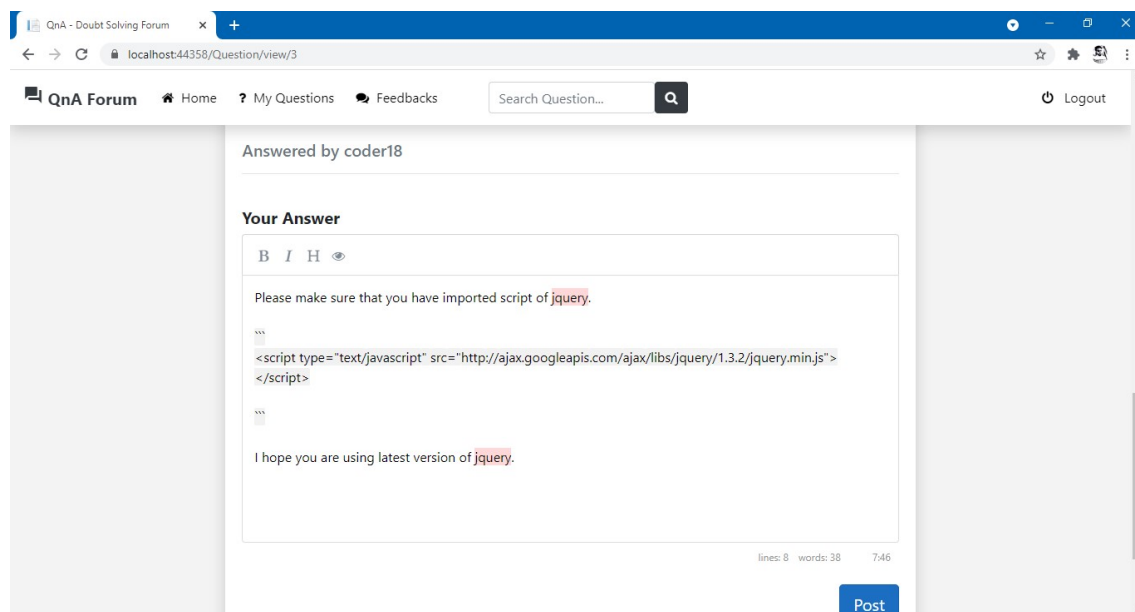
Github's markdown API and Javascript
0 Answers
Asked By :- ayan18

<https://localhost:44358/Question/view/3>

5. View Question



6. Post Answer



7. Answers' List

2 Answers

Please make sure that you have imported script of jquery.

```
<script type="text/javascript" src="http://ajax.googleapis.com/ajax/libs/jquery/1.3.2/jquery.mi
```

I hope you are using latest version of jquery.

[Edit Answer](#) | [Delete Answer](#)

Answered by coder18

Make sure you have placed script tag correctly.

-1 This is correct Way :-

```
<script type="text/javascript" src="//ajax.googleapis.com/ajax/libs/jquery/1.9.1/jquery.js"></s
```

This is Incorrect way :-

8. Admin Dashboard

Admin Dashboard

TOTAL USERS 2

TOTAL QUESTIONS 4

TOTAL ANSWERS 2

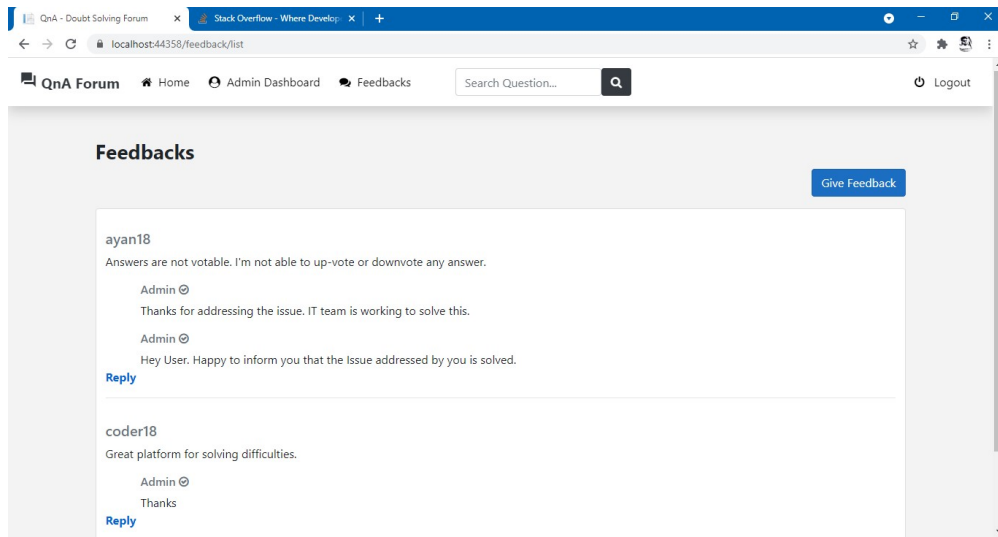
TOTAL VOTES 3

Users' Details

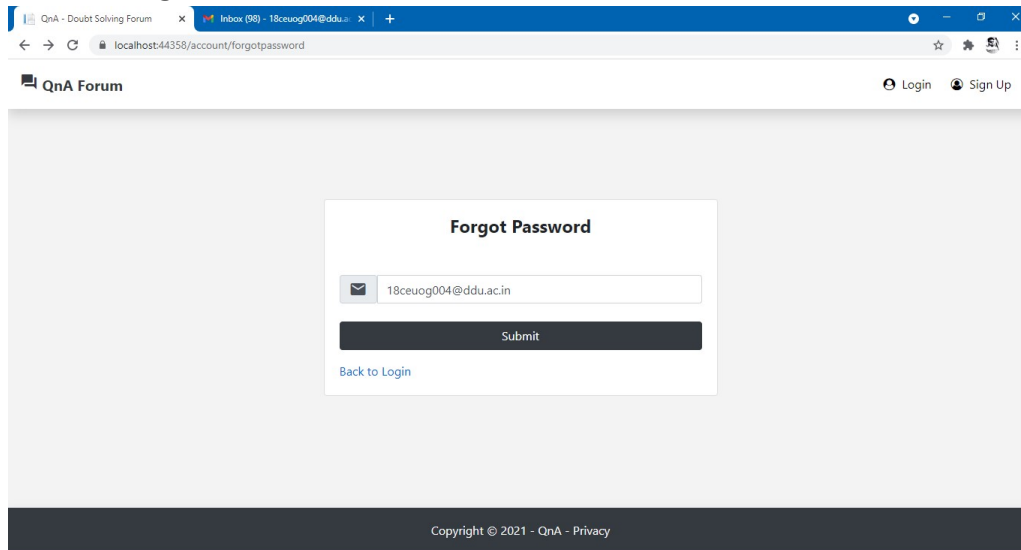
#	User	Posted Questions	Answers	
1	ayan18	4	0	
2	coder18	0	2	

Copyright © 2021 - QnA - Privacy

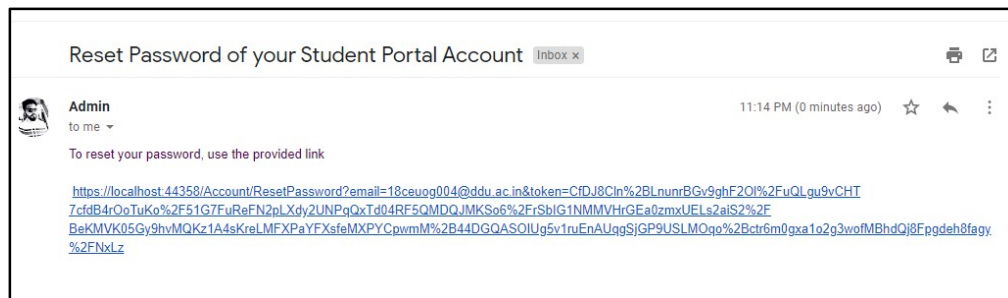
9. Feedbacks



10. Forgot Password



11. Password reset Link Received via mail



Conclusion

Functionalities implemented successfully :-

- Login by user
- Registration by user
- Post Question
- View Questions asked by other users
- Edit users' own Questions
- Delete users' own Question
- View Answers of questions
- Up-vote/Down-vote answer
- Edit users' own Answers
- Delete users' own Answers.
- Give Feedback
- Reply to feedback by Admin
- View Statistical data by Admin
- Logout from the system

Limitation and Future Extensions

- **Limitations**

- Questions can't be searched using categories.
- Reply on feedback can only be given by Admin.

- **Functionalities not implemented**

- Block the user by Admin.

- **Possible future extensions**

- Provide the option of attaching categories or labels with questions so that other users can easily search the answers of similar questions by providing the category names.

Bibliography

To build this project we have taken references from following websites,

- Framework used for development :-
<https://docs.microsoft.com/en-us/dotnet/fundamentals/>
- CSS framework for frontend designing :-
<https://getbootstrap.com/>
- For markdown editor :-
<https://github.com/sparksuite/simplemde-markdown-editor>