




	Zygosity state 	V allele 	IQR range 
1	1	V1-2*02	1:0.997
2	1	V1-2*04	1:1
3	1	V1-2*06	0.993:0.993
4	2	V1-2*02;V1-2*04	0.842:0.719;0.276:0.163
5	2	V1-2*02;V1-2*05	0.842:0.719;0.088:0.038
6	2	V1-2*02;V1-2*06	0.842:0.719;0.733:0.483
7	2	V1-2*02;V1-2*07	0.842:0.719;0.469:0.469
8	2	V1-2*04;V1-2*05	0.276:0.163;0.088:0.038
9	2	V1-2*04;V1-2*06	0.276:0.163;0.733:0.483
10	2	V1-2*05;V1-2*06	0.088:0.038;0.733:0.483

Showing 1 to 10 of 14 entries

Previous

1

2

Next