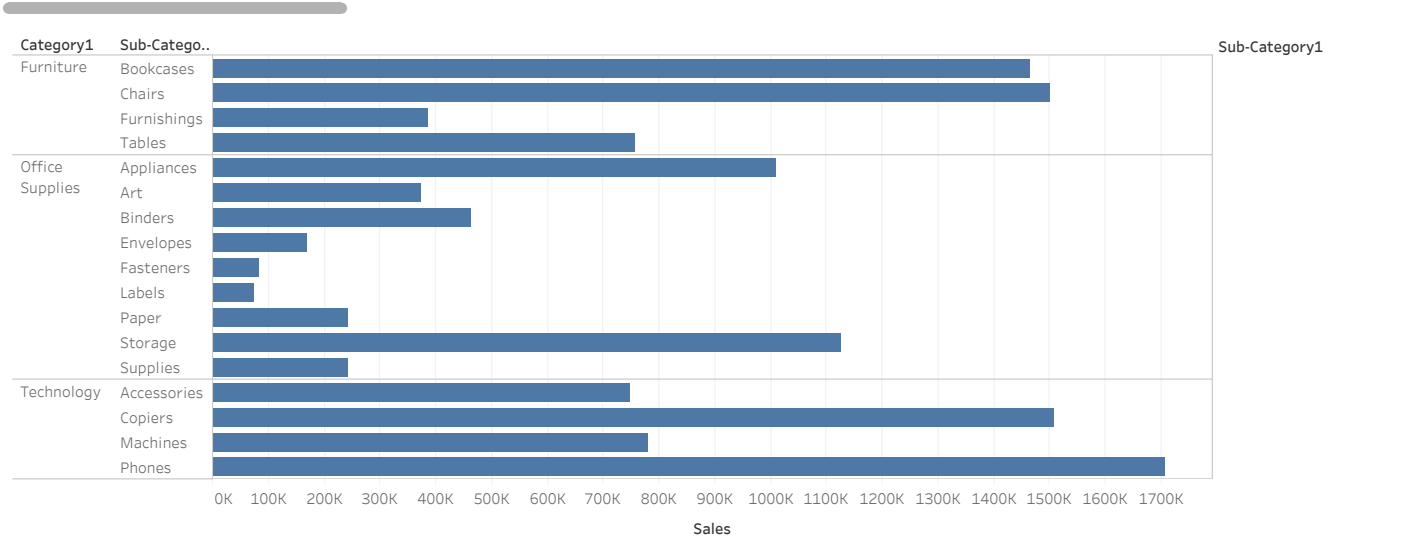


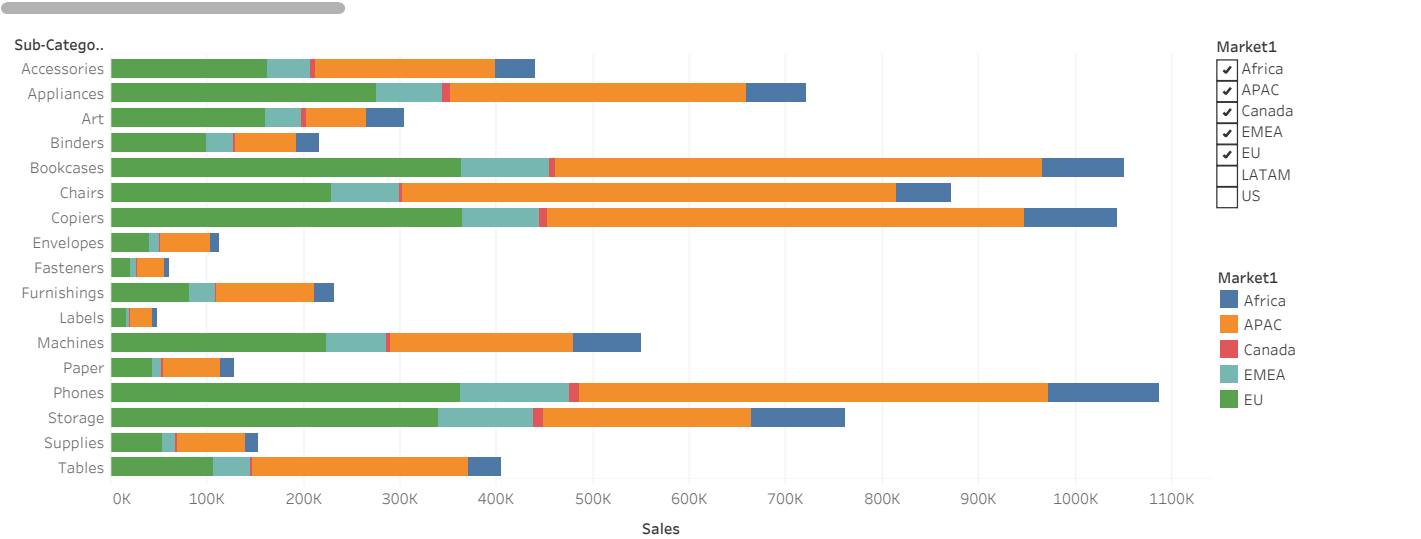
Tableau_Story

Interactive Filter	sales by subcategory & market	Datasource Filter	Record Level Filter	Where Filter	Granularity	String Function	Split Function
--------------------	-------------------------------	-------------------	---------------------	--------------	-------------	-----------------	----------------



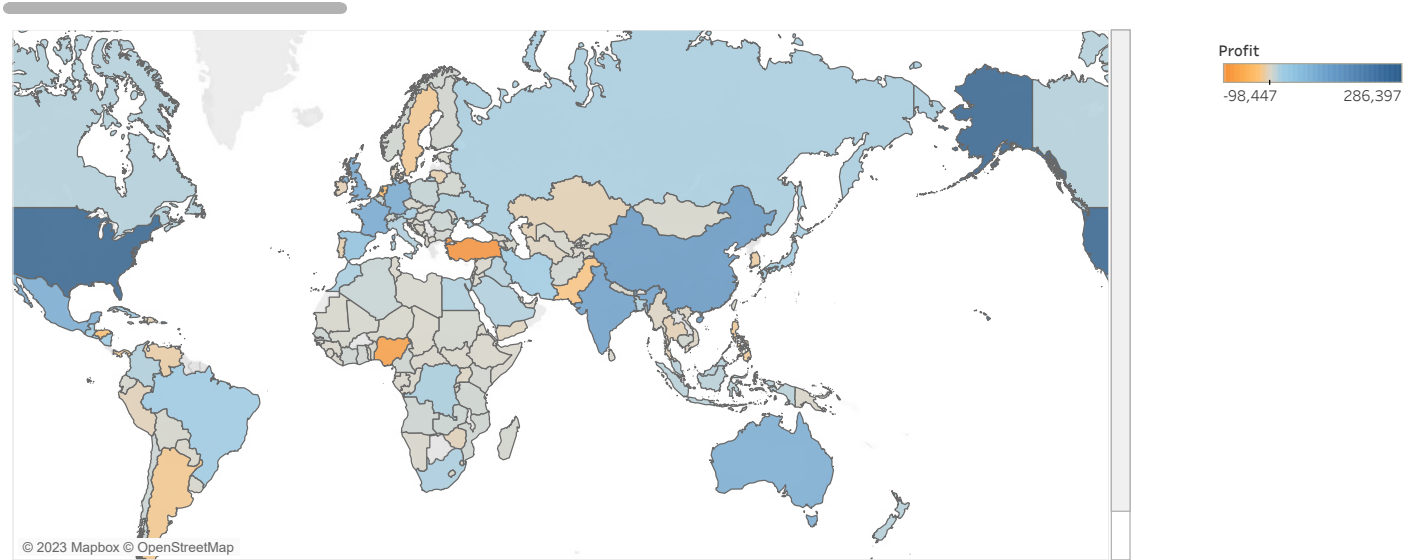
Tableau_Story

Interactive Filter	sales by subcategory & market	Datasource Filter	Record Level Filter	Where Filter	Granularity	String Function	Split Function
--------------------	-------------------------------	-------------------	---------------------	--------------	-------------	-----------------	----------------



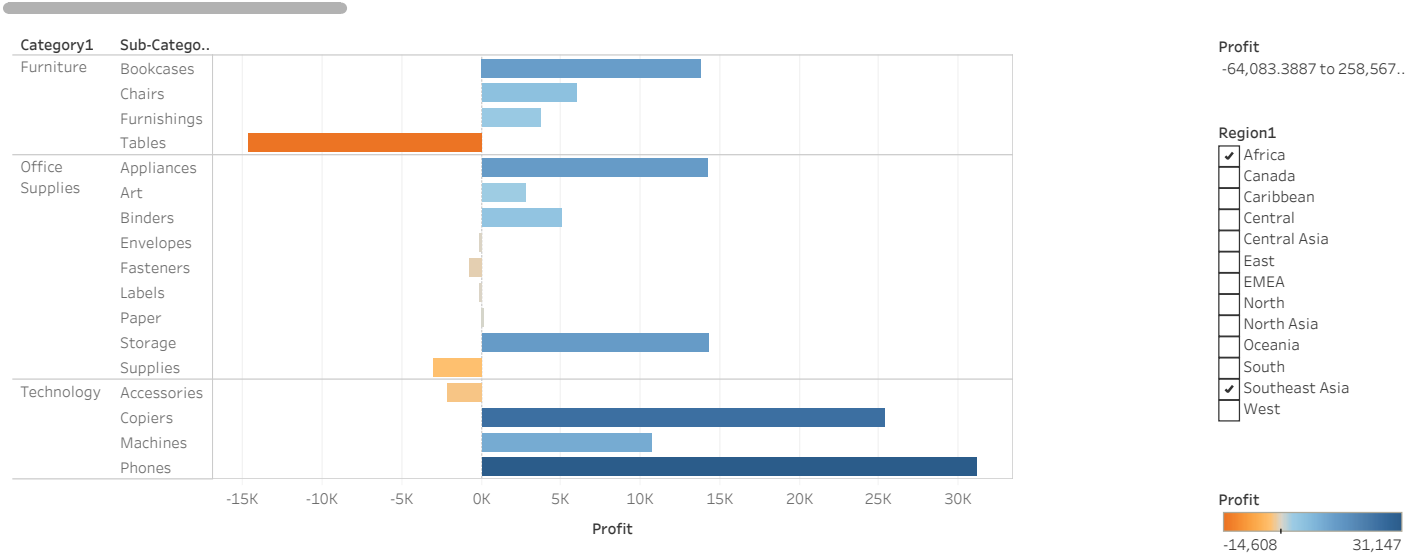
Tableau_Story

Interactive Filter	sales by subcategory & market	Datasource Filter	Record Level Filter	Where Filter	Granularity	String Function	Split Function
--------------------	-------------------------------	-------------------	---------------------	--------------	-------------	-----------------	----------------



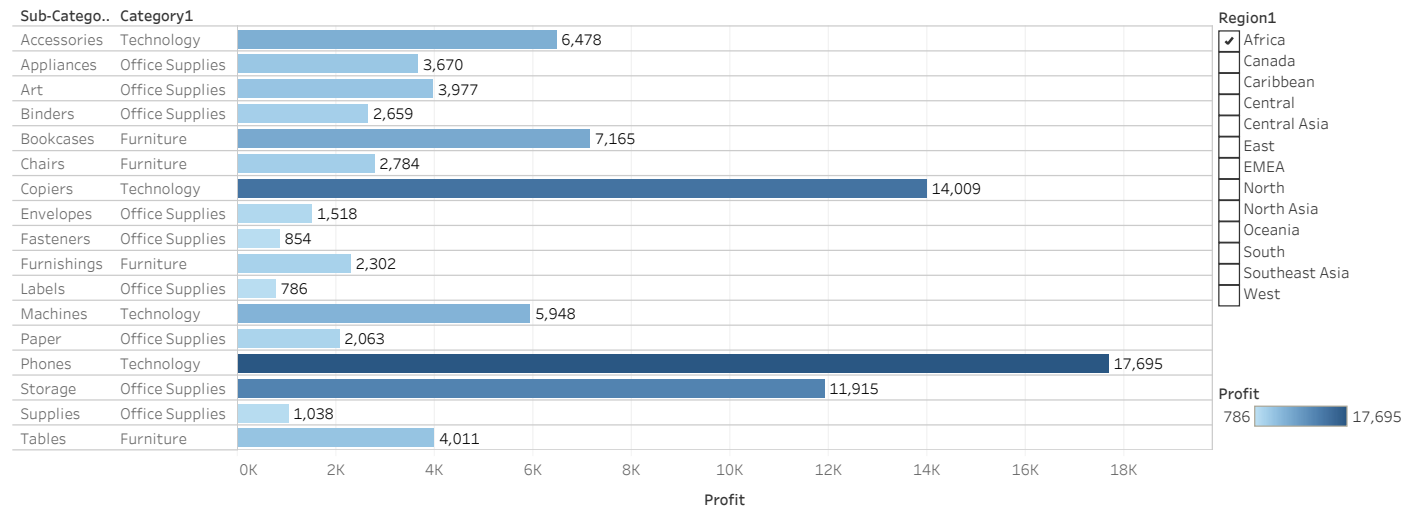
Tableau_Story

Interactive Filter	sales by subcategory & market	Datasource Filter	Record Level Filter	Where Filter	Granularity	String Function	Split Function
--------------------	-------------------------------	-------------------	---------------------	--------------	-------------	-----------------	----------------



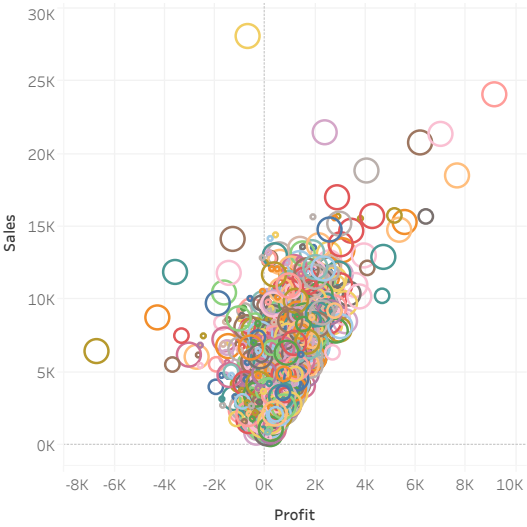
Tableau_Story

Int era ct..	sales by subcategory & market	Datasource Filter	Record Level Filter	Where Filter	Granularity	String Function	Split Function	Calcul ation by c..
--------------------	----------------------------------	-------------------	---------------------	--------------	-------------	-----------------	----------------	---------------------------



Tableau_Story

sal es b..	Datasource Filter	Record Level Filter	Where Filter	Granularity	String Function	Split Function	Calculation by calculated field	Min Max
------------------	-------------------	---------------------	--------------	-------------	-----------------	----------------	------------------------------------	------------



- Customer Name1**
- Aaron Bergman
 - Aaron Hawkins
 - Aaron Smayling
 - Adam Bellavance
 - Adam Hart
 - Adam Shillingsburg
 - Adrian Barton
 - Adrian Hane
 - Adrian Shami
 - Aimee Bixby
 - Alan Barnes
 - Alan Dominguez
 - Alan Haines
 - Alan Hwang
 - Alan Schoenberger
 - Alan Shonelv
- Category1**
- Furniture
 - Office Supplies
 - Technology

Tableau_Story

Da tas o..	Record Level Filter	Where Filter	Granularity	String Function	Split Function	Calculation by calculated field	Min Max	Ceilin g & Fl oor
------------------	---------------------	--------------	-------------	-----------------	----------------	------------------------------------	---------	-------------------------



Sub-Catego..	lowercase	Uppercase	left5	Right5	
Accessories	accessories	ACCESSORIES	Acces	ories	Abc
Appliances	appliances	APPLIANCES	Appli	ances	Abc
Art	art	ART	Art	Art	Abc
Binders	binders	BINDERS	Binde	nders	Abc
Bookcases	bookcases	BOOKCASES	Bookc	cases	Abc
Chairs	chairs	CHAIRS	Chair	hairs	Abc
Copiers	copiers	COPIERS	Copie	piers	Abc
Envelopes	envelopes	ENVELOPES	Envel	lopes	Abc
Fasteners	fasteners	FASTENERS	Faste	eners	Abc
Furnishings	furnishings	FURNISHINGS	Furni	hings	Abc
Labels	labels	LABELS	Label	abels	Abc
Machines	machines	MACHINES	Machi	hines	Abc
Paper	paper	PAPER	Paper	Paper	Abc
Phones	phones	PHONES	Phone	hones	Abc
Storage	storage	STORAGE	Stora	orage	Abc
Supplies	supplies	SUPPLIES	Suppl	plies	Abc
Tables	tables	TABLES	Table	ables	Abc

Tableau_Story

Re cor d ..	Where Filter	Granularity	String Function	Split Function	Calculation by calculated field	Min Max	Ceiling & Floor	Comp ute U sing
-------------------	--------------	-------------	-----------------	----------------	------------------------------------	---------	-----------------	-----------------------

Order ID1	Order ID - S..	Order ID - S..	Order ID - S..	
AG-2012-8490	AG	2012	8490	Abc
AG-2012-8660	AG	2012	8660	Abc
AG-2013-640	AG	2013	640	Abc
AG-2013-2580	AG	2013	2580	Abc
AG-2013-2690	AG	2013	2690	Abc
AG-2013-2840	AG	2013	2840	Abc
AG-2013-2970	AG	2013	2970	Abc
AG-2013-3970	AG	2013	3970	Abc
AG-2013-4150	AG	2013	4150	Abc
AG-2013-5140	AG	2013	5140	Abc
AG-2013-5250	AG	2013	5250	Abc
AG-2013-5570	AG	2013	5570	Abc
AG-2013-5820	AG	2013	5820	Abc
AG-2013-6090	AG	2013	6090	Abc
AG-2013-6520	AG	2013	6520	Abc
AG-2013-6630	AG	2013	6630	Abc
AG-2013-6810	AG	2013	6810	Abc
AG-2013-7890	AG	2013	7890	Abc
AG-2013-8490	AG	2013	8490	Abc
AG-2013-8990	AG	2013	8990	Abc
AG-2013-9570	AG	2013	9570	Abc

Tableau_Story

W he r..	Granularity	String Function	Split Function	Calculation by calculated field	Min Max	Ceiling & Floor	Compute Using	Sets
----------------	-------------	-----------------	----------------	------------------------------------	---------	-----------------	---------------	------

Sub-Catego..	Loss	Profit	Sales	cost
Accessories	-489,984	129,626	749,237	619,611
Appliances	-727,703	141,681	1,011,064	869,384
Art	-256,184	57,954	372,092	314,138
Binders	-317,012	72,450	461,912	389,462
Bookcases	-1,142,723	161,924	1,466,572	1,304,648
Chairs	-1,220,889	140,396	1,501,682	1,361,285
Copiers	-992,301	258,568	1,509,436	1,250,869
Envelopes	-111,702	29,601	170,904	141,303
Fasteners	-60,191	11,525	83,242	71,717
Furnishings	-291,643	46,967	385,578	338,611
Labels	-43,383	15,011	73,404	58,394
Machines	-661,324	58,868	779,060	720,192
Paper	-125,876	59,208	244,292	185,084
Phones	-1,273,390	216,717	1,706,824	1,490,107
Storage	-910,163	108,461	1,127,086	1,018,624
Supplies	-197,908	22,583	243,074	220,491
Tables	-885,209	-64,083	757,042	821,125

Tableau_Story

Gr an ul..	String Function	Split Function	Calculation by calculated field	Min Max	Ceiling & Floor	Compute Using	Sets	Scatt er Plo t
------------------	-----------------	----------------	------------------------------------	---------	-----------------	---------------	------	----------------------

Product Name1	Max	Min	Sales
1.7 Cubic Foot Compact ”..	1,041	208	2,706
1/4 Fold Party Design Invi..	44	6	50
3.6 Cubic Foot Counter He..	1,473	59	2,946
3D Systems Cube Printer, ..	9,100	5,200	14,300
3D Systems Cube Printer, ..	1,300	1,040	2,340
3M Hangers With Comma..	24	3	108
3M Office Air Cleaner	156	104	260
3M Organizer Strips	26	5	83
3M Polarizing Light Filter ..	112	22	216
3M Polarizing Task Lamp ..	822	274	2,192
3M Replacement Filter for..	114	53	303
6” Cubicle Wall Clock, Bla..	58	10	125
9-3/4 Diameter Round Wa..	124	11	455
12 Colored Short Pencils	8	4	18
12-1/2 Diameter Round W..	200	24	551
14-7/8 x 11 Blue Bar Comp..	115	96	423
24 Capacity Maxi Data Bin..	1,348	421	3,537
24-Hour Round Wall Clock	160	20	488
36X48 HARDFLOOR CHAI..	168	17	369
50 Colored Long Pencils	51	10	138

Tableau_Story

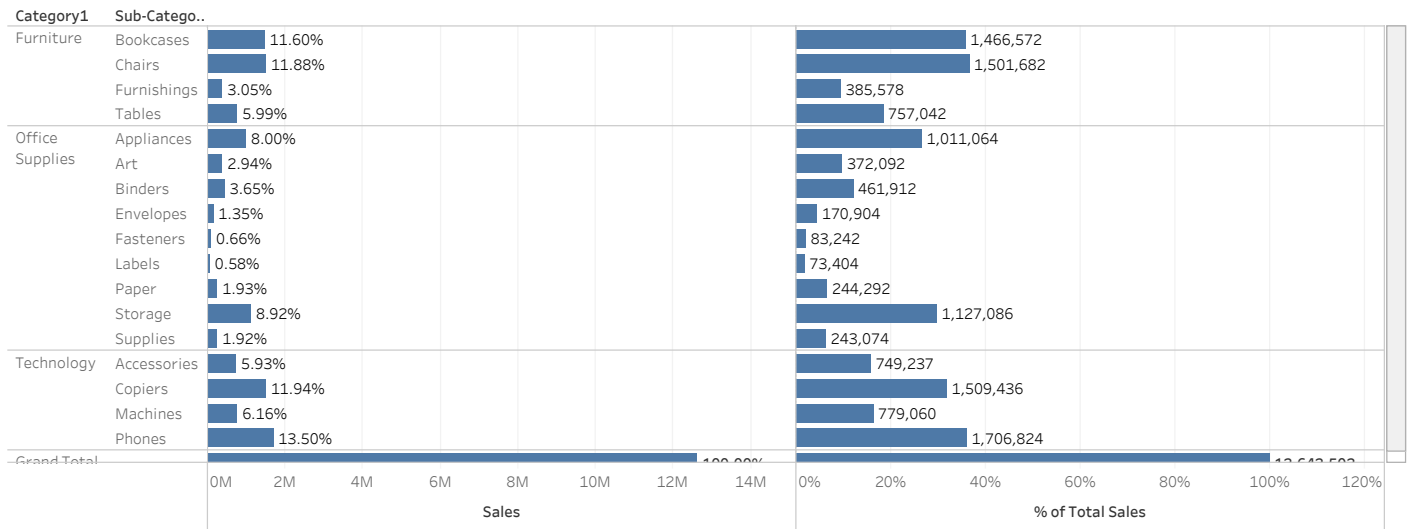
Str ing F..	Split Function	Calculation by calculated field	Min Max	Ceiling & Floor	Compute Using	Sets	Scatter Plot	Score card rank
-------------------	----------------	------------------------------------	---------	-----------------	---------------	------	--------------	-----------------------



Sub-Catego..	Ceiling	Floor	Sales
Accessories	749,238	749,237	749,237.02
Appliances	1,011,065	1,011,064	1,011,064.31
Art	372,092	372,091	372,091.97
Binders	461,912	461,911	461,911.51
Bookcases	1,466,573	1,466,572	1,466,572.24
Chairs	1,501,682	1,501,681	1,501,681.76
Copiers	1,509,437	1,509,436	1,509,436.27
Envelopes	170,905	170,904	170,904.30
Fasteners	83,243	83,242	83,242.32
Furnishings	385,579	385,578	385,578.26
Labels	73,405	73,404	73,404.03
Machines	779,061	779,060	779,060.07
Paper	244,292	244,291	244,291.72
Phones	1,706,825	1,706,824	1,706,824.14
Storage	1,127,086	1,127,085	1,127,085.86
Supplies	243,075	243,074	243,074.22
Tables	757,042	757,041	757,041.92

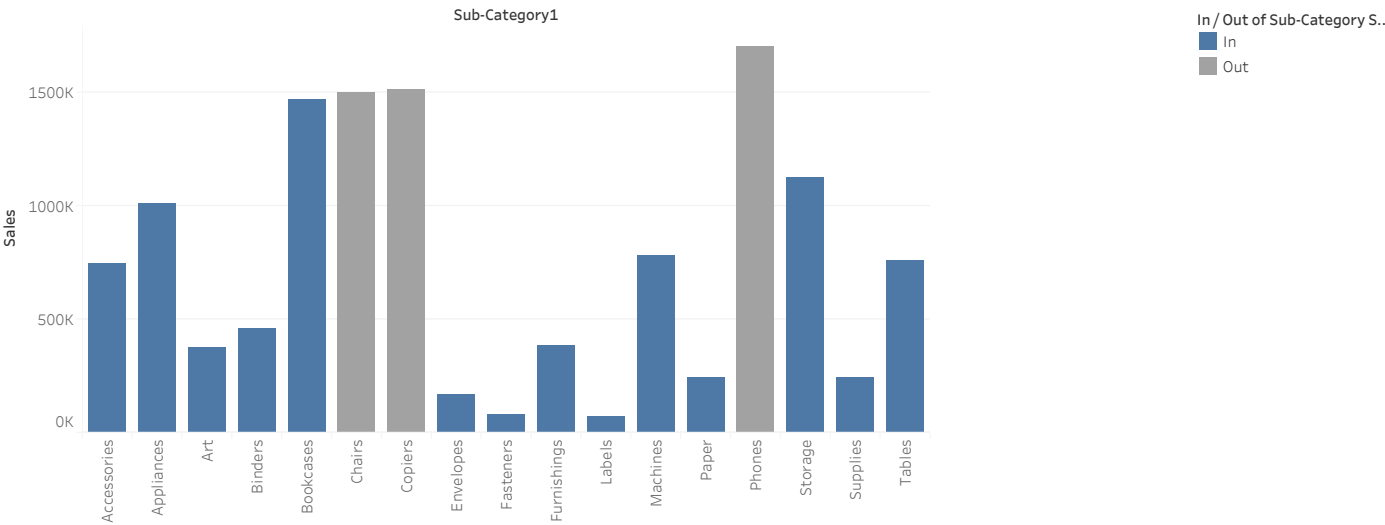
Tableau_Story

Split Function	Calculation by calculated field	Min Max	Ceiling & Floor	Compute Using	Sets	Scatter Plot	Score card rank	Bubble Chart
----------------	---------------------------------	---------	-----------------	---------------	------	--------------	-----------------	--------------



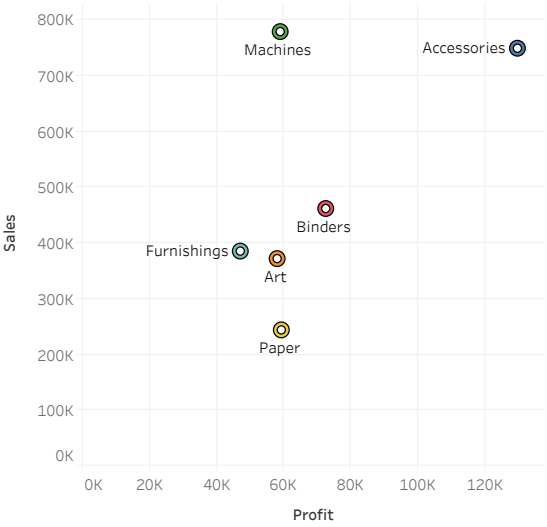
Tableau_Story

Cal cul a..	Min Max	Ceiling & Floor	Compute Using	Sets	Scatter Plot	Score card rank	Bubble Chart	Dropli nes
-------------------	---------	-----------------	---------------	------	--------------	-----------------	--------------	---------------



Tableau_Story

Min Max	Ceiling & Floor	Compute Using	Sets	Scatter Plot	Score card rank	Bubble Chart	Droplines	Funnel
------------	-----------------	---------------	------	--------------	-----------------	--------------	-----------	--------



- Sub-Category1
- Accessories
 - Art
 - Binders
 - Furnishings
 - Machines
 - Paper


Tableau_Story

Ceil lin g ..	Compute Using	Sets	Scatter Plot	Score card rank	Bubble Chart	Droplines	Funnel	Refer ence L ine
---------------------	---------------	------	--------------	-----------------	--------------	-----------	--------	------------------------

Student Name	Marks	RankModified along Table (Down)	Rankunique along Table (Down)	rank along Table (Down)	rankdense along Table (Down)	RankPercentile along Table (Down)
A	100.0	10	9	9	5	0.1
B	300.0	6	4	4	3	0.7
C	200.0	8	7	7	4	0.3
D	200.0	8	8	7	4	0.3
F	300.0	6	5	4	3	0.7
P	100.0	10	10	9	5	0.1
R	500.0	1	1	1	1	1.0
S	400.0	3	2	2	2	0.9
U	300.0	6	6	4	3	0.7
W	400.0	3	3	2	2	0.9

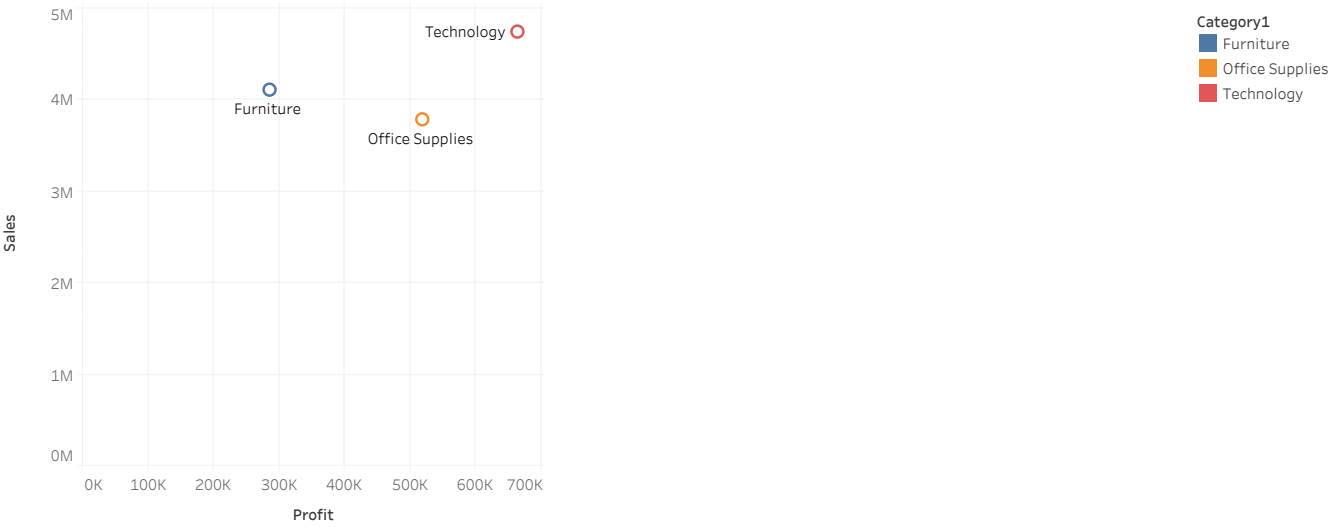
Tableau_Story

Co mp u..	Sets	Scatter Plot	Score card rank	Bubble Chart	Droplines	Funnel	Reference Line	Bump Chart
-----------	------	--------------	-----------------	--------------	-----------	--------	----------------	------------



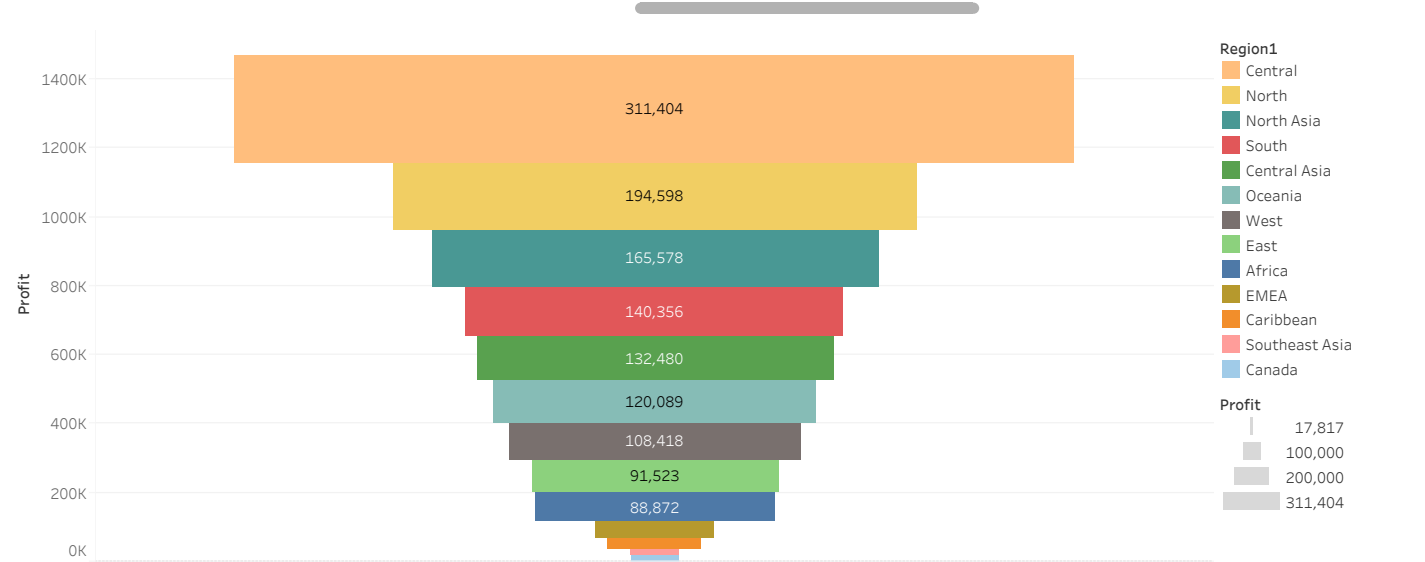
Tableau_Story

Se ts	Scatter Plot	Score card rank	Bubble Chart	Droplines	Funnel	Reference Line	Bump Chart	Tree Map
----------	--------------	-----------------	--------------	-----------	--------	----------------	------------	-------------



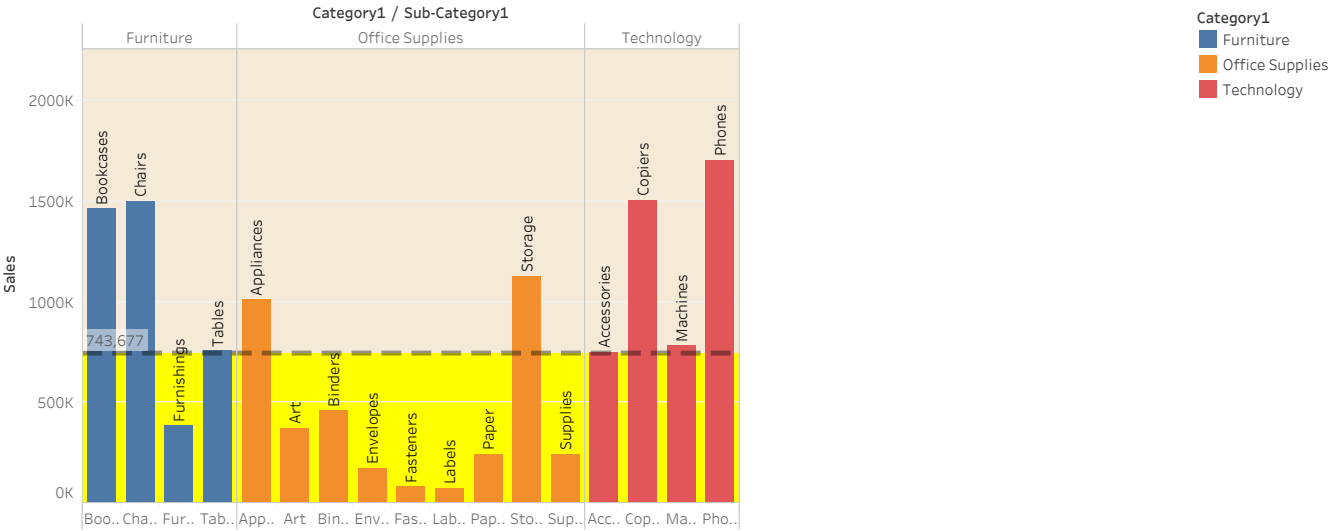
Tableau_Story

Scatt e..	Score card rank	Bubble Chart	Droplines	Funnel	Reference Line	Bump Chart	Tree Map	Piechart
-----------	-----------------	--------------	-----------	--------	----------------	------------	----------	----------



Tableau_Story

Score C..	Bubble Chart	Droplines	Funnel	Reference Line	Bump Chart	Tree Map	Piechart	Maplayer
-----------	--------------	-----------	--------	----------------	------------	----------	----------	----------



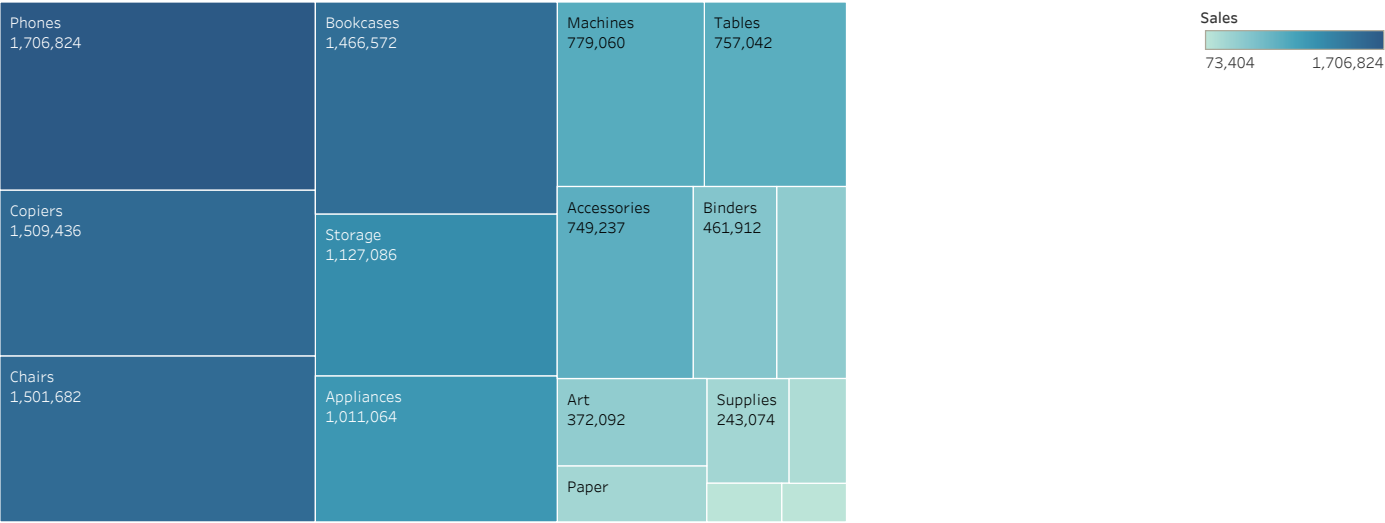
Tableau_Story

Bu bbl e..	Droplines	Funnel	Reference Line	Bump Chart	Tree Map	Piechart	Maplayer	Word map
------------------	-----------	--------	----------------	------------	----------	----------	----------	-------------



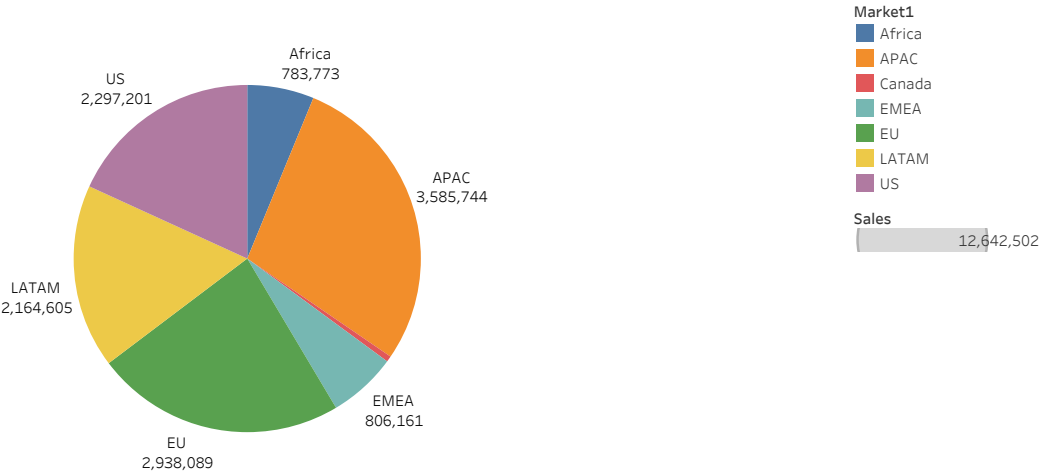
Tableau_Story

Dr opl in..	Funnel	Reference Line	Bump Chart	Tree Map	Piechart	Maplayer	Wordmap	Waterfall Chart
-------------------	--------	----------------	------------	----------	----------	----------	---------	-----------------



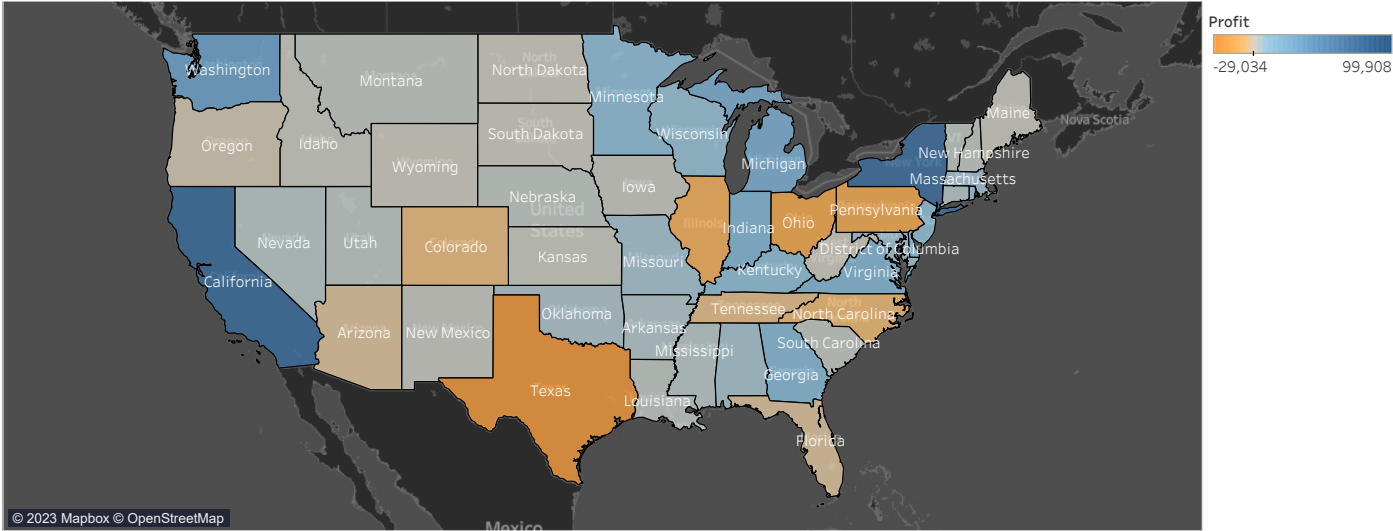
Tableau_Story

Funnel	Reference Line	Bump Chart	Tree Map	Piechart	Maplayer	Wordmap	Waterfall Chart	Stack Bar Chart
--------	----------------	------------	----------	----------	----------	---------	-----------------	-----------------



Tableau_Story

Re fer e..	Bump Chart	Tree Map	Piechart	Maplayer	Wordmap	Waterfall Chart	Stack Bar Chart	Logic al Fun ction
------------------	------------	----------	----------	----------	---------	-----------------	-----------------	--------------------------



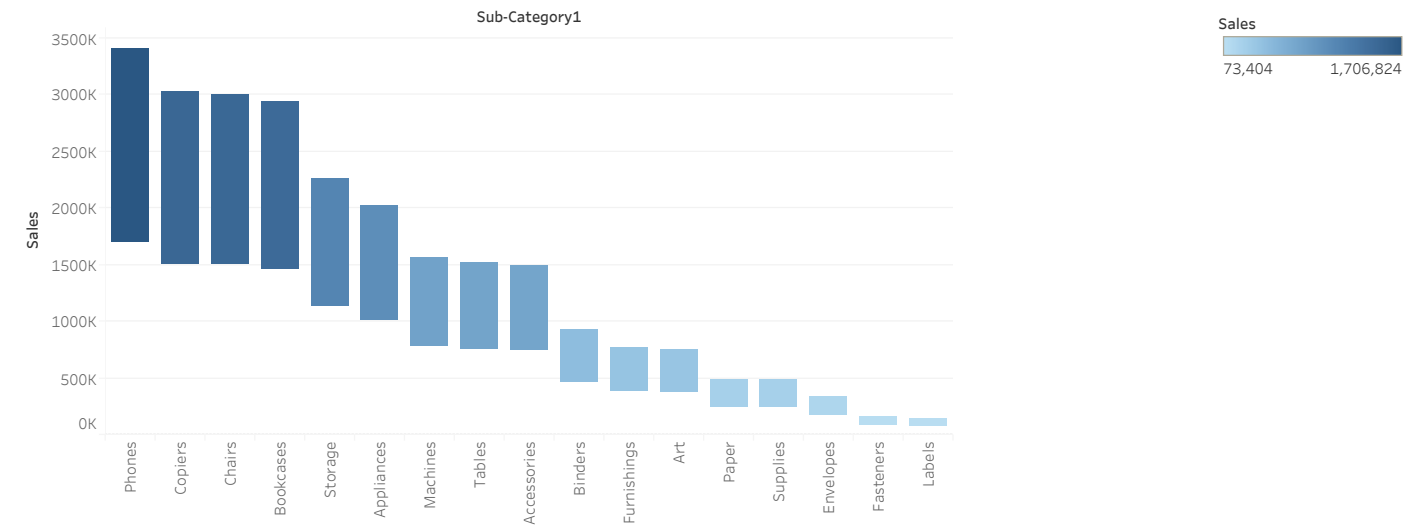
Tableau_Story

Bu mp C..	Tree Map	Piechart	Maplayer	Wordmap	Waterfall Chart	Stack Bar Chart	Logical Function	Condi tional For..
-----------	----------	----------	----------	---------	-----------------	-----------------	------------------	--------------------



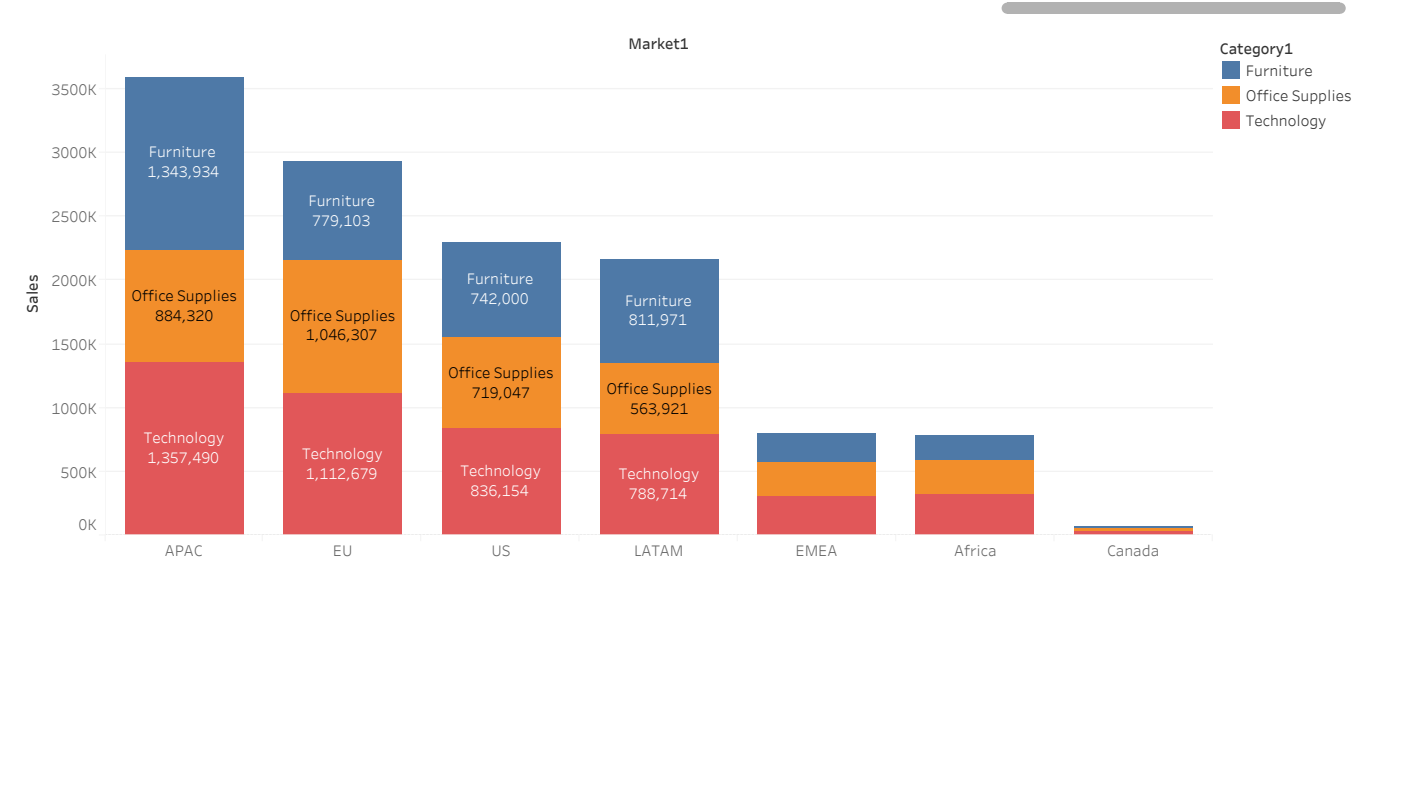
Tableau_Story

Tre e Mi..	Piechart	Maplayer	Wordmap	Waterfall Chart	Stack Bar Chart	Logical Function	Conditional Format	Dashb oard
------------------	----------	----------	---------	-----------------	-----------------	------------------	--------------------	---------------



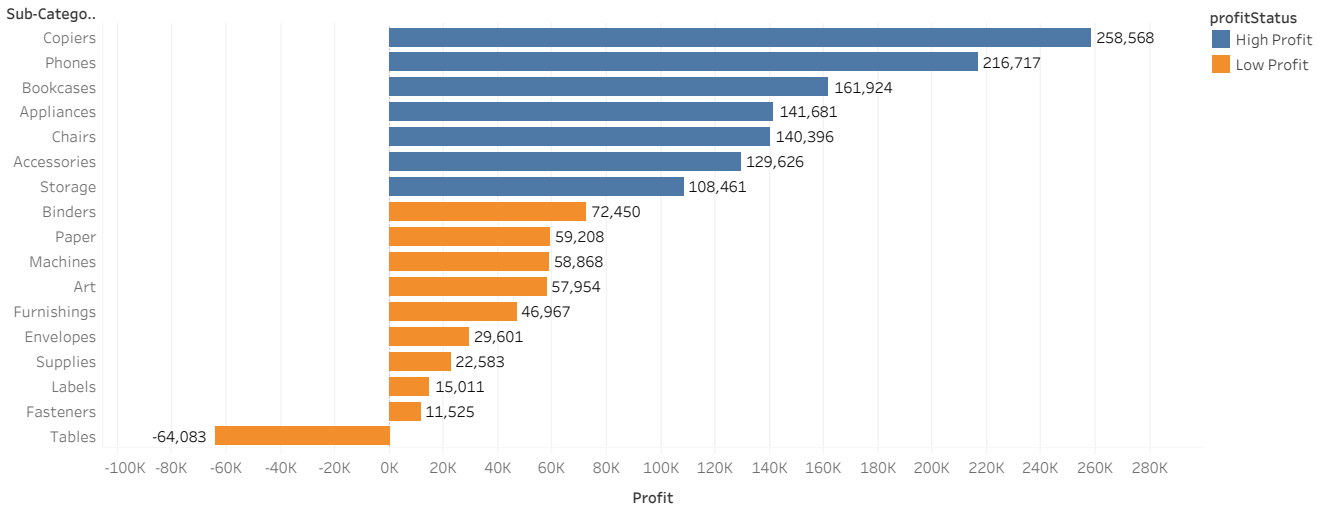
Tableau_Story

Pie chart	Maplayer	Wordmap	Waterfall Chart	Stack Bar Chart	Logical Function	Conditional Format	Dashboard	Webpage Connection
-----------	----------	---------	-----------------	-----------------	------------------	--------------------	-----------	--------------------



Tableau_Story

Ma pla yer	Wordmap	Watefall Chart	Stack Bar Chart	Logical Function	Conditional Format	Dashboard	Webpage Conection(Dashboard)	Insta Login(Dash...
------------------	---------	----------------	-----------------	------------------	--------------------	-----------	---------------------------------	----------------------------



Tableau_Story

Wordmap	Watefall Chart	Stack Bar Chart	Logical Function	Conditional Format	Dashboard	Webpage Conection(Dashboard)	Insta Login(Dashboard)
---------	----------------	-----------------	------------------	--------------------	-----------	---------------------------------	---------------------------



Sub-Category1

Phones	1,706,824
Copiers	1,509,436
Chairs	1,501,682
Bookcases	1,466,572
Storage	1,127,086
Appliances	1,011,064
Machines	779,060
Tables	757,042
Accessories	749,237
Binders	461,912
Furnishings	385,578
Art	372,092
Paper	244,292
Supplies	243,074
Envelopes	170,904
Fasteners	83,242
Labels	73,404

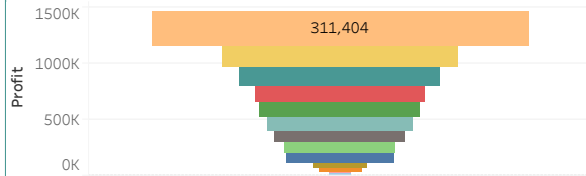
SalesStatus

- Highest Sale
- Lowest Sale
- Medium Sale

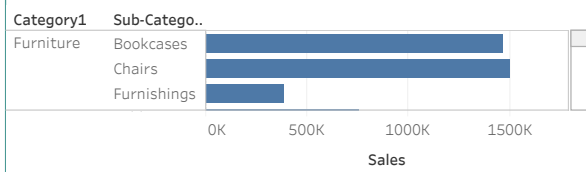
Tableau_Story

Wordmap	Waterfall Chart	Stack Bar Chart	Logical Function	Conditional Format	Dashboard	Webpage Conection(Dashboard)	Insta Login(Dashboard)
---------	-----------------	-----------------	------------------	--------------------	-----------	---------------------------------	---------------------------


Dashboard



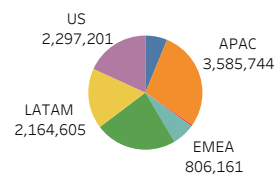
InteractiveFiter



Sheet 12



Piechart



Sub-Category1



Region1




Profit



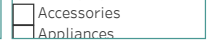
Market1



Sales



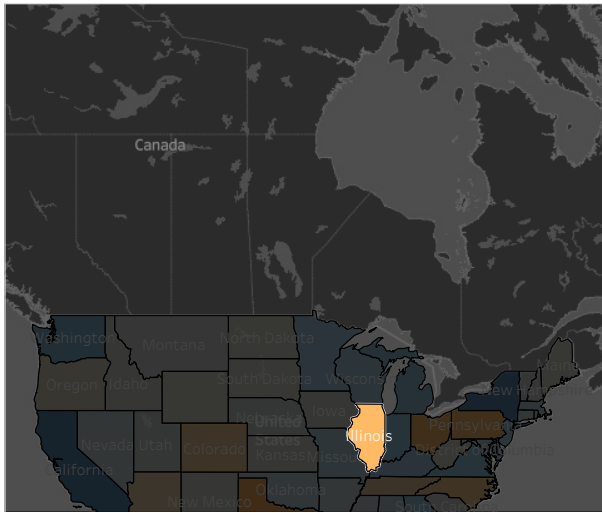
Sub-Category1



Tableau_Story

Wordmap	Waterfall Chart	Stack Bar Chart	Logical Function	Conditional Format	Dashboard	Webpage Conection(Dashboard)	Insta Login(Dashboard)
---------	-----------------	-----------------	------------------	--------------------	-----------	---------------------------------	---------------------------

MapLayer



Pr..

 -291

Tableau_Story

Wordmap	Watefall Chart	Stack Bar Chart	Logical Function	Conditional Format	Dashboard	Webpage Conection(Dashboard)	Insta Login(Dashboard)
---------	----------------	-----------------	------------------	--------------------	-----------	---------------------------------	---------------------------



Instagram Login

