

Credit Card Customer Report

Revenue

57M

Total Income

588M

Total Interest

8M

CSS

3.19

Q4

Q3

Q2

Q1

Count of client_num by gender

F

M

week_start_date

All

Swipe

7.23K

Chip

2.46K

Revenue by gender

M

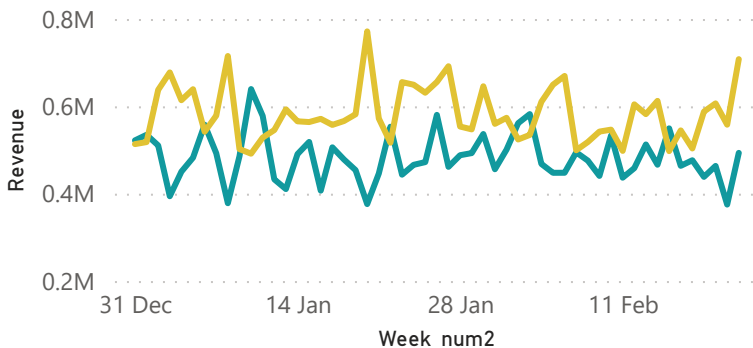
31M

F

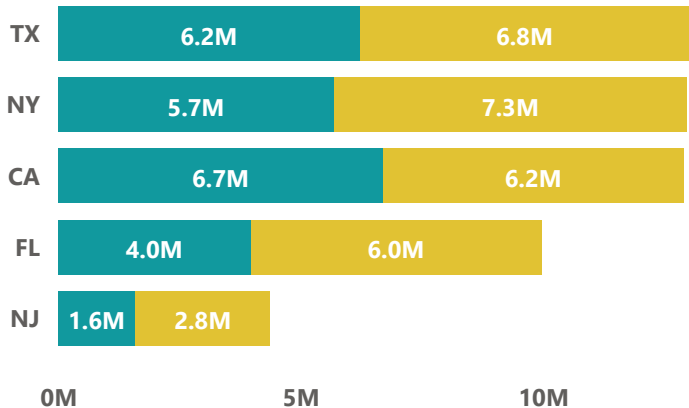
26M

customer_job	income	interest_earned	Revenue
Retirees	49619308	641692	4617448
Blue-collar	73516911	967751	7040606
Selfemployeed	77659931	1141510	8542826
Govt	90834727	1182231	8335534
White-collar	105618475	1464691	10283124
Businessman	190350431	2584604	17697472

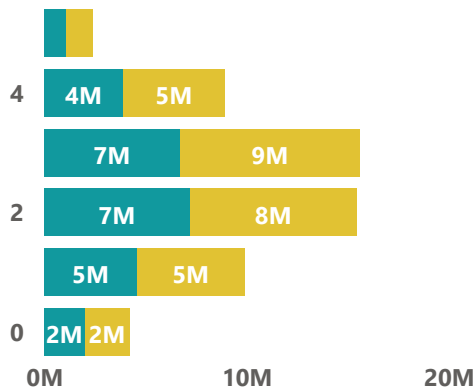
Revenue by Week



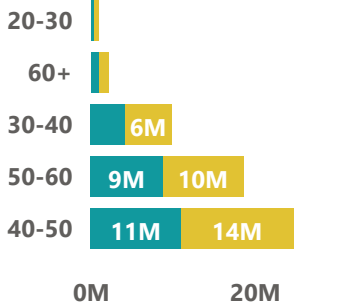
Top 5 states



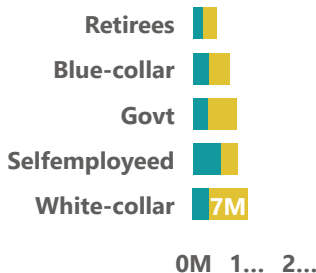
Revenue by dependent_count and gender



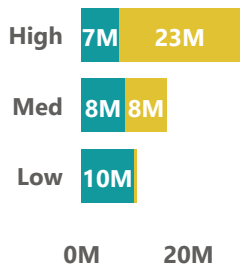
Revenue by AgeGroup and gender



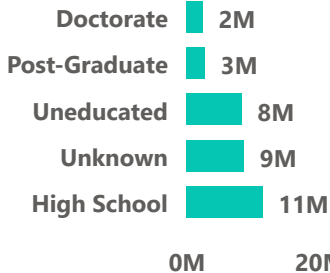
Revenue by customer_job and gender



Revenue by IncomeGroup and gender



Revenue by education_level



Revenue by marital_status and gender

