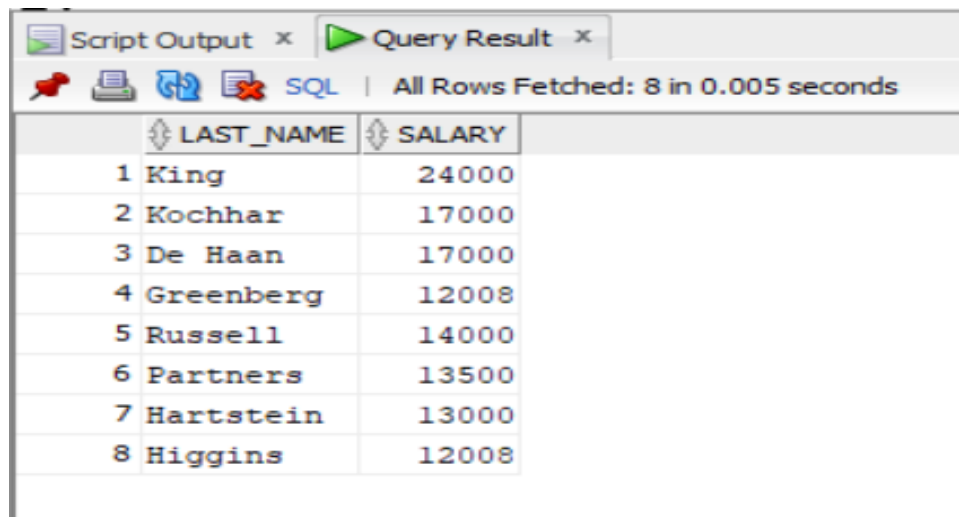


1.

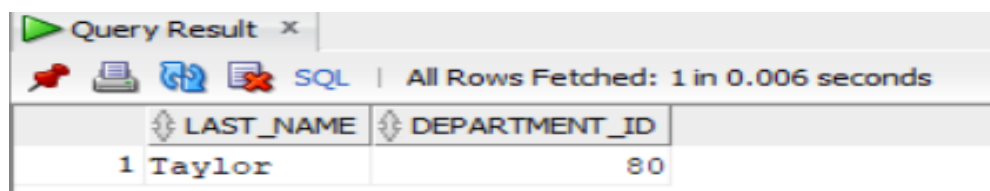


Script Output x Query Result x

SQL | All Rows Fetched: 8 in 0.005 seconds

	LAST_NAME	SALARY
1	King	24000
2	Kochhar	17000
3	De Haan	17000
4	Greenberg	12008
5	Russell	14000
6	Partners	13500
7	Hartstein	13000
8	Higgins	12008

2.

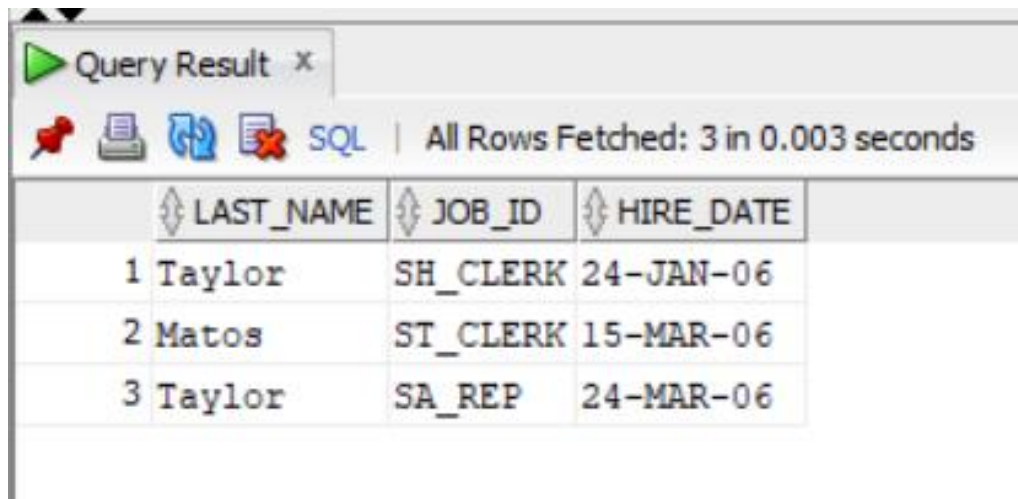


Query Result x

SQL | All Rows Fetched: 1 in 0.006 seconds

	LAST_NAME	DEPARTMENT_ID
1	Taylor	80

3.

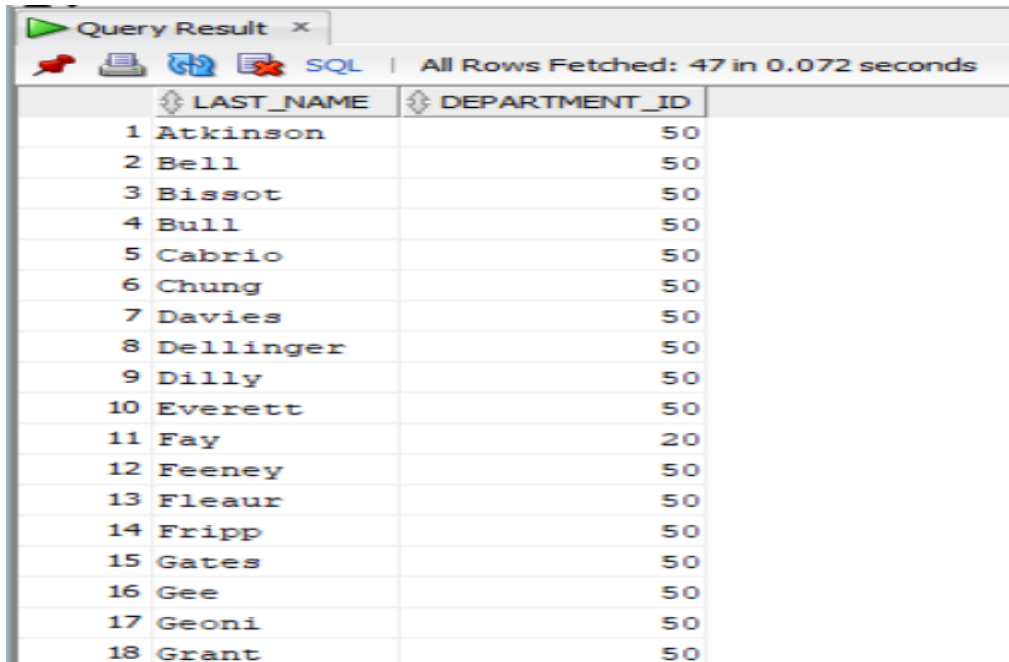


Query Result x

SQL | All Rows Fetched: 3 in 0.003 seconds

	LAST_NAME	JOB_ID	HIRE_DATE
1	Taylor	SH_CLERK	24-JAN-06
2	Matos	ST_CLERK	15-MAR-06
3	Taylor	SA_REP	24-MAR-06

4.

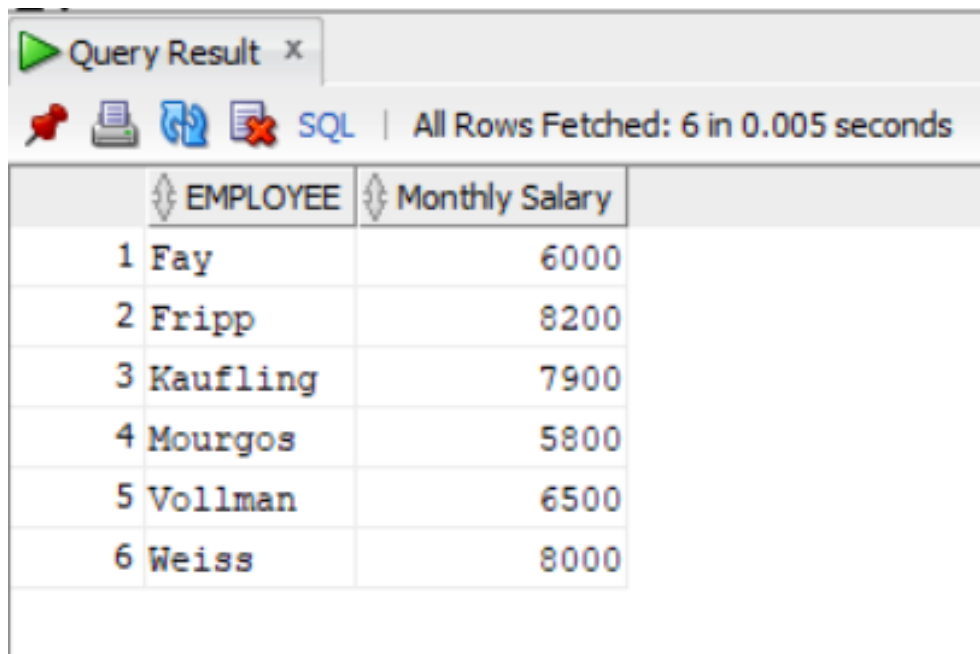


Query Result x

SQL | All Rows Fetched: 47 in 0.072 seconds

	LAST_NAME	DEPARTMENT_ID
1	Atkinson	50
2	Bell	50
3	Bissot	50
4	Bull	50
5	Cabrio	50
6	Chung	50
7	Davies	50
8	Dellinger	50
9	Dilly	50
10	Everett	50
11	Fay	20
12	Feeney	50
13	Fleaur	50
14	Fripp	50
15	Gates	50
16	Gee	50
17	Geoni	50
18	Grant	50

5.

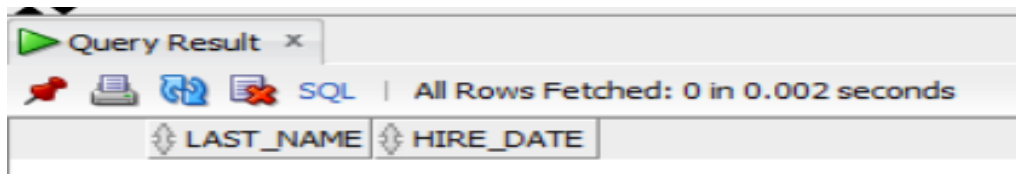


Query Result x

SQL | All Rows Fetched: 6 in 0.005 seconds

	EMPLOYEE	Monthly Salary
1	Fay	6000
2	Fripp	8200
3	Kaufling	7900
4	Mourgos	5800
5	Vollman	6500
6	Weiss	8000

6.



Query Result x

SQL | All Rows Fetched: 0 in 0.002 seconds

	LAST_NAME	HIRE_DATE
--	-----------	-----------

7.

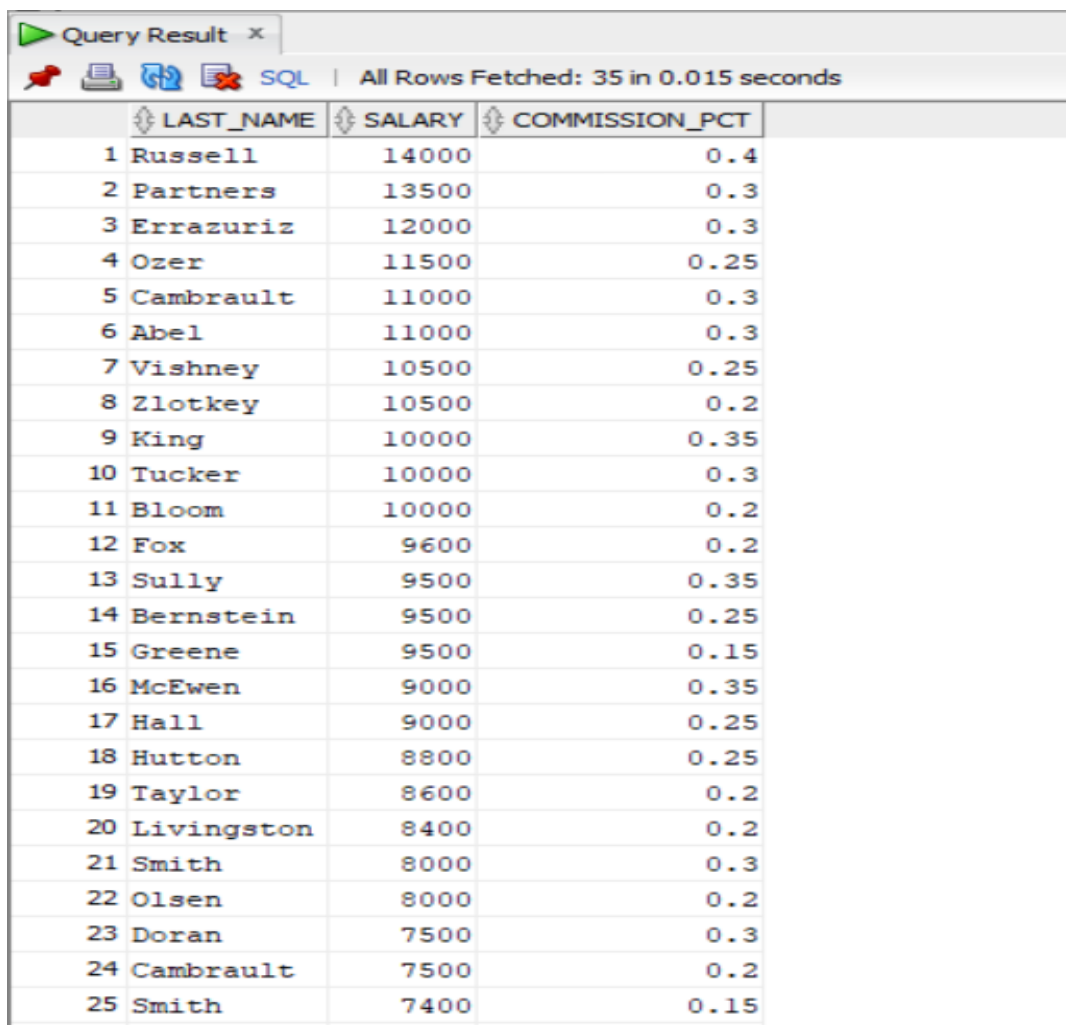


Query Result x

SQL | All Rows Fetched: 1 in 0.019 seconds

	LAST_NAME	JOB_TITLE
1	King	President

8.



Query Result x

SQL | All Rows Fetched: 35 in 0.015 seconds

	LAST_NAME	SALARY	COMMISSION_PCT
1	Russell	14000	0.4
2	Partners	13500	0.3
3	Errazuriz	12000	0.3
4	Ozer	11500	0.25
5	Cambrault	11000	0.3
6	Abel	11000	0.3
7	Vishney	10500	0.25
8	Zlotkey	10500	0.2
9	King	10000	0.35
10	Tucker	10000	0.3
11	Bloom	10000	0.2
12	Fox	9600	0.2
13	Sully	9500	0.35
14	Bernstein	9500	0.25
15	Greene	9500	0.15
16	McEwen	9000	0.35
17	Hall	9000	0.25
18	Hutton	8800	0.25
19	Taylor	8600	0.2
20	Livingston	8400	0.2
21	Smith	8000	0.3
22	Olsen	8000	0.2
23	Doran	7500	0.3
24	Cambrault	7500	0.2
25	Smith	7400	0.15

9.

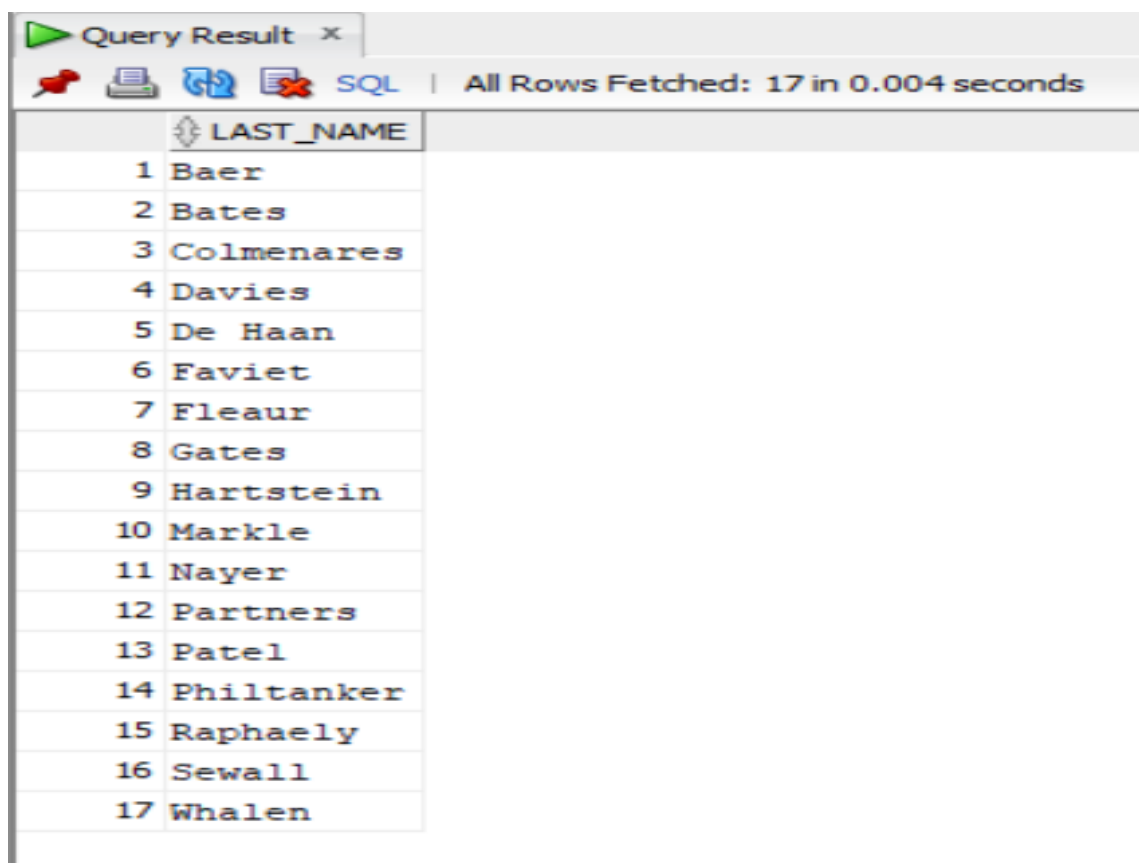


Query Result x

SQL | All Rows Fetched: 3 in 0.012 seconds

	LAST_NAME
1	Grant
2	Grant
3	Whalen

10.



Query Result x

SQL | All Rows Fetched: 17 in 0.004 seconds

	LAST_NAME
1	Baer
2	Bates
3	Colmenares
4	Davies
5	De Haan
6	Faviet
7	Fleaur
8	Gates
9	Hartstein
10	Markle
11	Nayer
12	Partners
13	Patel
14	Philtanker
15	Raphaely
16	Sewall
17	Whalen

11.

Query Result x

SQL | All Rows Fetched: 43 in 0.034 seconds

	LAST_NAME	JOB_ID	SALARY
1	Nayer	ST_CLERK	3200
2	Mikkilineni	ST_CLERK	2700
3	Landry	ST_CLERK	2400
4	Markle	ST_CLERK	2200
5	Bissot	ST_CLERK	3300
6	Atkinson	ST_CLERK	2800
7	Olson	ST_CLERK	2100
8	Mallin	ST_CLERK	3300
9	Rogers	ST_CLERK	2900
10	Gee	ST_CLERK	2400
11	Philtanker	ST_CLERK	2200
12	Ladwig	ST_CLERK	3600
13	Stiles	ST_CLERK	3200
14	Seo	ST_CLERK	2700
15	Davies	ST_CLERK	3100
16	Matos	ST_CLERK	2600
17	Tucker	SA_REP	10000
18	Bernstein	SA_REP	9500
19	Hall	SA_REP	9000
20	Olsen	SA_REP	8000
21	Cambrault	SA_REP	7500
22	King	SA_REP	10000
23	Sully	SA_REP	9500
24	McEwen	SA_REP	9000
25	Smith	SA_REP	8000

12.

Query Result x

SQL | All Rows Fetched: 7 in 0.013 seconds

	LAST_NAME	SALARY	COMMISSION_PCT
1	Zlotkey	10500	0.2
2	Olsen	8000	0.2
3	Cambrault	7500	0.2
4	Bloom	10000	0.2
5	Fox	9600	0.2
6	Taylor	8600	0.2
7	Livingston	8400	0.2