

HR Analysis Dashboard

by Ayman

State
All

Sex
All

Ethnicity
All

Department
All

2006

2007

2008

2009

2010

2011

2012

2013

2014

2015

2016

2017

2018



Employee Workforce by Gender



56.04%

43.96%

116

Working Employees

91

Working Employees

60

Employees Resigned

44

Employees Resigned

70.22K

Average Annual Salary

71.30K

Average Annual Salary

\$62.66K

Median Annual Salary

\$63.97K

Median Annual Salary

Employee Workforce by

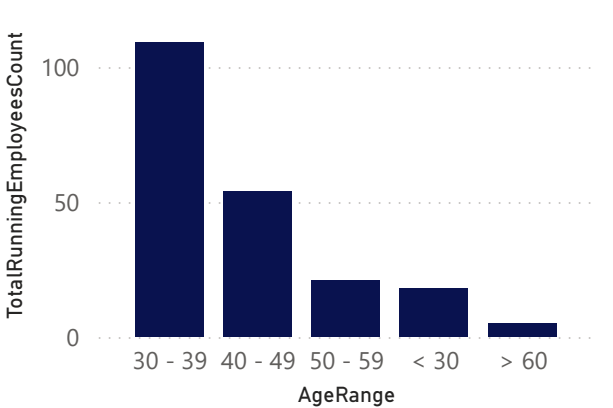
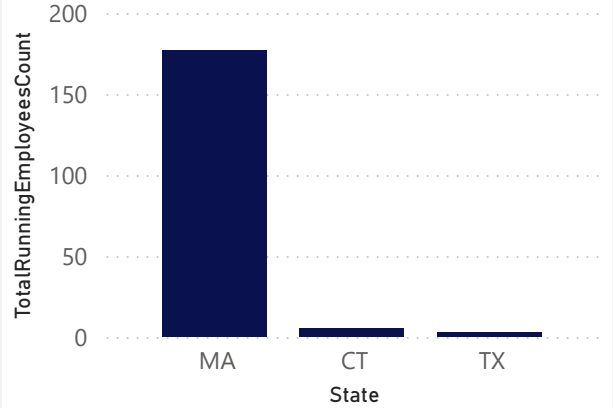
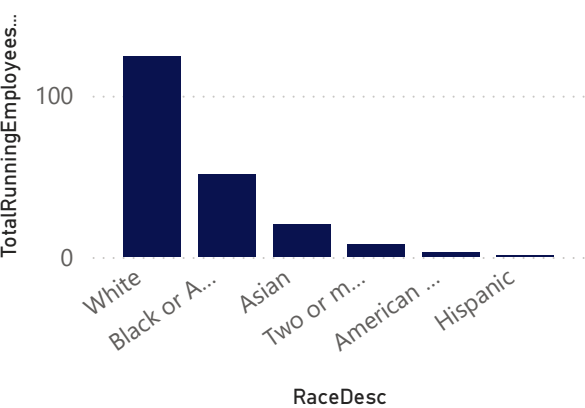
Headcount

Proportion

Ethnicity

State

Age



Salary Distribution by

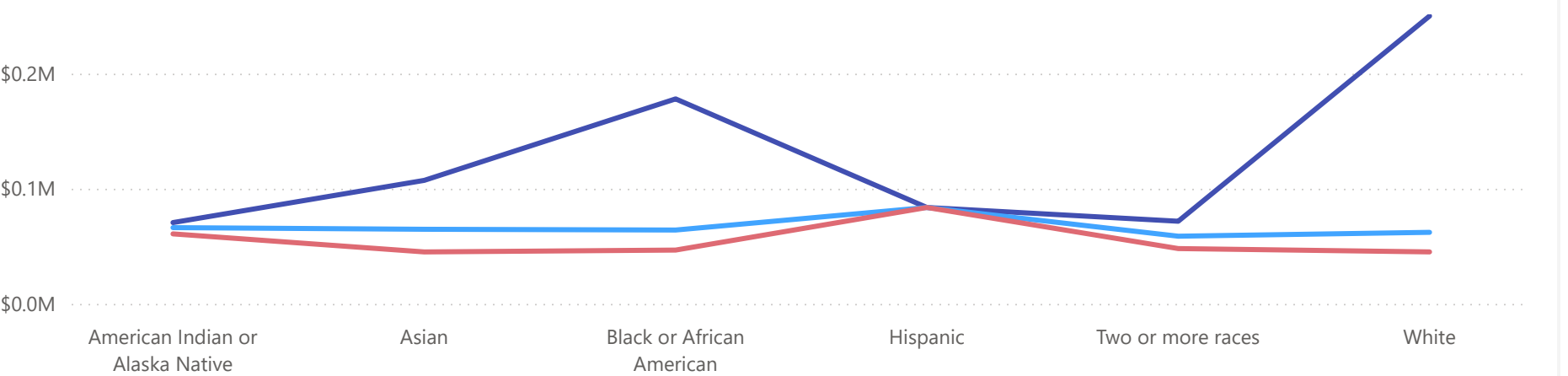
Ethnicity

Department

Position

Performance

● Highest Annual Salary ● Median Annual Salary ● Minimum Annual Salary



HR Analysis Dashboard

by Ayman

State
All

Sex
All

Ethnicity
All

Department
All

2006200720082009201020112012201320142015201620172018

