

Current Month Transactions

16,311K!

Goal: 16905 (-3.51%)

Current Month Profits

63,60K!

Goal: 66,37K (-4.18%)

Current Month Returns

496✓

Goal: 482 (+2.9%)

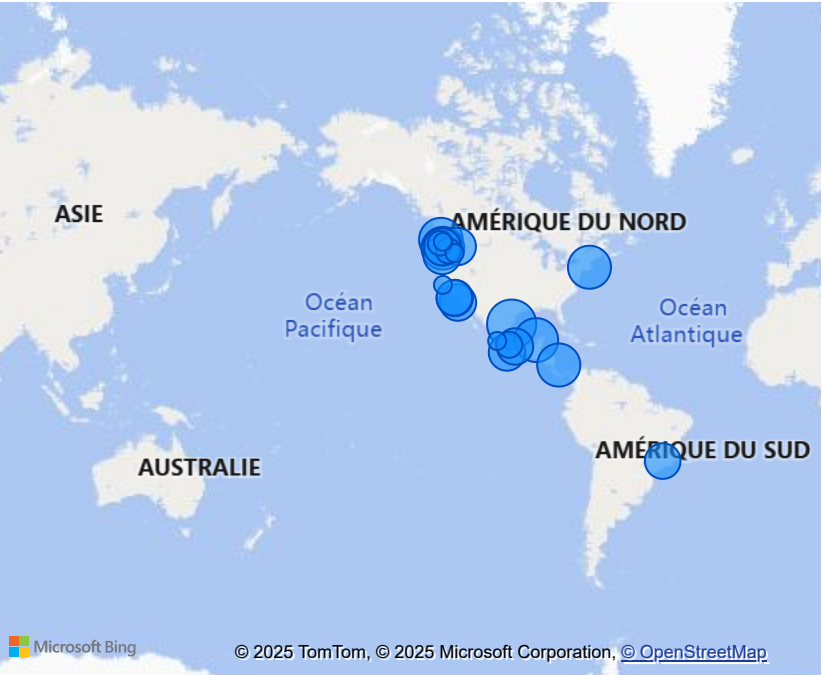
product_brand	Total Transactions	Total profit	Profit Margin	Return Rate
BBB Best	3480,000	12840,41	62,12 %	0,81 %
Best Choice	4171,000	18172,86	60,65 %	0,81 %
Better	2792,000	9071,28	61,15 %	1,08 %
Big Time	3785,000	15415,27	60,17 %	1,06 %
Blue Label	2455,000	9955,32	59,45 %	0,93 %
Bravo	2455,000	10911,93	59,17 %	0,83 %
Carlson	2539,000	10471,19	61,22 %	0,98 %
Carrington	3854,000	14738,97	59,53 %	0,79 %
CDR	3046,000	11951,33	58,97 %	1,12 %
Cormorant	3707,000	15578,87	61,60 %	0,88 %
Denny	3551,000	15888,97	58,03 %	1,00 %
Ebony	5198,000	20226,83	59,83 %	0,97 %
Fast	4050,000	16299,95	61,05 %	1,08 %
Fort West	4068,000	15648,20	59,78 %	0,98 %
Golden	3521,000	13158,54	58,73 %	0,89 %
Hermanos	5287,000	21536,97	58,63 %	0,96 %
High Quality	3543,000	15958,64	59,97 %	1,14 %
High Top	4884,000	19600,05	60,41 %	1,02 %
Horatio	4148,000	17539,77	58,42 %	1,28 %
Imagine	3610,000	15013,38	61,41 %	1,06 %
Just Right	2539,000	9223,36	59,54 %	0,84 %
Landslide	3238,000	10554,76	58,65 %	0,99 %
Nationeel	4365,000	18453,06	60,45 %	1,19 %
PigTail	3426,000	11470,88	60,67 %	1,05 %
Plato	3331,000	12663,81	63,55 %	1,07 %
Pleasant	2546,000	10114,56	60,16 %	0,92 %
Red Wing	3829,000	15677,19	59,35 %	1,07 %
Sunset	3904,000	13874,43	60,43 %	1,04 %
Super	3588,000	13750,16	60,59 %	0,96 %
Tell Tale	5053,000	19769,25	58,06 %	1,00 %
Total	115011,000	455323,33	59,93 %	1,00 %

Select all

Canada

Mexico

USA

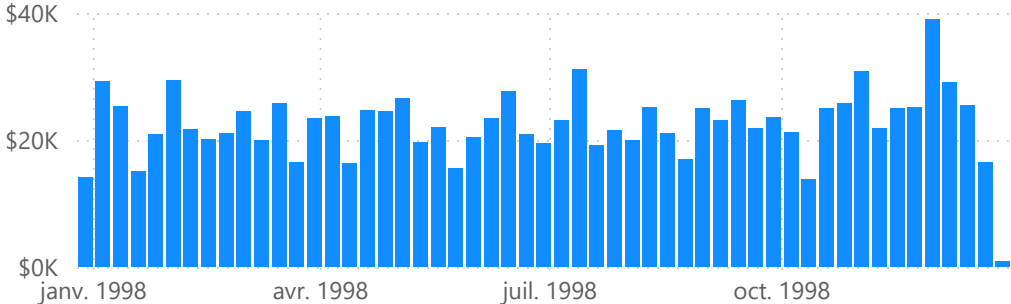


USA

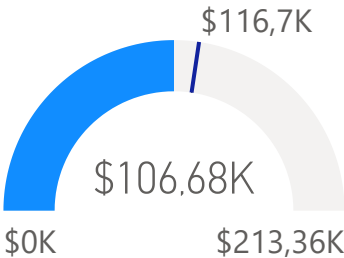
Mexico

Canada

Weekly Revenue Trending



Revenue vs. Target



Performance Note:

- ❏ *Portland hits 1,000 sales in December*
- ❏ *San Andres hits 7,850 in total Transactions*