

Cucumber Report

Mar 29, 2023 9:49:11 PM

Start : Mar 29, 9:47:16.898 PM

End : Mar 29, 9:49:08.850 PM

Duration : 1 m 51.952 s

Features

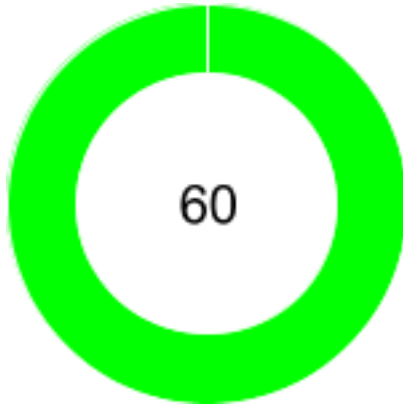
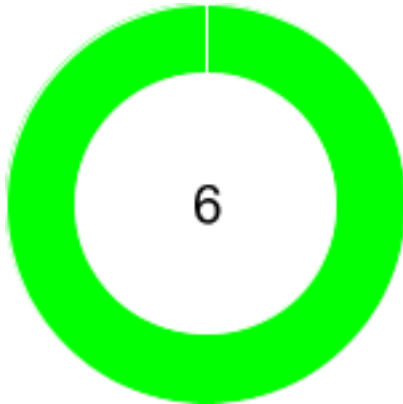
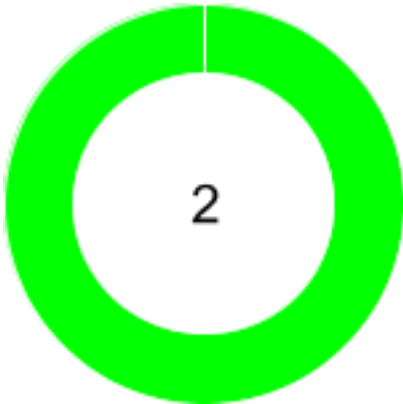
Scenarios

Steps

PASSED - 2
FAILED - 0
SKIPPED - 0

PASSED - 6
FAILED - 0
SKIPPED - 0

PASSED - 60
FAILED - 0
SKIPPED - 0

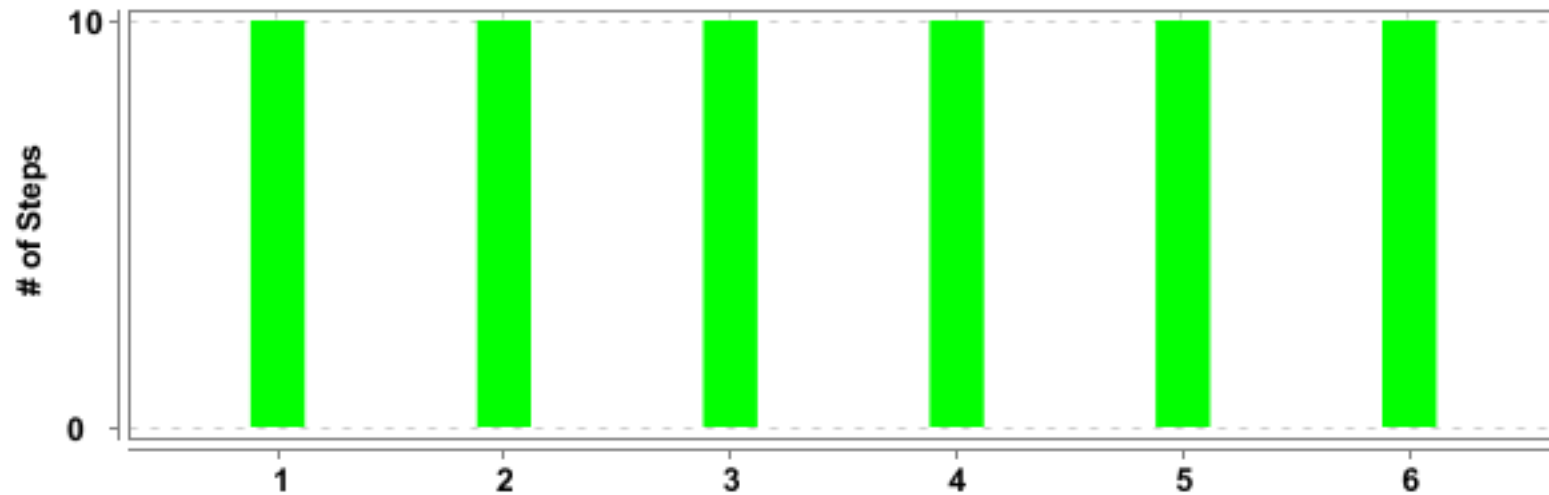


Feature		Scenario				Step			
Name	Duration	T	P	F	S	T	P	F	S
<u>DataTable Functionality</u>	19.668 s	1	1	0	0	10	10	0	0
<u>Fee Functionality multiple values functionality</u>	1 m 32.259 s	5	5	0	0	50	50	0	0

Tag	Scenario				Feature			
Name	T	P	F	S	T	P	F	S
@Regression	6	6	0	0	2	2	0	0


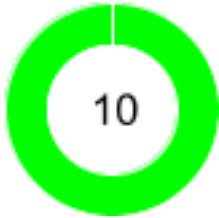


#	Feature Name	T	P	F	S	Duration
1	<u>DataTable Functionality</u>	1	1	0	0	19.668 s
2	<u>Fee Functionality multiple values functionality</u>	5	5	0	0	1 m 32.259 s

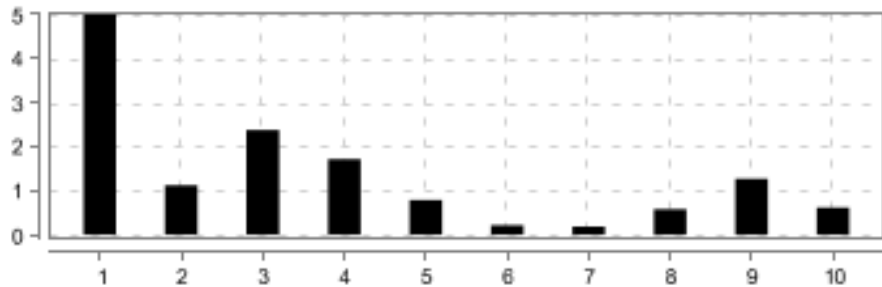
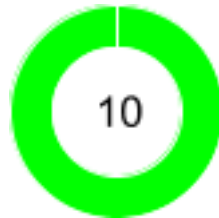


#	Feature Name	Scenario Name	T	P	F	S	Duration
1	<u>DataTable Functionality</u>	<u>Create Nationality</u>	10	10	0	0	19.663 s
2	<u>Fee Functionality multiple values functionality</u>	<u>Fee Functionality</u>	10	10	0	0	18.209 s
3	<u>Fee Functionality multiple values functionality</u>	<u>Fee Functionality</u>	10	10	0	0	18.634 s
4	<u>Fee Functionality multiple values functionality</u>	<u>Fee Functionality</u>	10	10	0	0	18.981 s
5	<u>Fee Functionality multiple values functionality</u>	<u>Fee Functionality</u>	10	10	0	0	18.190 s
6	<u>Fee Functionality multiple values functionality</u>	<u>Fee Functionality</u>	10	10	0	0	18.132 s

DataTable Functionality

PASSED	DURATION - 19.668 s	Scenarios Total - 1 Pass - 1 Fail - 0 Skip - 0		Steps Total - 10 Pass - 10 Fail - 0 Skip - 0	
/ 9:47:16.898 PM // 9:47:36.566 PM /					


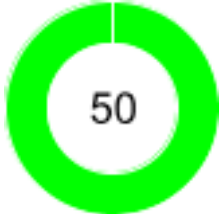
Create Nationality

<div>PASSED</div>	<div>DURATION - 19.663 s</div>	<div></div>	<div>Steps</div> <div>Total - 10</div> <div>Pass - 10</div> <div>Fail - 0</div> <div>Skip - 0</div>	<div></div>
<div>/ 9:47:16.903 PM // 9:47:36.566 PM /</div>				
<div>DataTable Functionality</div>				
<div>@Regression</div>				

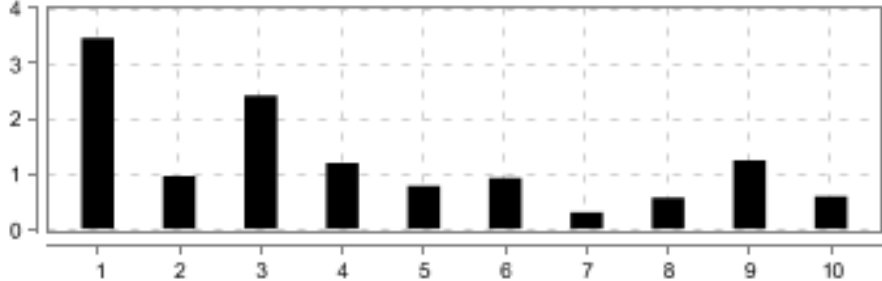
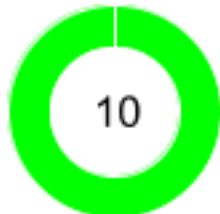
#	Step / Hook Details	Status	Duration
1	Given Navigate to Campus	PASSED	4.994 s
2	When Enter username and password and click login button	PASSED	1.121 s
3	Then User should login succesfully	PASSED	2.371 s
4	And Click on the element in LeftNav	PASSED	1.717 s
	<div>setup</div> <div>parameters</div> <div>nationalities</div>		
5	And Click on the element in Dialog		
	<div>addButton</div>		
6	And User sending the keys in Dialog Content	PASSED	0.214 s
	<div>nameInput ayse202</div>		
7	And Click on the element in Dialog	PASSED	0.186 s
	<div>saveButton</div>		
8	Then Success message should be displayed	PASSED	0.578 s

#	Step / Hook Details	Status	Duration
9	And User delete item from Dialog Content ayse202	PASSED	1.269 s
10	Then Success message should be displayed	PASSED	0.613 s

Fee Functionality multiple values functionality

PASSED	DURATION - 1 m 32.259 s	Scenarios Total - 5 Pass - 5 Fail - 0 Skip - 0		Steps Total - 50 Pass - 50 Fail - 0 Skip - 0	
/ 9:47:36.591 PM // 9:49:08.850 PM /					

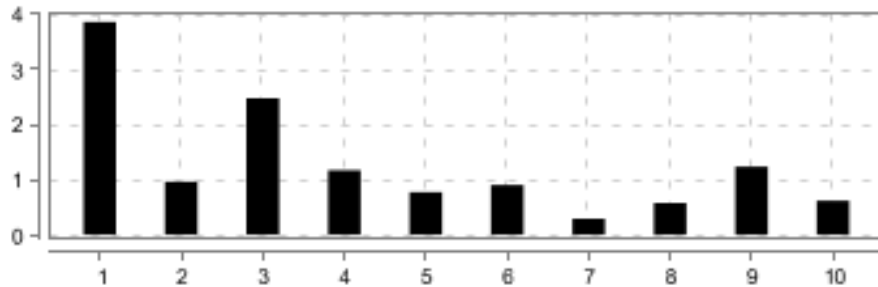
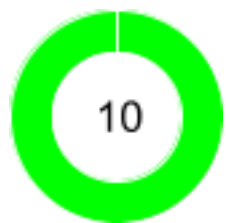
Fee Functionality

PASSED	DURATION - 18.209 s		Steps Total - 10 Pass - 10 Fail - 0 Skip - 0	
/ 9:47:36.592 PM // 9:47:54.801 PM /				
Fee Functionality multiple values functionality				
@Regression				

#	Step / Hook Details	Status	Duration
1	Given Navigate to Campus	PASSED	3.459 s
2	When Enter username and password and click login button	PASSED	0.954 s
3	Then User should login succesfully	PASSED	2.418 s
4	And Click on the element in LeftNav setup parameters fees	PASSED	1.194 s
5	And Click on the element in Dialog addButton	PASSED	0.777 s
6	And User sending the keys in Dialog Content	PASSED	0.923 s

#	Step / Hook Details	Status	Duration								
	<table><tr><td>nameInput</td><td>opp23</td></tr><tr><td>codeInput</td><td>1133</td></tr><tr><td>integrationCode</td><td>asel1</td></tr><tr><td>priorityCode</td><td>78547</td></tr></table>	nameInput	opp23	codeInput	1133	integrationCode	asel1	priorityCode	78547		
nameInput	opp23										
codeInput	1133										
integrationCode	asel1										
priorityCode	78547										
7	And Click on the element in Dialog	PASSED	0.299 s								
	<table><tr><td>toggleBar</td></tr><tr><td>saveButton</td></tr></table>			toggleBar	saveButton						
toggleBar											
saveButton											
8	Then Success message should be displayed	PASSED	0.567 s								
9	And User delete item from Dialog Content	PASSED	1.242 s								
	<table><tr><td>opp23</td></tr></table>			opp23							
opp23											
10	Then Success message should be displayed	PASSED	0.586 s								

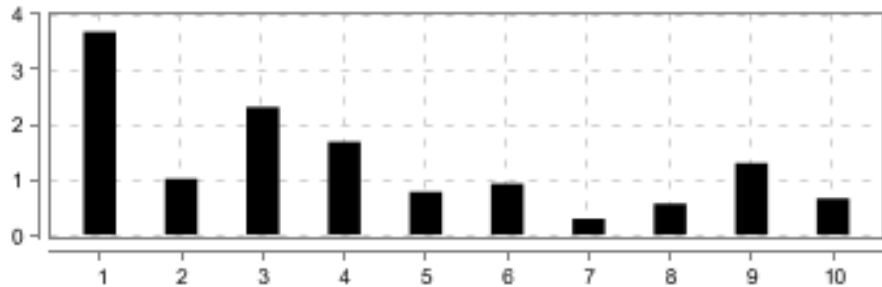
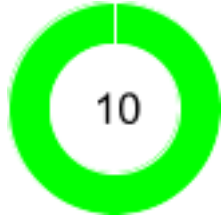
Fee Functionality

PASSED	DURATION - 18.634 s		Steps Total - 10 Pass - 10 Fail - 0 Skip - 0	
/ 9:47:54.833 PM // 9:48:13.467 PM /				
Fee Functionality multiple values functionality				
@Regression				

#	Step / Hook Details	Status	Duration
1	Given Navigate to Campus	PASSED	3.859 s
2	When Enter username and password and click login button	PASSED	0.962 s
3	Then User should login succesfully	PASSED	2.473 s
4	And Click on the element in LeftNav	PASSED	1.167 s
	setup		
	parameters		
	fees		
5	And Click on the element in Dialog	PASSED	0.771 s
	addButton		
6	And User sending the keys in Dialog Content	PASSED	0.901 s

#	Step / Hook Details	Status	Duration								
	<table><tr><td>nameInput</td><td>opp24</td></tr><tr><td>codeInput</td><td>1134</td></tr><tr><td>integrationCode</td><td>asel2</td></tr><tr><td>priorityCode</td><td>78547</td></tr></table>	nameInput	opp24	codeInput	1134	integrationCode	asel2	priorityCode	78547		
nameInput	opp24										
codeInput	1134										
integrationCode	asel2										
priorityCode	78547										
7	And Click on the element in Dialog	PASSED	0.292 s								
	<table><tr><td>toggleBar</td></tr><tr><td>saveButton</td></tr></table>			toggleBar	saveButton						
toggleBar											
saveButton											
8	Then Success message should be displayed	PASSED	0.575 s								
9	And User delete item from Dialog Content	PASSED	1.236 s								
	<table><tr><td>opp24</td></tr></table>			opp24							
opp24											
10	Then Success message should be displayed	PASSED	0.615 s								

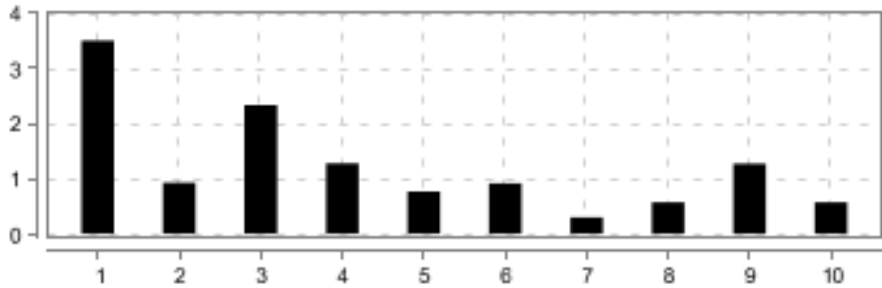
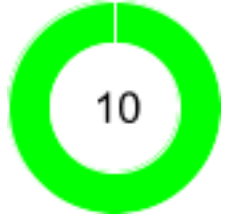
Fee Functionality

PASSED	DURATION - 18.981 s		Steps Total - 10 Pass - 10 Fail - 0 Skip - 0	
/ 9:48:13.499 PM // 9:48:32.480 PM /				
Fee Functionality multiple values functionality				
@Regression				

#	Step / Hook Details	Status	Duration
1	Given Navigate to Campus	PASSED	3.681 s
2	When Enter username and password and click login button	PASSED	1.016 s
3	Then User should login succesfully	PASSED	2.315 s
4	And Click on the element in LeftNav	PASSED	1.686 s
	setup		
	parameters		
	fees		
5	And Click on the element in Dialog	PASSED	0.779 s
	addButton		
6	And User sending the keys in Dialog Content	PASSED	0.925 s

#	Step / Hook Details	Status	Duration								
	<table><tr><td>nameInput</td><td>opp25</td></tr><tr><td>codeInput</td><td>1135</td></tr><tr><td>integrationCode</td><td>asel3</td></tr><tr><td>priorityCode</td><td>78548</td></tr></table>	nameInput	opp25	codeInput	1135	integrationCode	asel3	priorityCode	78548		
nameInput	opp25										
codeInput	1135										
integrationCode	asel3										
priorityCode	78548										
7	And Click on the element in Dialog	PASSED	0.292 s								
	<table><tr><td>toggleBar</td></tr><tr><td>saveButton</td></tr></table>			toggleBar	saveButton						
toggleBar											
saveButton											
8	Then Success message should be displayed	PASSED	0.565 s								
9	And User delete item from Dialog Content	PASSED	1.299 s								
	<table><tr><td>opp25</td></tr></table>			opp25							
opp25											
10	Then Success message should be displayed	PASSED	0.661 s								

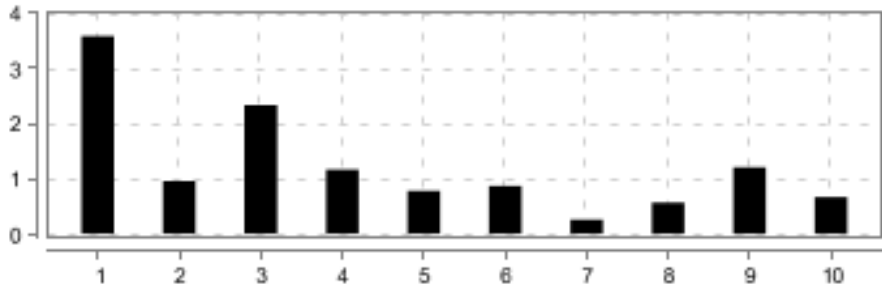
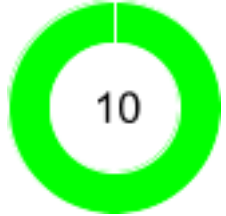
Fee Functionality

PASSED	DURATION - 18.190 s		Steps Total - 10 Pass - 10 Fail - 0 Skip - 0	
/ 9:48:32.504 PM // 9:48:50.694 PM /				
Fee Functionality multiple values functionality				
@Regression				

#	Step / Hook Details	Status	Duration
1	Given Navigate to Campus	PASSED	3.503 s
2	When Enter username and password and click login button	PASSED	0.926 s
3	Then User should login succesfully	PASSED	2.333 s
4	And Click on the element in LeftNav	PASSED	1.276 s
	setup		
	parameters		
	fees		
5	And Click on the element in Dialog	PASSED	0.768 s
	addButton		
6	And User sending the keys in Dialog Content	PASSED	0.914 s

#	Step / Hook Details	Status	Duration								
	<table><tr><td>nameInput</td><td>opp26</td></tr><tr><td>codeInput</td><td>1136</td></tr><tr><td>integrationCode</td><td>asel4</td></tr><tr><td>priorityCode</td><td>78549</td></tr></table>	nameInput	opp26	codeInput	1136	integrationCode	asel4	priorityCode	78549		
nameInput	opp26										
codeInput	1136										
integrationCode	asel4										
priorityCode	78549										
7	And Click on the element in Dialog	PASSED	0.297 s								
	<table><tr><td>toggleBar</td></tr><tr><td>saveButton</td></tr></table>			toggleBar	saveButton						
toggleBar											
saveButton											
8	Then Success message should be displayed	PASSED	0.572 s								
9	And User delete item from Dialog Content	PASSED	1.270 s								
	<table><tr><td>opp26</td></tr></table>			opp26							
opp26											
10	Then Success message should be displayed	PASSED	0.568 s								

Fee Functionality

PASSED	DURATION - 18.132 s		Steps Total - 10 Pass - 10 Fail - 0 Skip - 0	
/ 9:48:50.718 PM // 9:49:08.850 PM /				
Fee Functionality multiple values functionality				
@Regression				

#	Step / Hook Details	Status	Duration
1	Given Navigate to Campus	PASSED	3.583 s
2	When Enter username and password and click login button	PASSED	0.957 s
3	Then User should login succesfully	PASSED	2.335 s
4	And Click on the element in LeftNav	PASSED	1.166 s
	setup		
	parameters		
	fees		
5	And Click on the element in Dialog	PASSED	0.776 s
	addButton		
6	And User sending the keys in Dialog Content	PASSED	0.868 s

#	Step / Hook Details	Status	Duration								
	<table><tr><td>nameInput</td><td>opp27</td></tr><tr><td>codeInput</td><td>1137</td></tr><tr><td>integrationCode</td><td>asel5</td></tr><tr><td>priorityCode</td><td>78549</td></tr></table>	nameInput	opp27	codeInput	1137	integrationCode	asel5	priorityCode	78549		
nameInput	opp27										
codeInput	1137										
integrationCode	asel5										
priorityCode	78549										
7	And Click on the element in Dialog	PASSED	0.258 s								
	<table><tr><td>toggleBar</td></tr><tr><td>saveButton</td></tr></table>			toggleBar	saveButton						
toggleBar											
saveButton											
8	Then Success message should be displayed	PASSED	0.566 s								
9	And User delete item from Dialog Content	PASSED	1.206 s								
	<table><tr><td>opp27</td></tr></table>			opp27							
opp27											
10	Then Success message should be displayed	PASSED	0.664 s								