

- ☐ Central
- ☐ East
- ☐ South
- ☐ West

286.40K

Sum of Profit

442.53K

Pure Profit

-156.13K

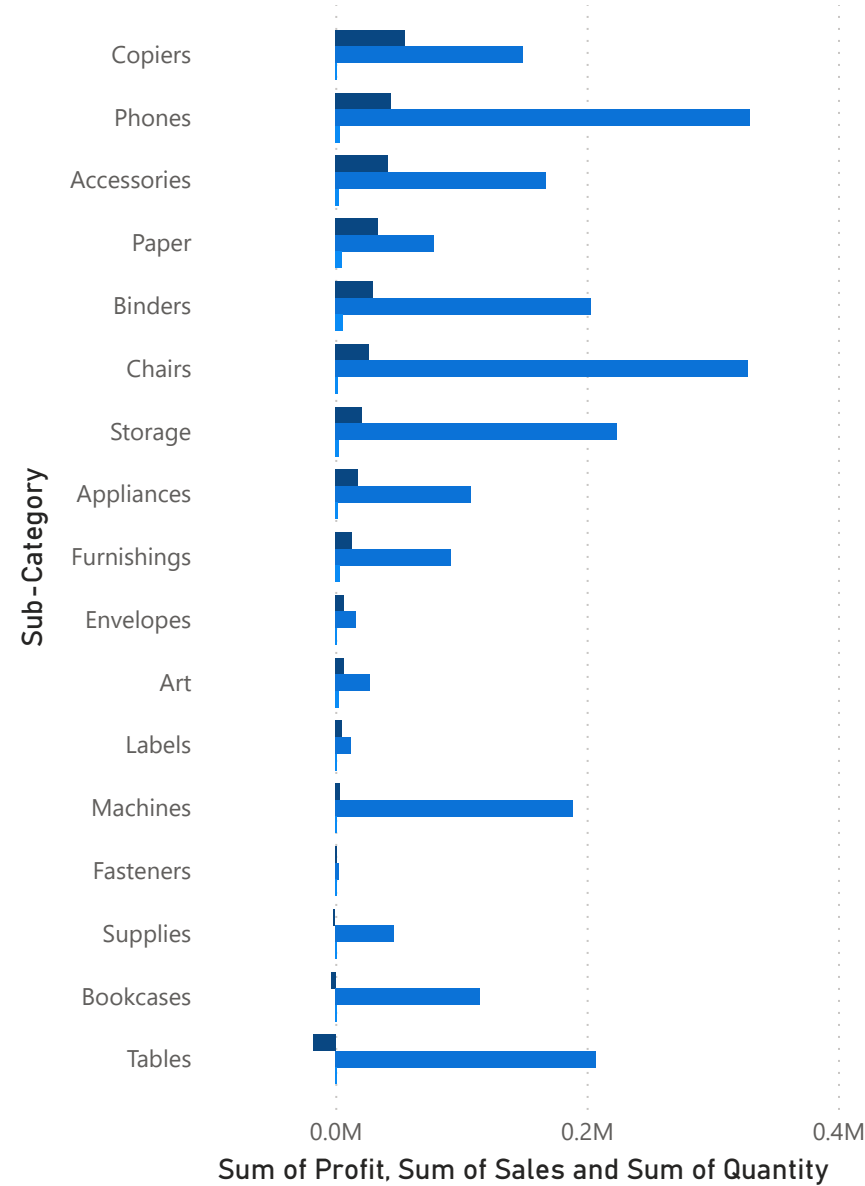
Loss

2.30M

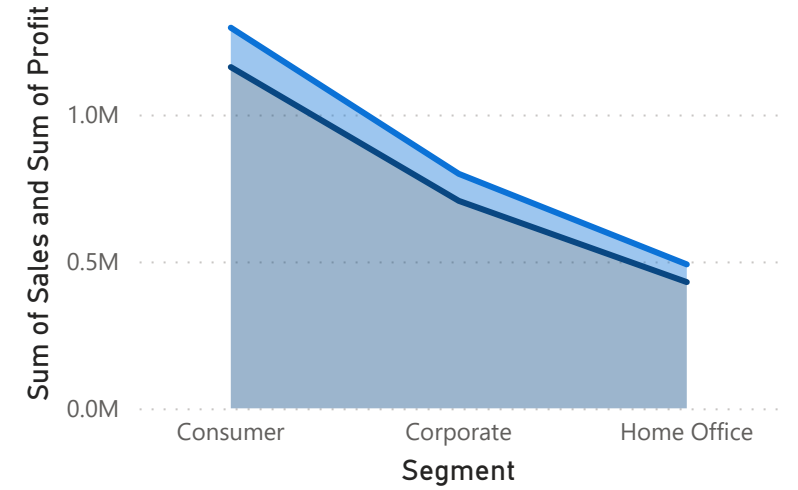
Sum of Sales

Sub-Category

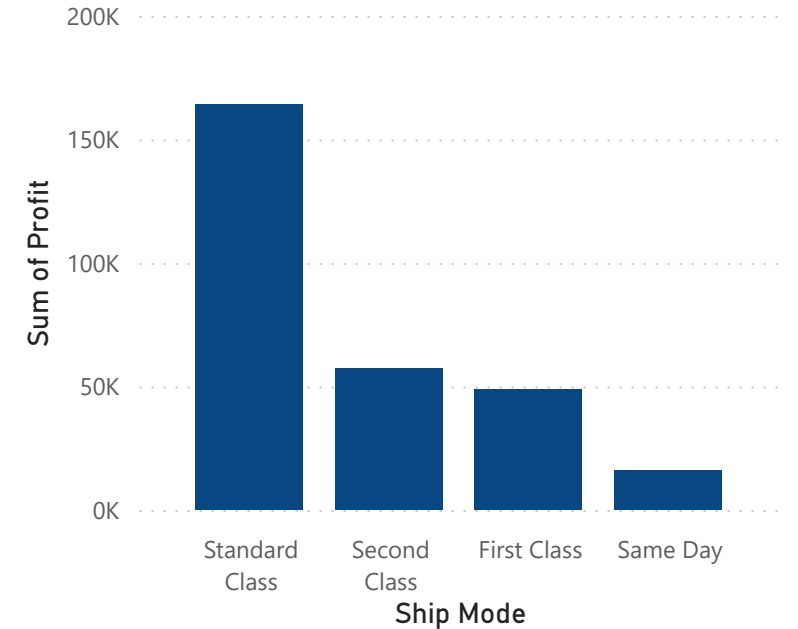
Sum of Profit Sum of Sales Sum of Quantity



Sum of Sales Sum of Profit

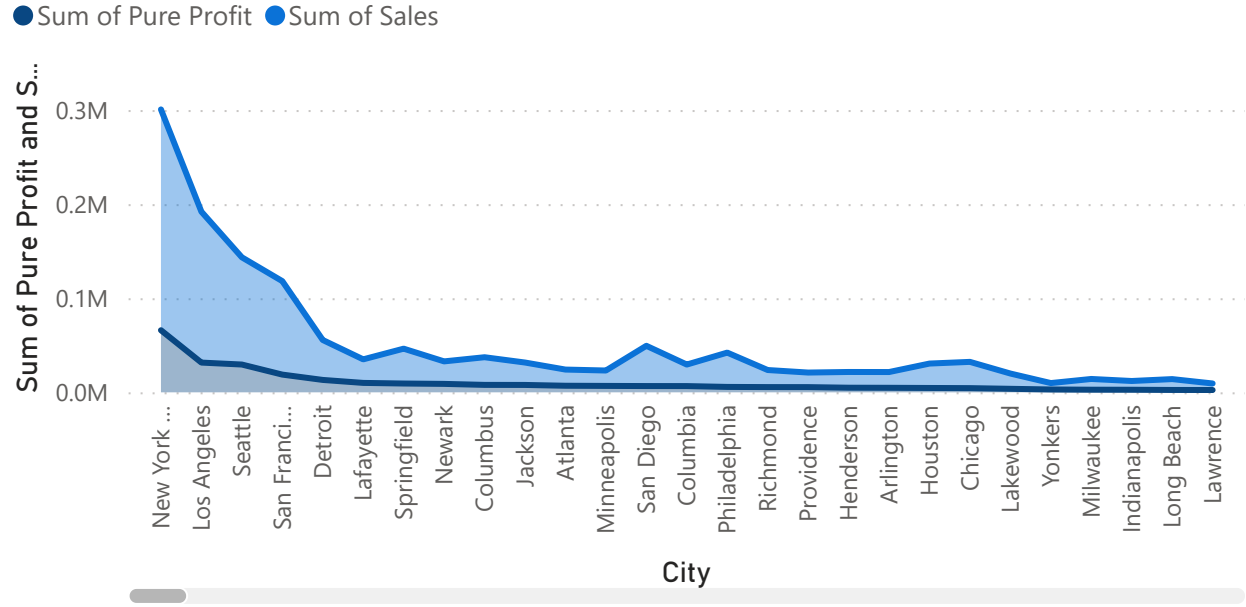


Sum of Profit by Ship Mode

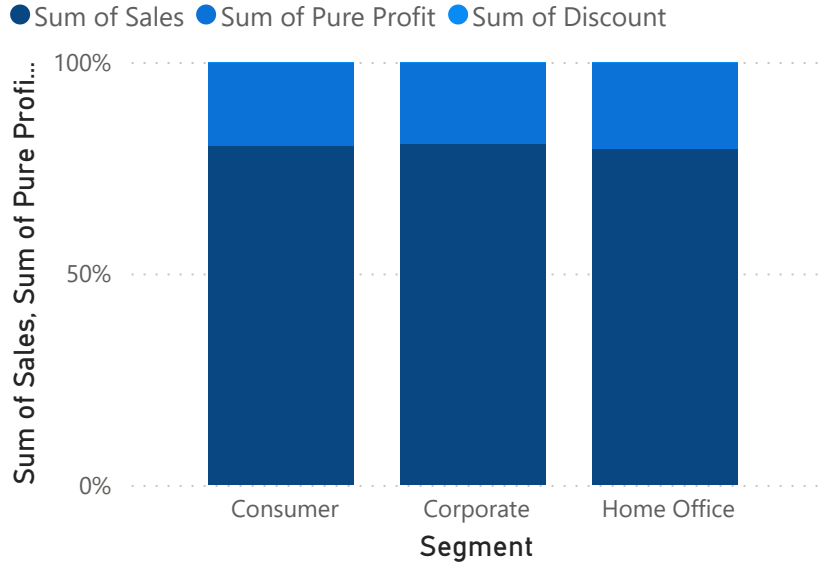


- State
- ☐ Alabama
 - ☐ Arizona
 - ☐ Arkansas
 - ☐ California
 - ☐ Colorado
 - ☐ Connecticut
 - ☐ Delaware
 - ☐ District of Columbia
 - ☐ Florida
 - ☐ Georgia
 - ☐ Idaho
 - ☐ Illinois
 - ☐ Indiana
 - ☐ Iowa
 - ☐ Kansas
 - ☐ Kentucky
 - ☐ Louisiana
 - ☐ Maine
 - ☐ Maryland
 - ☐ Massachusetts
 - ☐ Michigan
 - ☐ Minnesota
 - ☐ Mississippi

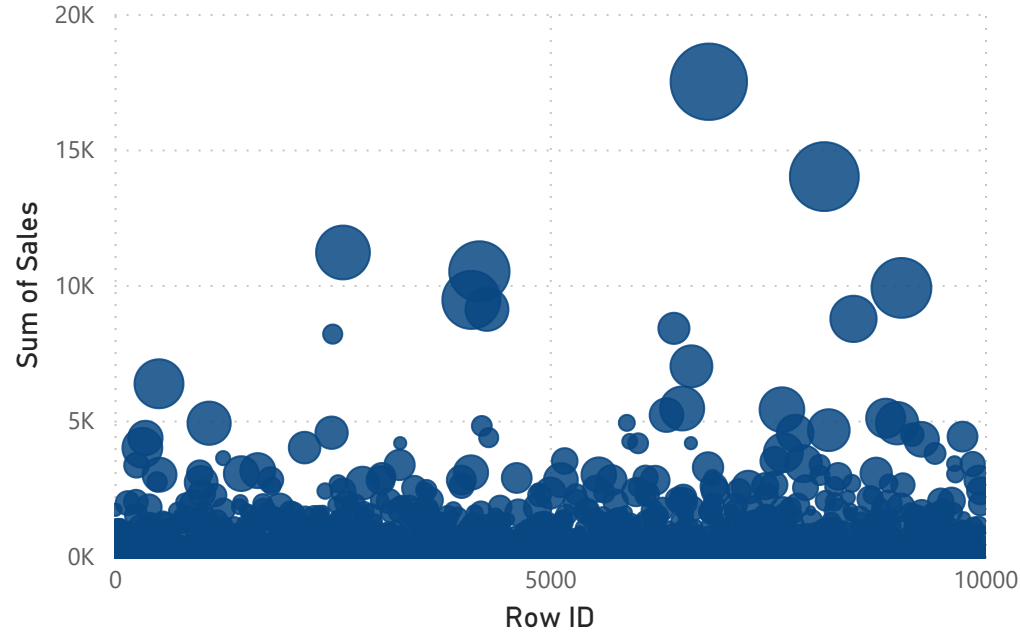
Sum of Pure Profit and Sum of Sales by City



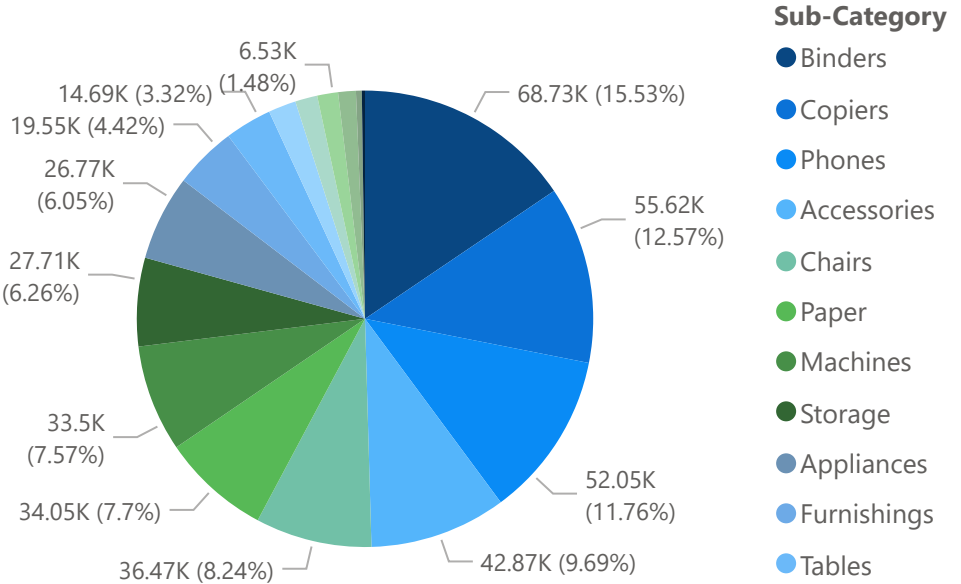
Sum of Sales, Sum of Pure Profit and Sum of Discount by Segment



Sum of Sales and Sum of Pure Profit by Row ID



Sum of Pure Profit by Sub-Category



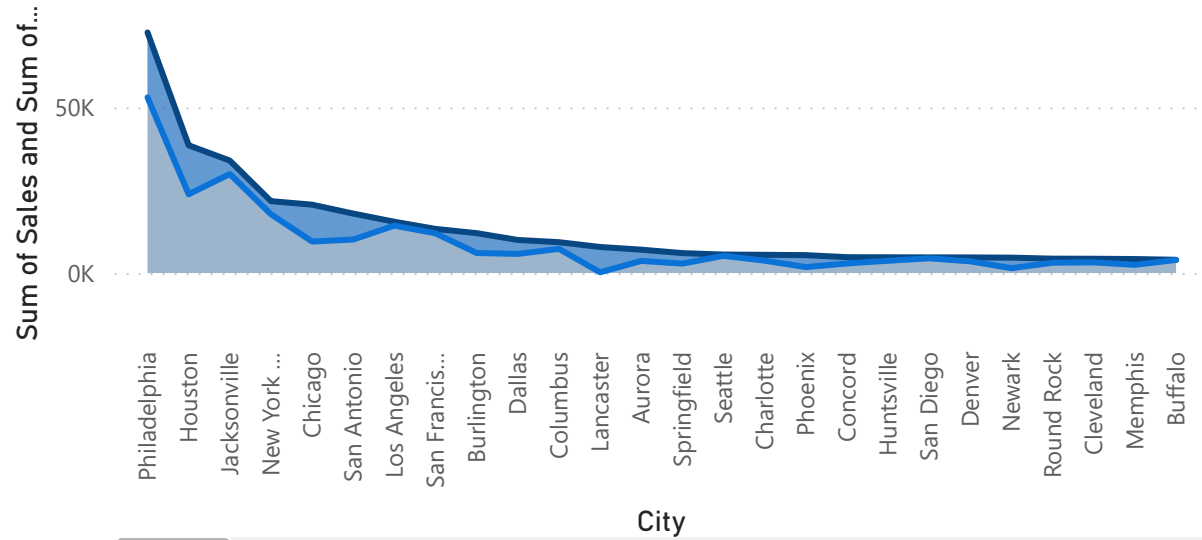
 Auto recovery contains some recovered files that haven't been opened.

[View recovered files](#)

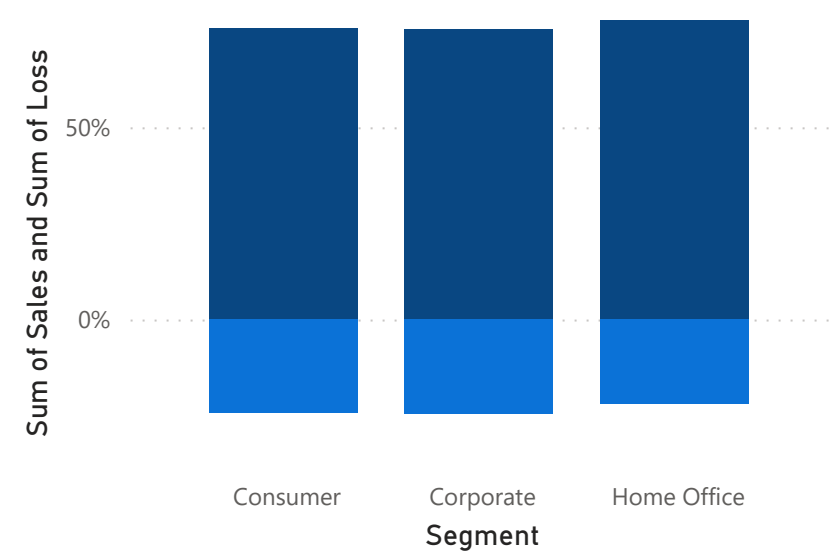


- State
- ☐ Alabama
 - ☐ Arizona
 - ☐ California
 - ☐ Colorado
 - ☐ Connecticut
 - ☐ Delaware
 - ☐ Florida
 - ☐ Illinois
 - ☐ Indiana
 - ☐ Kentucky
 - ☐ Maryland
 - ☐ Massachusetts
 - ☐ Michigan
 - ☐ Minnesota
 - ☐ Mississippi
 - ☐ Nevada
 - ☐ New Hampshire
 - ☐ New Jersey
 - ☐ New Mexico
 - ☐ New York
 - ☐ North Carolina
 - ☐ Ohio
 - ☐ Oregon

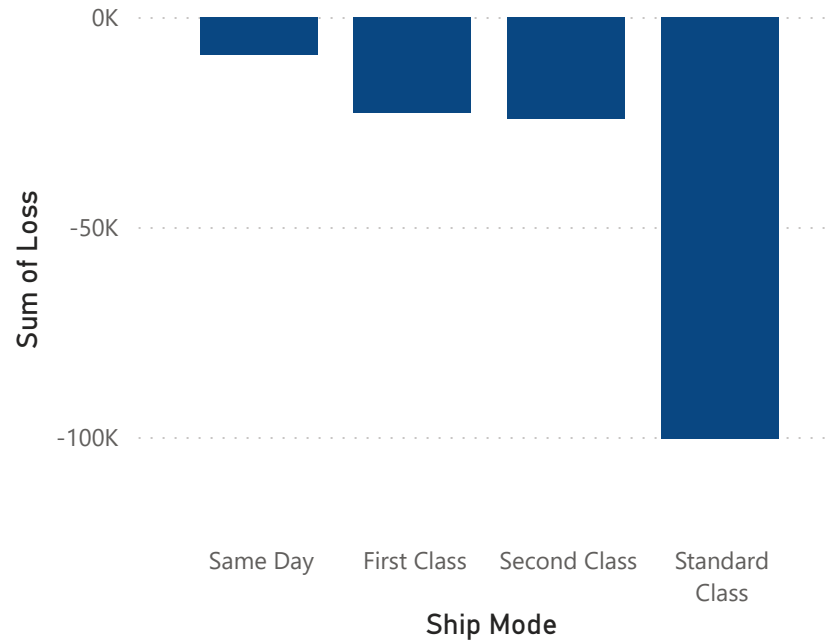
● Sum of Sales ● Sum of Loss



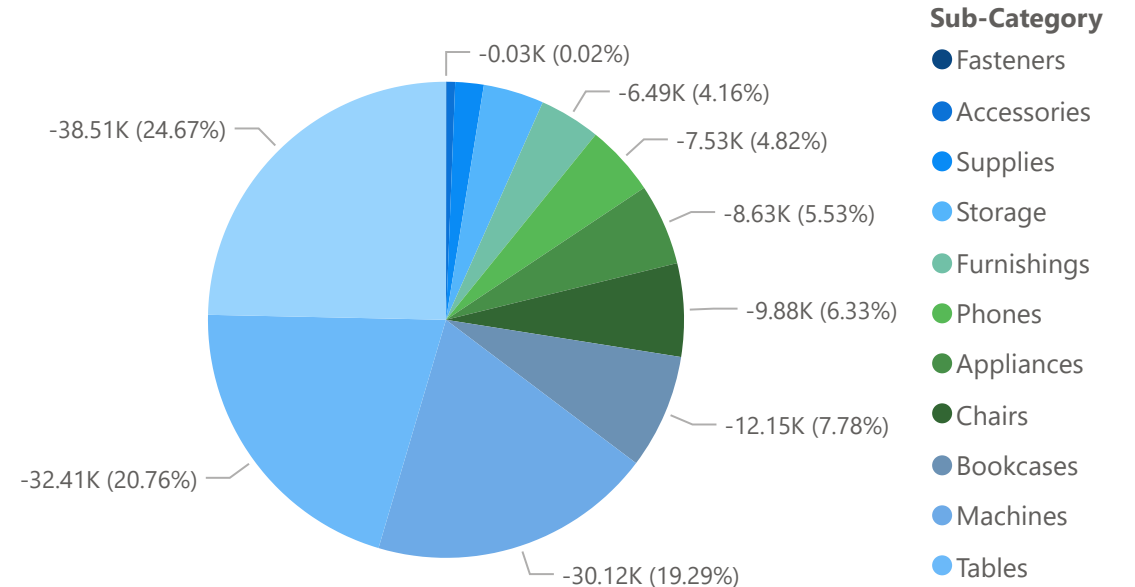
● Sum of Sales ● Sum of Loss



Sum of Loss by Ship Mode



Sum of Loss by Sub-Category



Sub-Category

- Fasteners
- Accessories
- Supplies
- Storage
- Furnishings
- Phones
- Appliances
- Chairs
- Bookcases
- Machines
- Tables

- City
- ☐ Aberdeen
 - ☐ Abilene
 - ☐ Allen
 - ☐ Amarillo
 - ☐ Ann Arbor
 - ☐ Apple Valley
 - ☐ Appleton
 - ☐ Arlington
 - ☐ Arlington Heights
 - ☐ Aurora
 - ☐ Austin
 - ☐ Baytown
 - ☐ Beaumont
 - ☐ Bedford
 - ☐ Bloomington
 - ☐ Bolingbrook
 - ☐ Broken Arrow
 - ☐ Brownsville
 - ☐ Bryan
 - ☐ Buffalo Grove
 - ☐ Burlington
 - ☐ Canton

Sum of Profit

39.71K

Central Pure Profit

96.02K

Central Loss

-56.31K

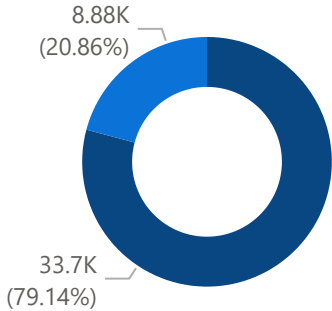
Sum of Sales

501.24K

Sum of Profit by Sub-Category and Sales



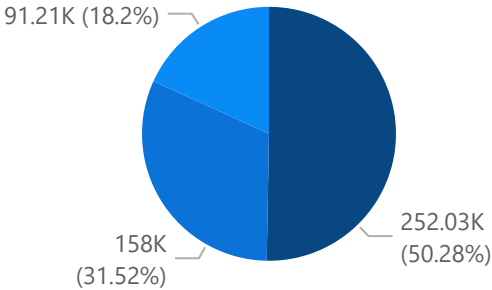
Sum of Profit by Category



Category

- Technology
- Office Supplies
- Furniture

Sum of Sales and Sum of Sales by Segment



Segment

- Consumer
- Corporate
- Home Office