

Revenue

1.69bn

0.20%

RevPAR

7.34K

0.00

DSRN

2.53K

0.00

Occupancy%

57.79%

0.00

ADR

12.70K

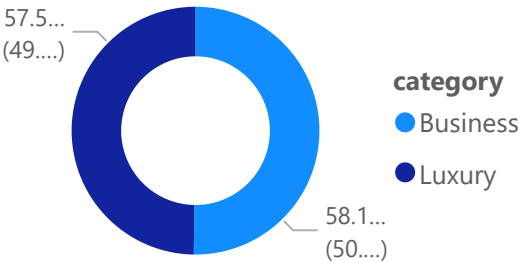
0.00

Realisation%

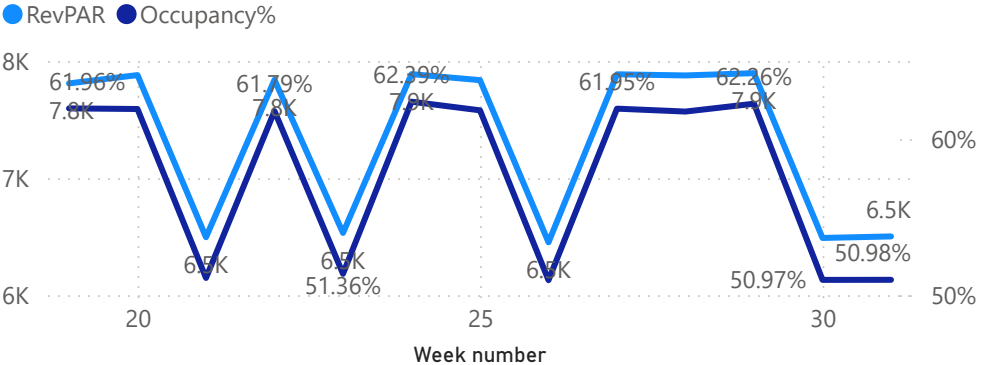
70.14%

0.00

Occupancy% by category

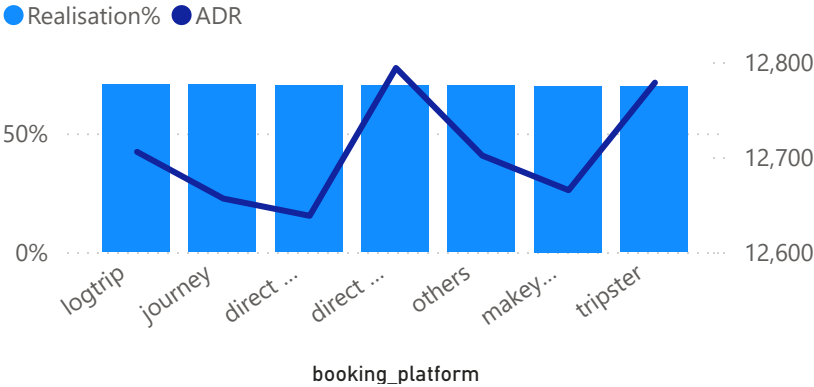


RevPAR and Occupancy% by week



| weekend | RevPAR | Occupancy% | ADR | Realisation% |
|---------|----------|------------|-----------|--------------|
| Weekend | 7,971.63 | 62.64% | 12,725.49 | 70.59% |
| Weekday | 7,082.53 | 55.85% | 12,682.41 | 69.94% |
| Total | 7,336.56 | 57.79% | 12,695.75 | 70.14% |

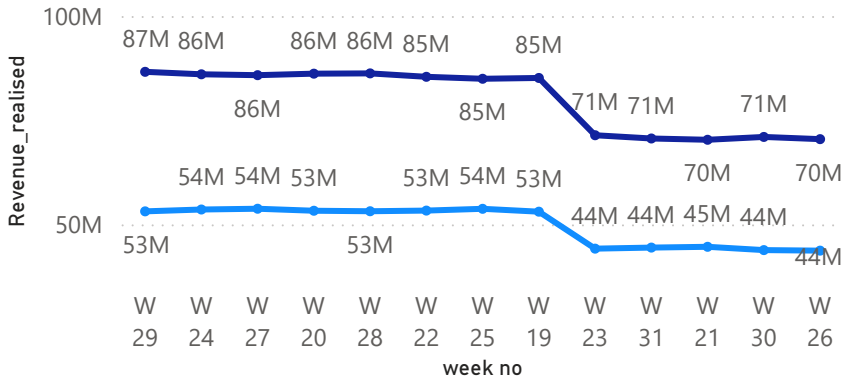
Realisation% and ADR by booking_platform



| ID | Atliq | City | Revenue | Bookings | RevPAR | Occupancy% | ADR | DSRN | DBRN | DURN | Real |
|-------|---------|-----------|---------|----------|--------|------------|-----|-------|-------|-------|------|
| 19558 | Grands | Bangalore | 54M | 4316 | 5.5K | 44% | 12K | 107 | 47 | 33 | 70 |
| 19559 | Exotica | Bangalore | 59M | 4645 | 6.9K | 54% | 13K | 95 | 51 | 36 | 70 |
| 19560 | City | Bangalore | 81M | 5904 | 9.0K | 66% | 14K | 99 | 65 | 45 | 69 |
| 19561 | Blu | Bangalore | 72M | 5669 | 6.8K | 53% | 13K | 117 | 62 | 43 | 70 |
| 19562 | Bay | Bangalore | 81M | 5736 | 9.3K | 66% | 14K | 96 | 63 | 44 | 70 |
| 19563 | Palace | Bangalore | 68M | 5347 | 6.8K | 53% | 13K | 110 | 59 | 41 | 69 |
| 16558 | Grands | Delhi | 36M | 3114 | 7.5K | 66% | 11K | 52 | 34 | 24 | 70 |
| 16560 | City | Delhi | 54M | 4635 | 6.3K | 54% | 12K | 95 | 51 | 36 | 70 |
| 16561 | Blu | Delhi | 57M | 4362 | 8.6K | 66% | 13K | 73 | 48 | 33 | 70 |
| 16562 | Bay | Delhi | 56M | 4762 | 6.3K | 53% | 12K | 98 | 52 | 36 | 69 |
| 16563 | Palace | Delhi | 88M | 7054 | 8.3K | 66% | 12K | 117 | 78 | 54 | 70 |
| 18558 | Grands | Hyderabad | 46M | 4420 | 5.5K | 53% | 10K | 91 | 49 | 34 | 70 |
| 18559 | Exotica | Hyderabad | 47M | 5192 | 4.1K | 45% | 9K | 128 | 57 | 40 | 70 |
| 18560 | City | Hyderabad | 60M | 6553 | 6.1K | 66% | 9K | 109 | 72 | 51 | 70 |
| 18561 | Blu | Hyderabad | 55M | 6374 | 5.7K | 65% | 9K | 107 | 70 | 49 | 70 |
| 18562 | Bay | Hyderabad | 68M | 7316 | 6.3K | 66% | 8K | 121 | 88 | 56 | 70 |
| Total | | | 1688M | 132939 | 7.3K | 58% | 13K | 2,528 | 1,461 | 1,025 | 70 |

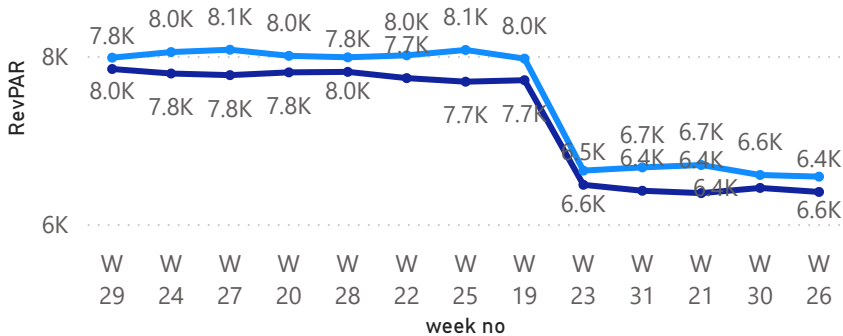
Revenue realised by week and category

category ● Business ● Luxury



RevPAR by week and category

category ● Business ● Luxury



ADR by booking_platform



Realisation% by booking_platform

