

# Super Store Sales Analysis

Sales

\$1.6M

Profit

\$175K

Quantity

22.32K

Average Delivery

4

Category

Sum of Profit

Sum of Sales

Technology

\$90,458.2486

\$4,70,587.991

Office Supplies

\$74,797.2461

\$6,43,707.687

Furniture

\$10,006.6112

\$4,51,508.6452

Total

\$1,75,262.1059

\$15,65,804.3232

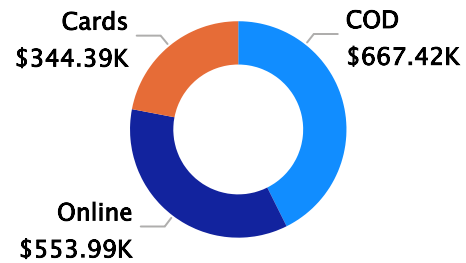
Central

South

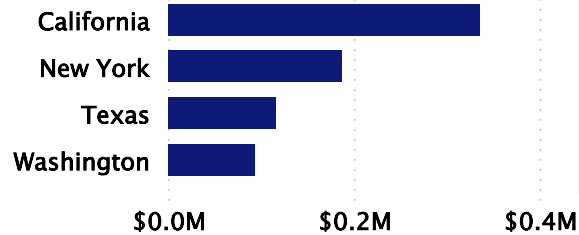
East

West

## Sales by Payment Mode

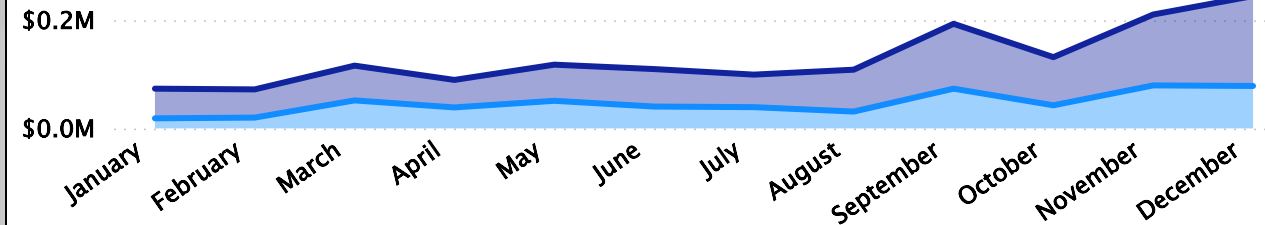


## Sum of Sales by State

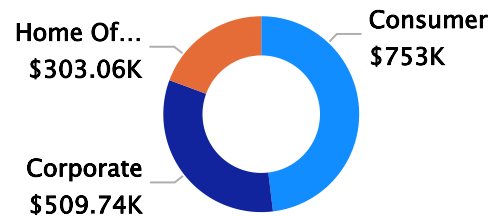


## Sales by Month and Year

Year ● 2019 ● 2020



## Sales by Segment

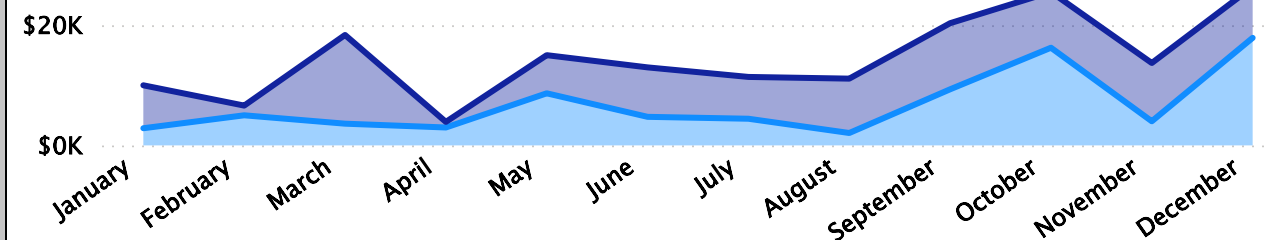


## Sales by Sub-Category

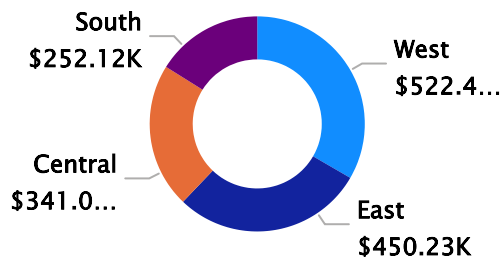


## Sales by Month and Year

Year ● 2019 ● 2020



## Sales by Region



## Sales by Ship Mode

