



Overview

Energy Consumption Dashboard

15.84M 210M

Total cost

Unit Consumed

Consumption types

All

City

All

Building

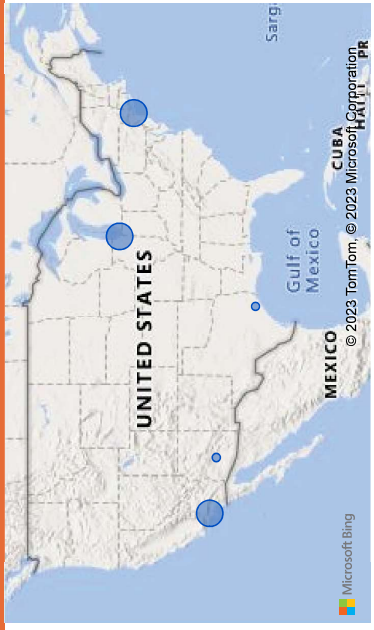
All

Date

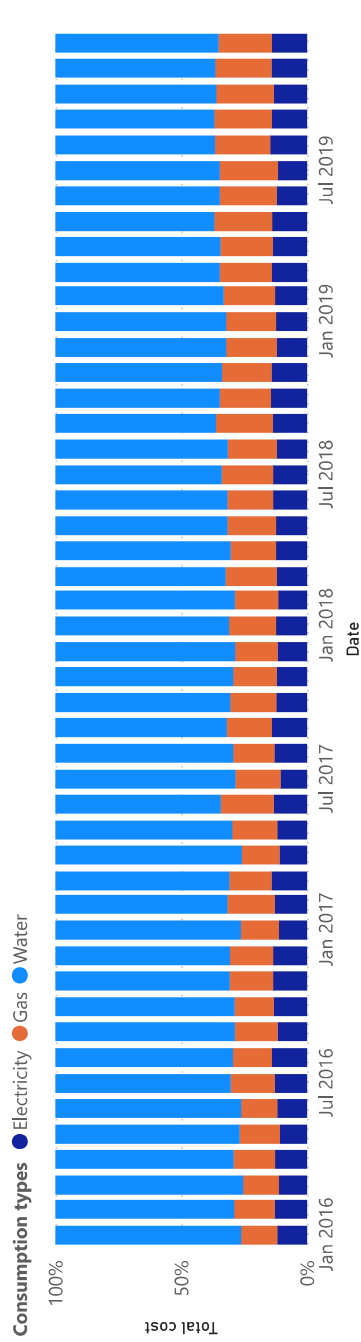
1/1/2016

12/1/2019

Total cost by City



Total cost by Date and Consumption types

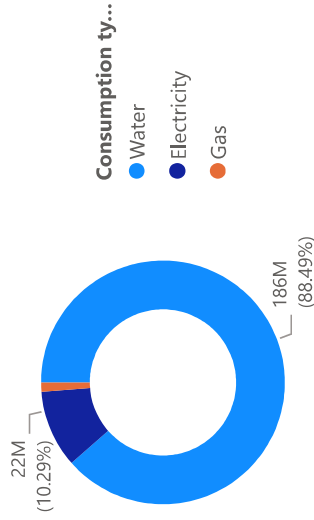


Summary

At 4,335,044.42, New York had the highest Total cost and was 200.85% higher than Houston, which had the lowest Total cost at 1,440,927.74.

Across all 5 City, Total cost ranged from 1,440,927.74 to 4,335,044.42.

Unit Consumed by Consumption types



Unit Consumed by Building

