

# HR ANALYTICS DASHBOARD

Human Resources

Research & Development

Sales

TOTAL  
EMPLOYEES  
1470

ATTRITION  
237

ATTRITION RATE  
16%

AVERAGE AGE  
37

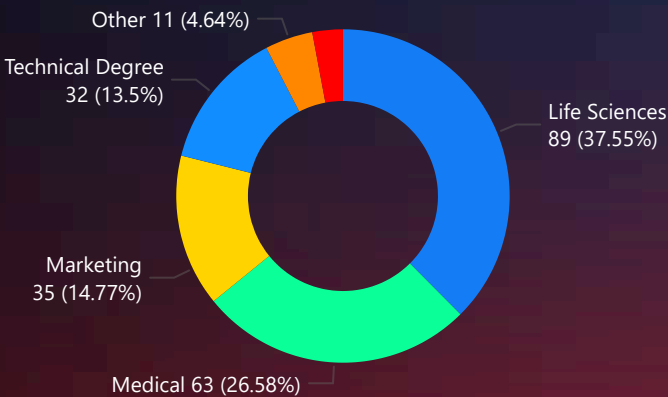
AVERAGE INCOME  
6.5K

AVERAGE  
WORKING YEARS  
7

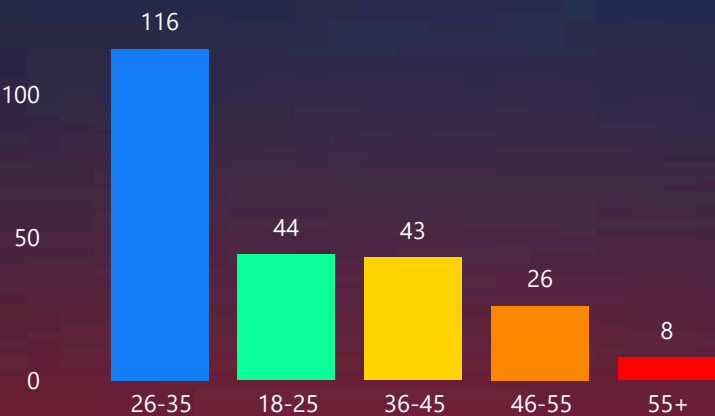
Female

Male

Attrition by Education Field



Attrition by Age Group

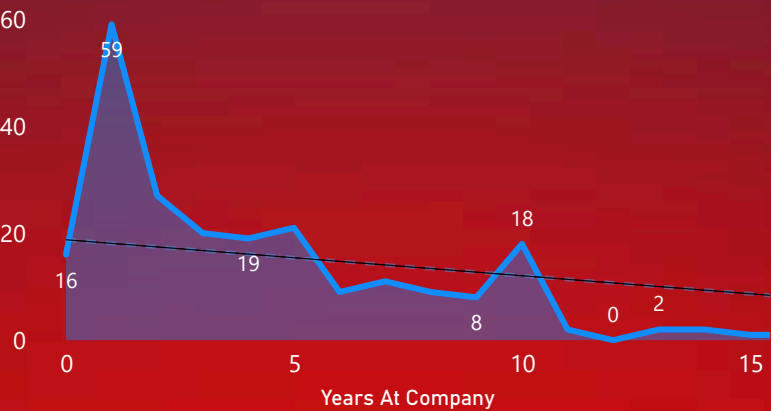


JobRole	1	2	3	4	Total
Sales Representative	7	10	9	7	33
Sales Executive	16	9	18	14	57
Research Scientist	13	10	15	9	47
Research Director	0	1	1	0	2
Manufacturing Director	2	2	4	2	10
Manager	1	2	1	1	5
Laboratory Technician	20	8	21	13	62
Human Resources	5	2	3	2	12
Healthcare Representative	2	2	1	4	9
Total	66	46	73	52	237

Attrition by Salary Slab



Attrition by Years At Company



Attrition by Job Role

