

HOME



# PIZZA DASHBOARD



BEST / WORST

order\_date

01-01-2015

31-12-2015

817.86K

total revenue

21K

total order

50K

total pizza sold

38.31

avg order value

2.32

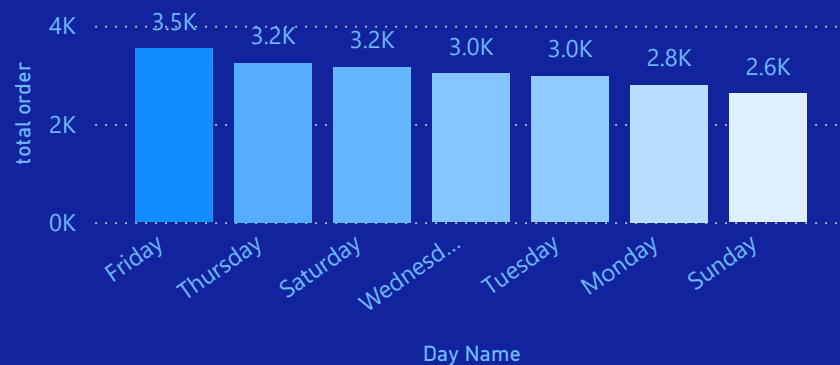
avg pizza per order

pizza\_category

All

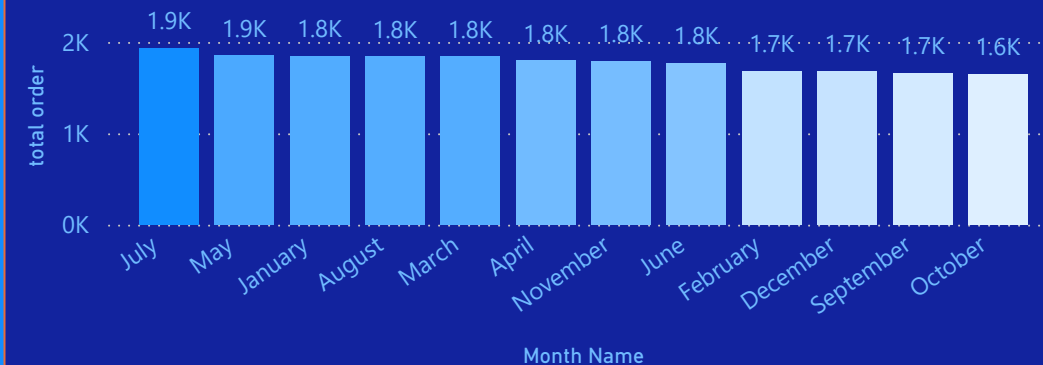
total order by Day Name

total order 2.62K 3.54K

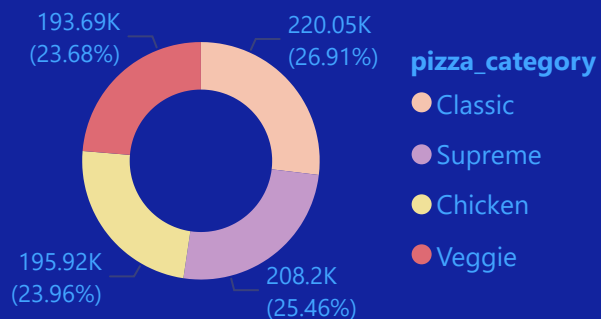


total order by Month Name

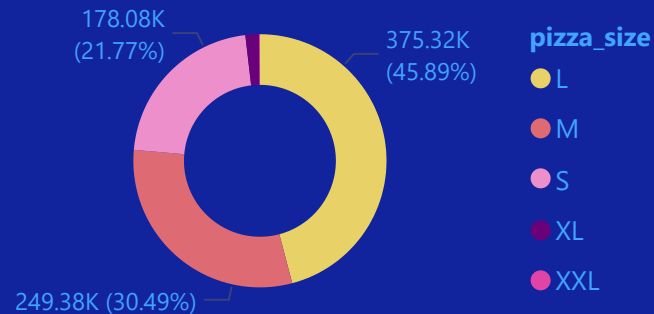
total order 1.65K 1.94K




total revenue by pizza\_category



total revenue by pizza\_size



total pizza sold by pizza\_category



HOME



# PIZZA DASHBOARD



BEST / WORST

order\_date

01-01-2015

31-12-2015

817.86K

total revenue

21K

total order

50K

total pizza sold

38.31

avg order value

2.32

avg pizza per order

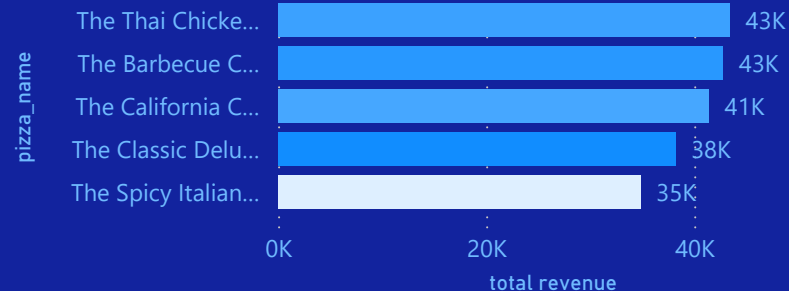
pizza\_category

All



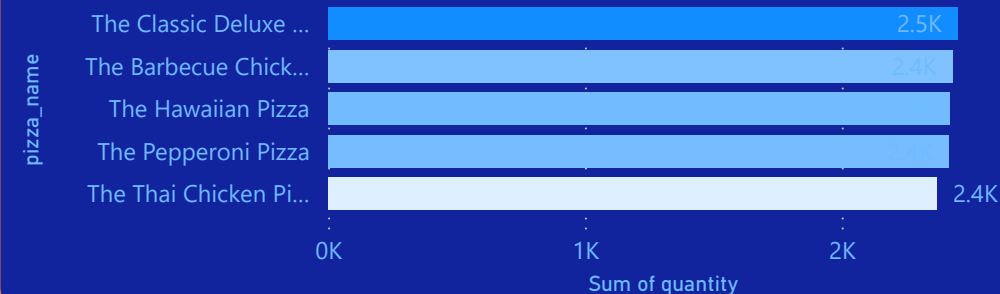
## Top 5 Pizza by revenue

total order 1.82K 2.33K




## Top 5 Pizza by quantity

total order 2.23K 2.33K



## Bottom 5 Pizza by revenue

total order 480 976



## Bottom 5 Pizza by quantity

total order 480 941

