

# HR Analytics Dashboard

Department

Human Resources

Research & Development

Sales

961

Count of EmpID

133

Sum of Attritioncount

13.81%

AttritionRate

37.04

Average of Age

6.3K

Average of MonthlyIncome

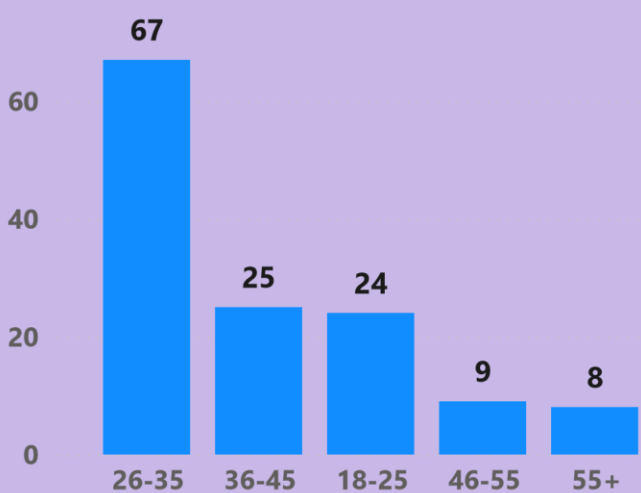
6.9

Average of YearsAtCom...

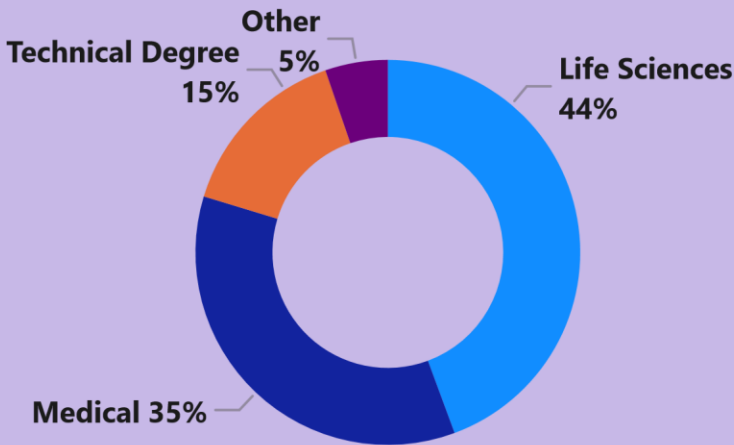
## Attribution by Job Satisfaction

JobRole	1	2	3	4	Total
Healthcare Representative	2	2	1	4	9
Laboratory Technician	20	8	21	13	62
Manager	1	1	1	0	3
Manufacturing Director	2	2	4	2	10
Research Director	0	1	1	0	2
Research Scientist	13	10	15	9	47
Total	38	24	43	28	133

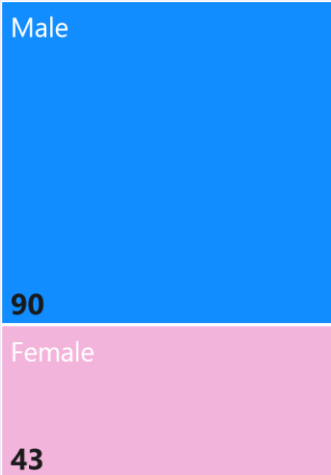
## Sum of Attritioncount by AgeGroup



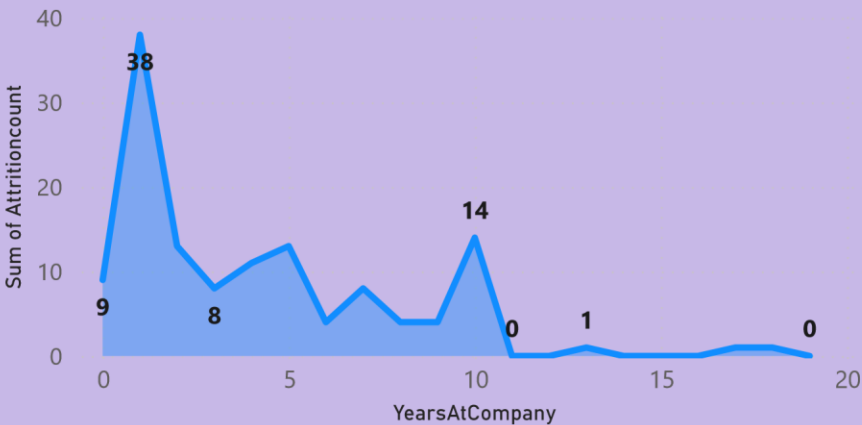
## Sum of Attritioncount by EducationField



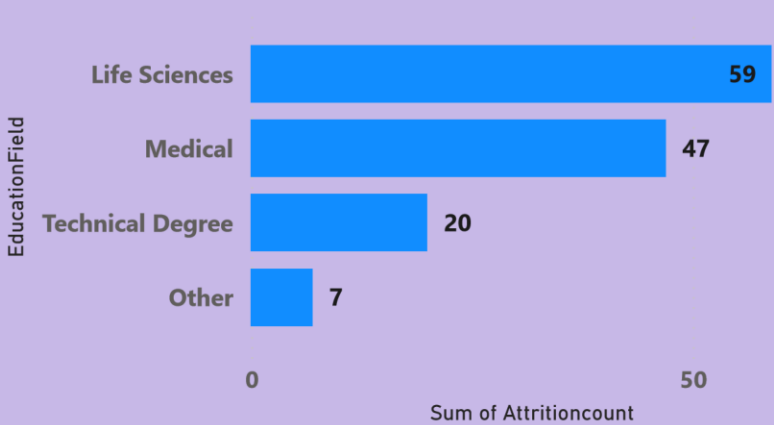
## Sum of Attritioncount by Gender



## Sum of Attritioncount by YearsAtCompany



## Sum of Attritioncount by EducationField



## Sum of Attritioncount by SalarySlab

