

Credit Card Transaction Report

Revenue

55M

Total Interest

7.8M

Amount

44.5M

Transaction
Count

656K

Card_Category	Sum of Revenue	Sum of Total_Trans_Amt	Sum of Interest_Earned
---------------	----------------	------------------------	------------------------

Blue	46139398	36957875	64,95,887.74
------	----------	----------	--------------

Gold	2454072	2024078	3,73,784.16
------	---------	---------	-------------

Platinum	1135608	953314	1,61,629.05
----------	---------	--------	-------------

Silver	5586332	4586746	8,12,081.28
--------	---------	---------	-------------

Total	55315410	44522013	78,43,382.23
-------	----------	----------	--------------

Q4

Q3

Q2

Q1

Week_Start_Date

All

Silver

Blue

Gold

Platinum

F

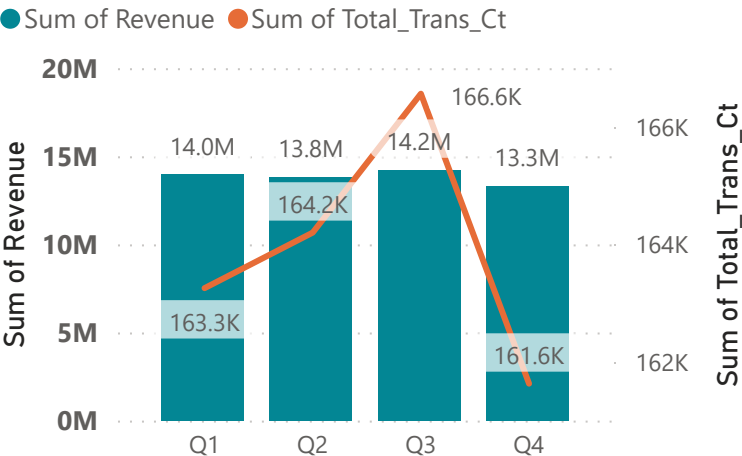
M

Med

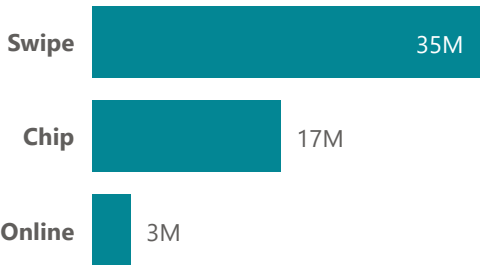
Low

High

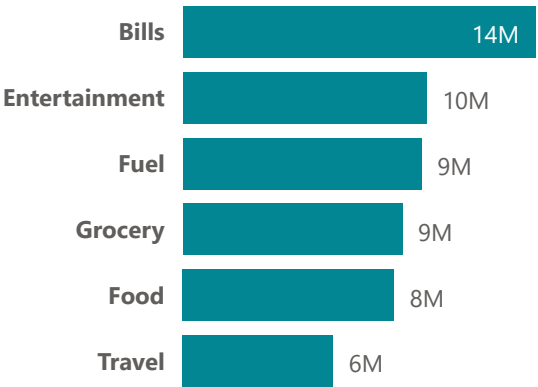
Revenue &Total Tranaction Count



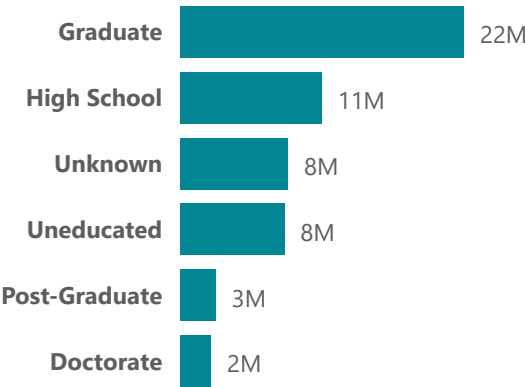
Revenue by Use Chip



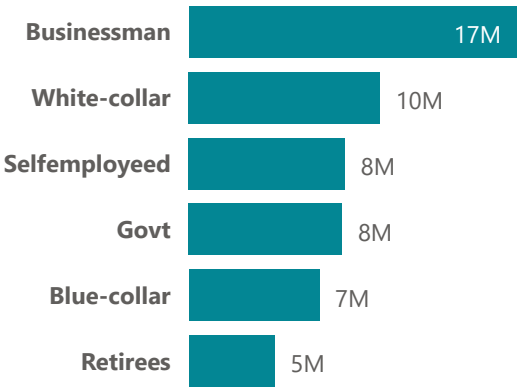
Revenue by Expenditure Type



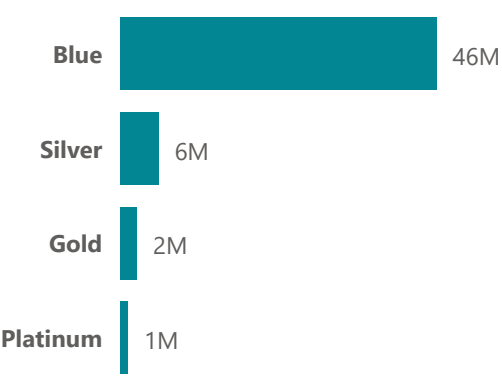
Revenue by Education



Revenue by Job



Revenue by Card Category



Credit Card Customer Report

Revenue

55M

Total Interest

7.8M

CSS

3.19

Income

575.9M

Q4

Q3

Q2

Q1

M

F

Week_Start_Date

All

Silver

Blue

Gold

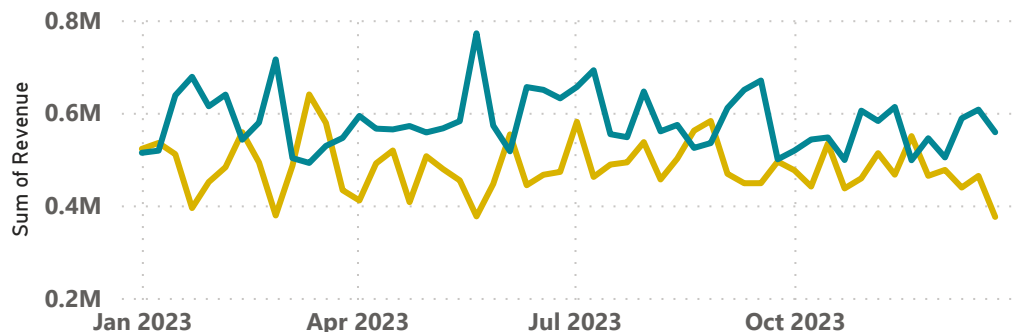
Platinum

Swipe

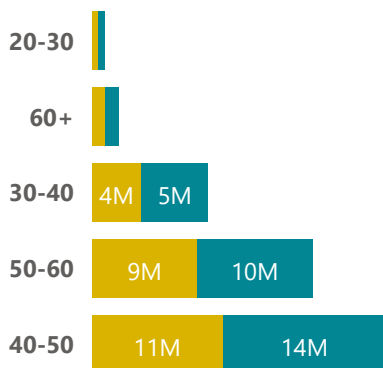
Online

Chip

Revenue by Week

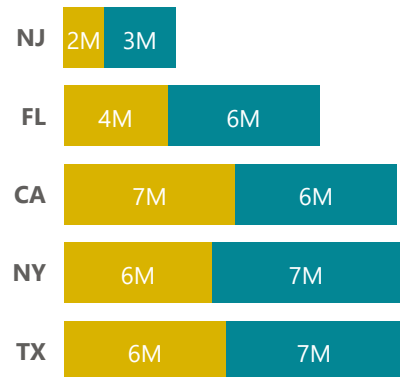


Revenue by Age

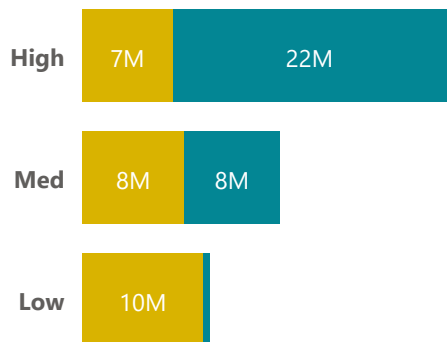


Customer_Job	Sum of Revenue	Sum of Interest_Earned	Sum of Income
Blue-collar	6904279	9,52,800.57	72262158
Businessman	17387832	25,39,390.31	186959919
Govt	8111701	11,60,016.37	88773989
Retirees	4535184	6,30,359.24	48675030
Selfemployeed	8261758	11,19,741.81	75313288
White-collar	10114656	14,41,073.93	103930055
Total	55315410	78,43,382.23	575914439

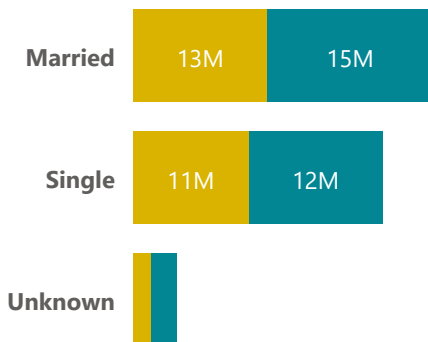
Top 5 States



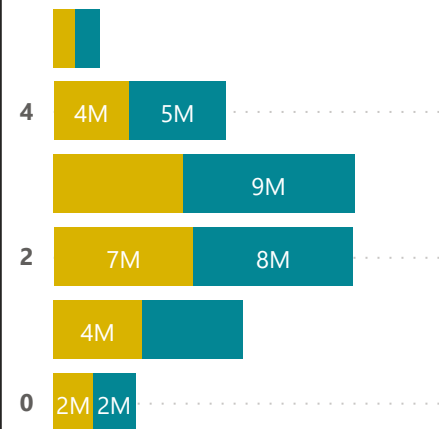
Revenue by Income Group



Revenue by Marital Status



Revenue by Dependent



Revenue by Education

