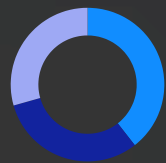



Credit Card Transaction Report



IncomeGroup

- low
- medium
- high

Week Date

All

55M

Sum of Revenue

7.8M

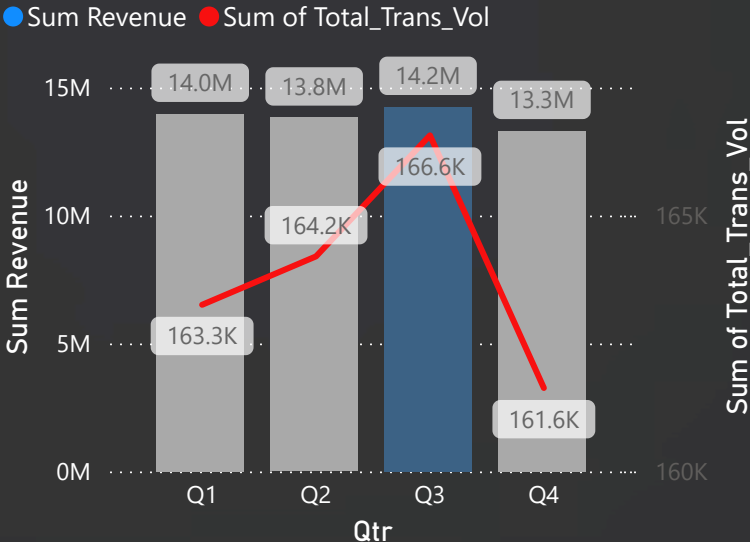
Sum of Interest_...

45M

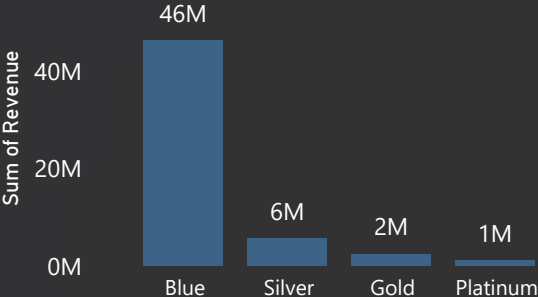
Sum of Total_Tra...

| Card_Category | Sum of Revenue | Sum of Total_Trans_Amt | Sum of Interest_Earned |
|---------------|----------------|------------------------|------------------------|
| Blue | 46139398 | 36957875 | 6495888 |
| Gold | 2454072 | 2024078 | 373784 |
| Platinum | 1135608 | 953314 | 161629 |
| Silver | 5586332 | 4586746 | 812081 |


QTR revenue and total trans count



Revenue by Card Categories



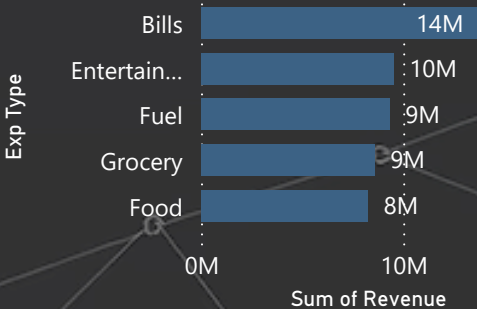
Revenue by Education Level



Revenue by Customer Job



Revenue by Exp Type



Revenue by Card Categories

