



PHARMA SALES ANALSYTICS DASHBOARD

Category

All

ProductName

All

Region

All

Manufacturer

All

TOTAL PRICE

53K

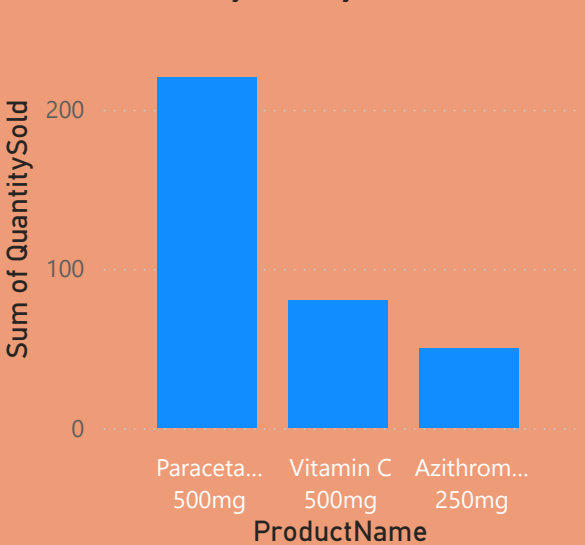
QUANTITY SOLD

350

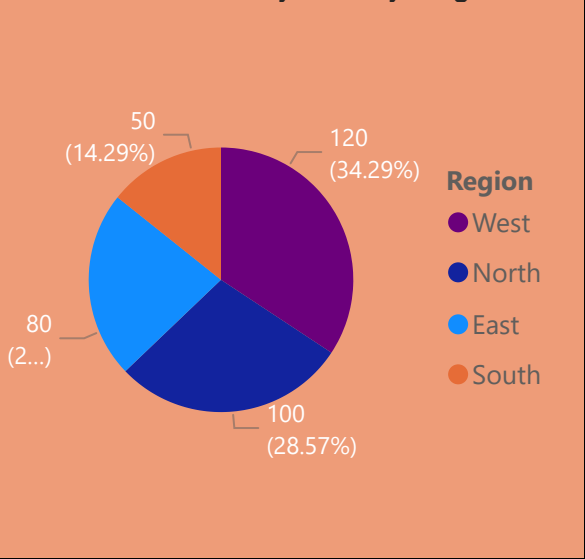
PRODUCTS

3


Sum of QuantitySold by ProductName



Sum of QuantitySold by Region



Count of StockAvailable by Region



ProductID	ProductName	StockAvailable	Sum of Price	Category	Region	Year	Quarter
1	Paracetamol 500mg	500	20	Pain Relief	North	2025	Qtr 1
1	Paracetamol 500mg	500	20	Pain Relief	West	2025	Qtr 1
2	Azithromycin 250mg	300	80	Antibiotic	South	2025	Qtr 1
3	Vitamin C 500mg	200	50	Supplement	East	2025	Qtr 1
Total			150				