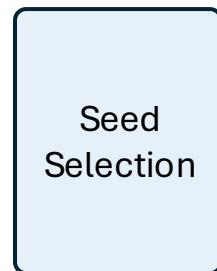
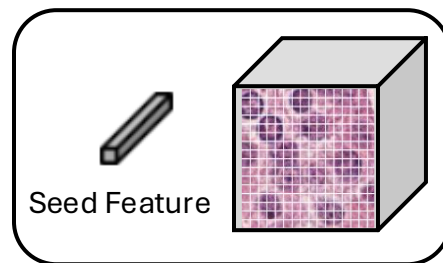


DINO Features

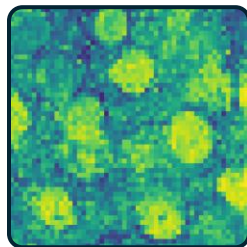
1st Run



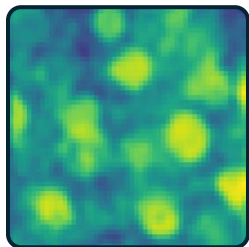
After 1st
Run



Element-wise Cosine Similarity



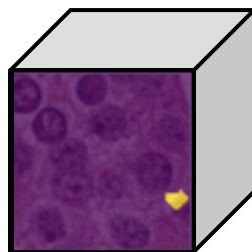
Seed Feature
Similarity Map



Smoothed



Mask



Masked Feature Tensor

Repeat Until Stop Condition



Region-
Growing Cut

