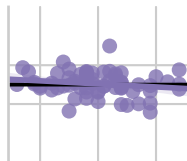
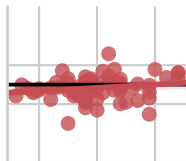
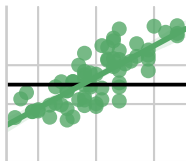
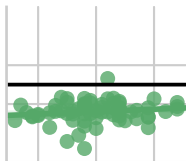
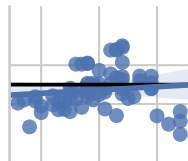
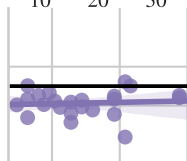
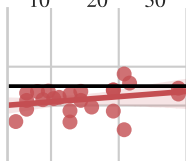
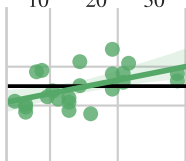
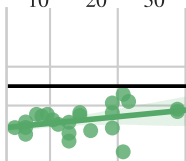
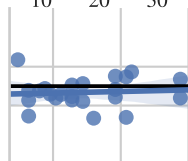
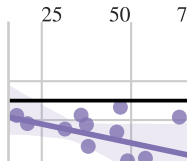
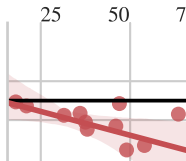
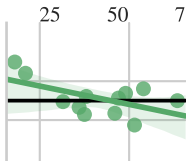
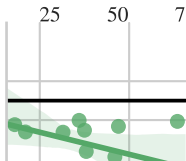
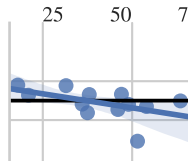


PBE ($\beta=0.83$)SCAN ($\beta=1.1$)SCAN ($\beta=1.4$)SCAN(A) ($\beta=1.1$)SCAN(B) ($\beta=0.9$) $\Delta E_i/E_i^{\text{ref}}$ 10%
0%
-10%

S66

 $\Delta E_i/E_i^{\text{ref}}$ 10%
0%
-10%

X23

 $\Delta E_i/E_i^{\text{ref}}$ 10%
0%
-10%

S12L

100 150
number of atoms100 150
number of atoms100 150
number of atoms100 150
number of atoms100 150
number of atoms