

Credit Card Transaction Report

Total Revenue

55M

Total Transaction

45M

Total Interest

7.84M

Transaction Count

656K

week_start_date

All

Q4	Q3	Q2	Q1
796.68M	734.04M	715.38M	710.63M

F	M
739.07M	738.93M

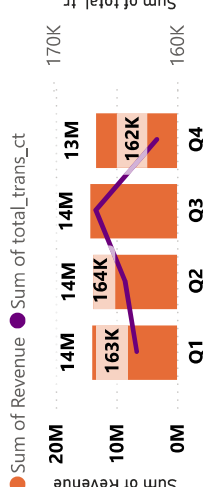
Silver	Blue	Gold	Platinum
740.41M	738.99M	738.42M	729.88M

Med	Low	High
739.67M	739.10M	738.20M

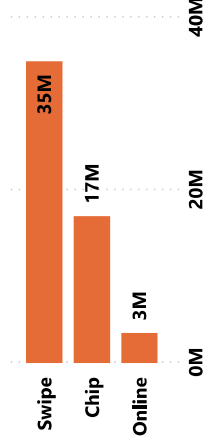
card_category Sum of Revenue Sum of total_trans_amt Sum of interest_earned

Blue	46139398	36957875	6,495,887.74
Silver	5586332	4586746	812,081.28
Gold	2454072	2024078	373,784.16
Platinum	1135608	953314	161,629.05
Total	55315410	44522013	7,843,382.23

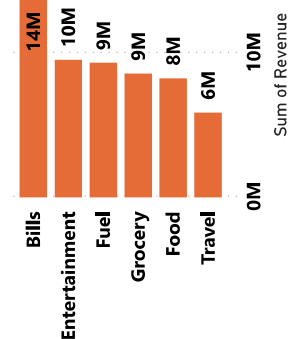
QTR Revenue and Total Transaction



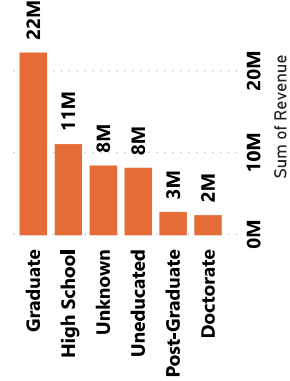
Revenue by Card Type



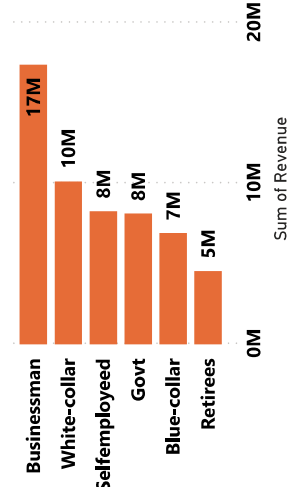
Revenue by Exp Type



Revenue by Education



Revenue by Job



Revenue by Card Type

