

## **Otrium Software Solution for Reporting**

Coding Language: **PHP**

Database: **MySQL**

### **Database connection location**

Home directory -> db/db\_connection.php

### **Database Changes**

Created a new table to login for user. Table name is `users`.

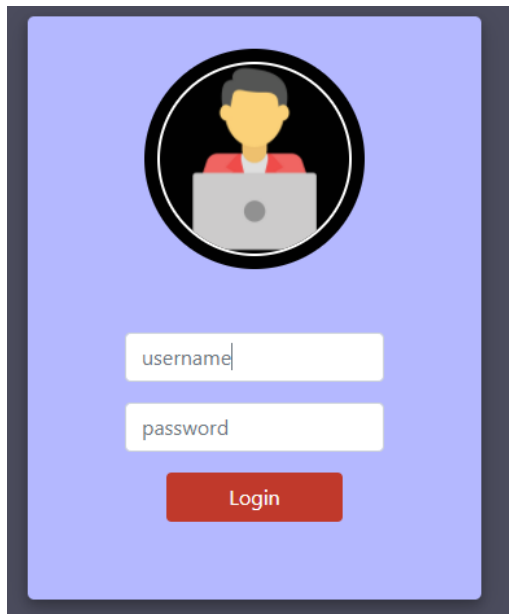
Modified database is shared. (otrium\_db.sql)

### **Login Credentials**

User Name: **admin**

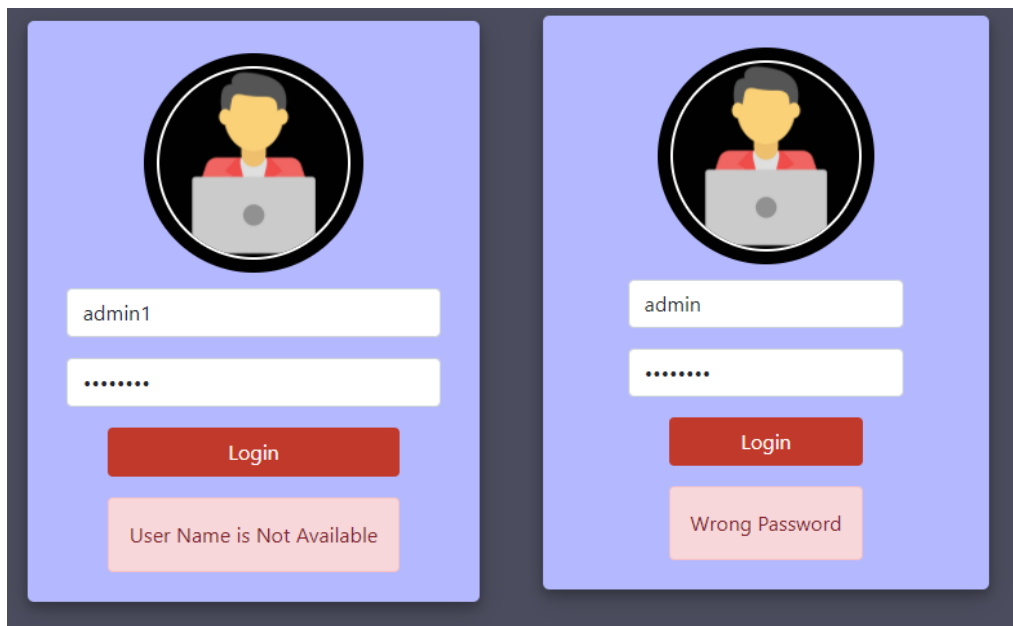
Password: **Admin@123**

\* Logins are managed using PHP SESSIONs throughout the whole system. User must login to run the reports. If someone try to access by direct URL, it will automatically redirect to the login page.



*Login page*

If user name or password is wrong, it will show warnings as below.



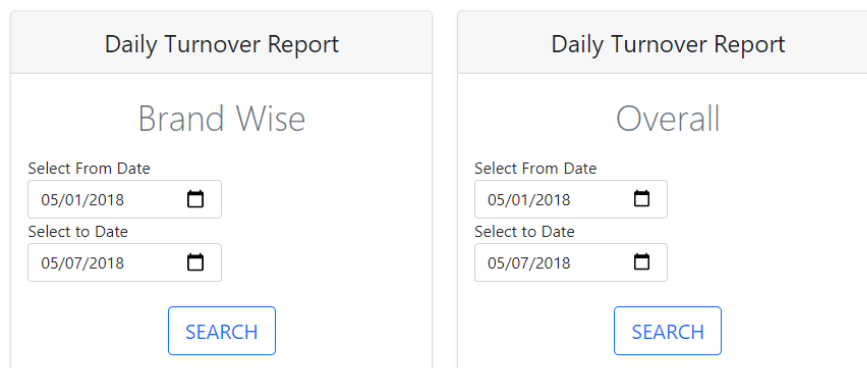
The image shows two side-by-side login forms. Each form has a circular profile picture of a person at a laptop. The left form has a username field with 'admin1' and a password field with '.....'. Below the fields is a red 'Login' button and a pink error message box that says 'User Name is Not Available'. The right form has a username field with 'admin' and a password field with '.....'. Below the fields is a red 'Login' button and a pink error message box that says 'Wrong Password'.

### *Warning messages*

\* User can select which report to run from home page. Dates are customizable and default dates have been set as per the assessment. By clicking on the 'Logout' button, user can log out from the system.

## Otrium

Logout



The image shows two side-by-side report selection forms. Both forms have a title 'Daily Turnover Report'. The left form is titled 'Brand Wise' and the right form is titled 'Overall'. Both forms have a 'Select From Date' field with '05/01/2018' and a calendar icon, and a 'Select to Date' field with '05/07/2018' and a calendar icon. Below the date fields is a blue 'SEARCH' button.

### *Home page*

\* Reports will be visible as below. Reports can be exported to CSV by clicking the 'Export CSV' button. 'BACK' button will take the user to Home page.

#### Brandwise Turnover Report

01-May, 2018 to 07-May, 2018

[BACK](#) [Logout](#)

[Export CSV](#)

| BRAND NAME   | 01-May, 2018     | 02-May, 2018     | 03-May, 2018     | 04-May, 2018      | 05-May, 2018     | 06-May, 2018     | 07-May, 2018     | TOTAL             |
|--------------|------------------|------------------|------------------|-------------------|------------------|------------------|------------------|-------------------|
| O-Brand      | 8,787.82         | 9,118.55         | 6,650.04         | 495.63            | 24,999.44        | 2,291.46         | 27,069.72        | <b>79,412.65</b>  |
| T-Brand      | 18,765.07        | 33,354.07        | 644.21           | 17,262.47         | 32,605.23        | 1,062.64         | 21,653.54        | <b>125,347.24</b> |
| R-Brand      | 26,530.95        | 9,665.72         | 33,378.83        | 32,895.40         | 7,152.93         | 22,158.21        | 8,209.62         | <b>139,991.64</b> |
| I-Brand      | 6,859.88         | 4,543.96         | 8,551.51         | 28,759.21         | 3,102.76         | 26,808.54        | 4,440.24         | <b>83,066.10</b>  |
| U-Brand      | 22,304.74        | 21,454.25        | 27,727.44        | 27,845.55         | 31,086.80        | 31,589.12        | 7,943.58         | <b>169,951.48</b> |
| M-Brand      | 0.00             | 0.00             | 0.00             | 0.00              | 0.00             | 0.00             | 0.00             | <b>0.00</b>       |
| X-Brand      | 0.00             | 0.00             | 0.00             | 0.00              | 0.00             | 0.00             | 0.00             | <b>0.00</b>       |
| Y-Brand      | 0.00             | 0.00             | 0.00             | 0.00              | 0.00             | 0.00             | 0.00             | <b>0.00</b>       |
| Z-Brand      | 0.00             | 0.00             | 0.00             | 0.00              | 0.00             | 0.00             | 0.00             | <b>0.00</b>       |
| Q-Brand      | 0.00             | 0.00             | 0.00             | 0.00              | 0.00             | 0.00             | 0.00             | <b>0.00</b>       |
| B-Brand      | 0.00             | 0.00             | 0.00             | 0.00              | 0.00             | 0.00             | 0.00             | <b>0.00</b>       |
| AA-Brand     | 0.00             | 0.00             | 0.00             | 0.00              | 0.00             | 0.00             | 0.00             | <b>0.00</b>       |
| <b>TOTAL</b> | <b>83,248.45</b> | <b>78,136.55</b> | <b>76,952.03</b> | <b>107,258.26</b> | <b>98,947.16</b> | <b>83,909.97</b> | <b>69,316.69</b> | <b>597,769.12</b> |

#### Brandwise Turnover Report

##### Overall Turnover Report - Per Day

01-May, 2018 to 07-May, 2018

[BACK](#) [Logout](#)

[Export CSV](#)

| DATE         | TOTAL TURNOVER    |
|--------------|-------------------|
| 01-May, 2018 | 83,248.45         |
| 02-May, 2018 | 78,136.55         |
| 03-May, 2018 | 76,952.03         |
| 04-May, 2018 | 107,258.26        |
| 05-May, 2018 | 98,947.16         |
| 06-May, 2018 | 83,909.97         |
| 07-May, 2018 | 69,316.69         |
| <b>TOTAL</b> | <b>597,769.12</b> |

#### Overall Turnover Report

#### Note on the Program (Technical)

- Database connection details are in 'db' directory
- HTML head file is located in 'headers' directory
- Home page, Login page and Logout function are located in 'page' directory
- Reports views and export to csv parts are located in 'reports' directory
- Query functions are located in 'query\_models' directory
- Export to CSV library is located in 'phptocsv' directory
- Additionally 'Bootstrap' and external style sheet in assets are used for UI development purposes.

#### Security Details

- In database 'users' table password field is encrypted.
- Users cannot access report or home URL without signing in.
- When deploying the database in server, MUST use a strong password.

## Test Cases

|          |        |    |
|----------|--------|----|
| Executed | Passed | 15 |
|          | Failed | 0  |
|          | Total  | 15 |

| No | Action   | Inputs   | Expected Output | Actual Output | Test Result |
|----|--|--|-----------------|---------------|-------------|
| 1  | Login with no inputs                             | no inputs  | Cannot Login    | Cannot Login  | PASS        |
| 2  | Login with only username                         | user name : admin,<br>password : <i>empty</i>      | Cannot Login    | Cannot Login  | PASS        |
| 3  | Login with only password                         | user name : <i>empty</i> ,<br>password : Admin@123 | Cannot Login    | Cannot Login  | PASS        |
| 4  | Login with wrong username and wrong password     | user name : adminsa,<br>password : admin@123456    | Cannot Login    | Cannot Login  | PASS        |
| 5  | Login with correct username and wrong password   | user name : admin,<br>password : admin@123456      | Cannot Login    | Cannot Login  | PASS        |
| 6  | Login with wrong username and correct password   | user name : adminsa,<br>password : Admin@123       | Cannot Login    | Cannot Login  | PASS        |
| 7  | Login with correct username and correct password | user name : admin,<br>password : Admin@123         | Cannot Login    | Cannot Login  | PASS        |

### Daily Turnover Report Brandwise

|    |  |                                    |  |  |      |
|----|--|------------------------------------|--|--|------|
| 8  | Select from and to date with data in database              | from : 2018-05-01, to : 2018-05-07 | Show data within date range                    | Show results within date range                 | PASS |
| 9  | Select from and to date where there is no data in database | from : 2021-05-01, to : 2021-05-07 | Show 0 values                                  | Show 0 values                                  | PASS |
| 10 | Select from as a bigger date and to as a smaller date      | from : 2021-05-07, to : 2021-05-01 | Cannot show data                               | Cannot show data                               | PASS |
| 11 | Export to CSV  | Button click 'Export CSV'          | Download CSV File with data shown in the table | Download CSV File with data shown in the table | PASS |

### Daily Turnover Report Overall

|    |  |                                    |  |  |      |
|----|--|------------------------------------|--|--|------|
| 12 | Select from and to date with data in database              | from : 2018-05-01, to : 2018-05-07 | Show data within date range                    | Show results within date range                 | PASS |
| 13 | Select from and to date where there is no data in database | from : 2021-05-01, to : 2021-05-07 | Show 0 values                                  | Show 0 values                                  | PASS |
| 14 | Select from as a bigger date and to as a smaller date      | from : 2021-05-07, to : 2021-05-01 | Cannot show data                               | Cannot show data                               | PASS |
| 15 | Export to CSV  | Button click 'Export CSV'          | Download CSV File with data shown in the table | Download CSV File with data shown in the table | PASS |

