

Credit Card Transaction Report

Revenue

56.52M

Amount

46M

Total Interest

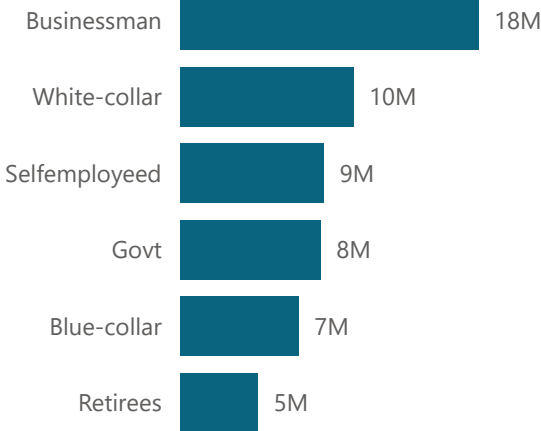
7.98M

Total Transactions

667K

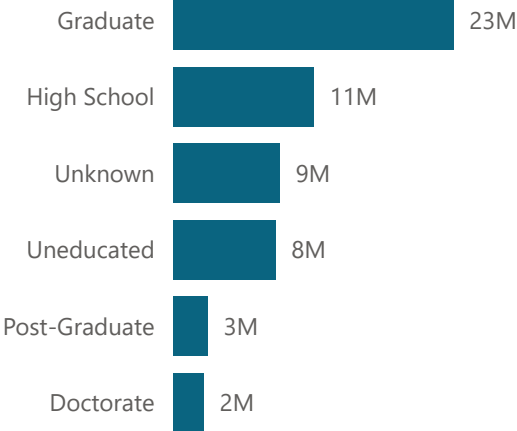
Card_Category	Sum of Revenue	Sum of Total_Trans_Amt	Sum of Interest_Earned
Blue	4,71,88,611.62	37840749	66,14,172.62
Gold	25,33,682.16	2091362	3,84,755.16
Platinum	11,35,608.05	953314	1,61,629.05
Silver	56,59,108.98	4647596	8,21,922.98
Total	5,65,17,010.81	45533021	79,82,479.81

Sum of Revenue by Customer_Job



Sum of Revenue

Sum of Revenue by Education_Level



Sum of Revenue

Q4

Q3

Q2

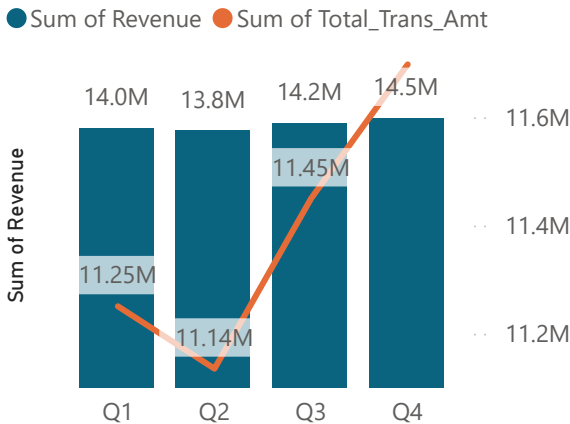
Q1

Low

Med

High

Sum of Revenue and Sum of Total_Trans_Amt by Qtr



Week_Start_Date

All

F

M

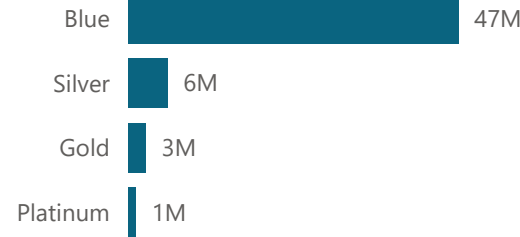
Gold

Silver

Blue

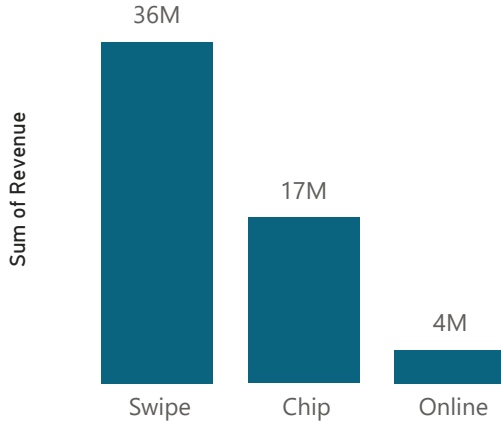
Platinum

Sum of Revenue by Card_Category



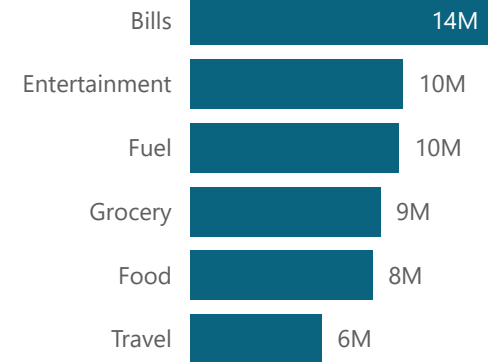
Sum of Revenue

Sum of Revenue by Use_Chip



Sum of Revenue

Sum of Revenue by Exp_Type



Sum of Revenue

Credit Card Customer Report

Revenue

56.52M

Amount

46M

Income

588M

Average Age

46.27

Q4

Q3

Q2

Q1

Week_Start_Date

All

M

30.93M

F

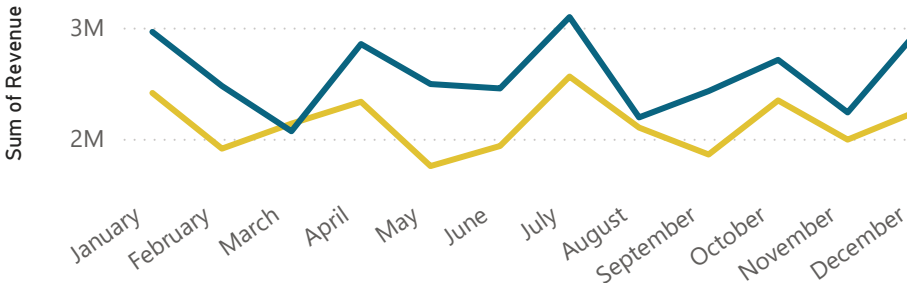
25.59M

Chip

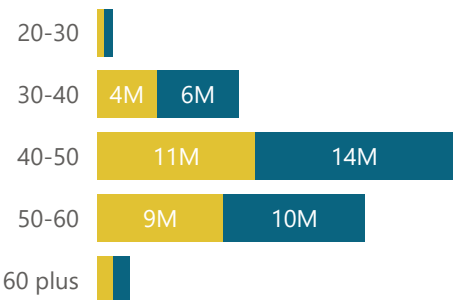
Online

Swipe

Sum of Revenue by Month and Gender

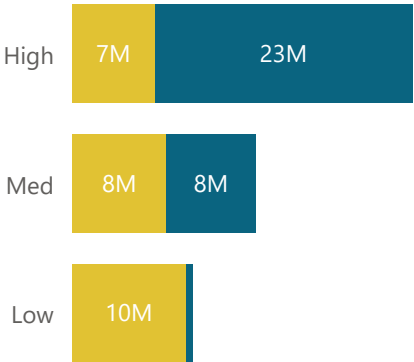


Total Revenue by Age Group

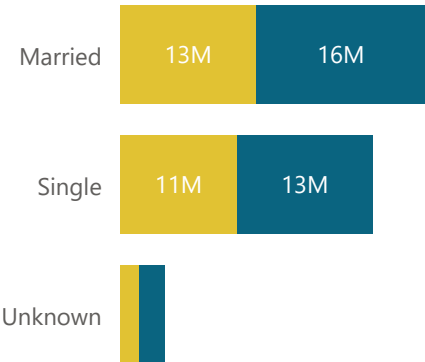


Customer_Job	Sum of Revenue	Sum of Interest_Earned	Sum of Income
Blue-collar	70,40,606.42	9,67,751.42	73516911
Business man	1,76,97,472.01	25,84,604.01	190350431
Govt	83,35,533.84	11,82,230.84	90834727
Retirees	46,17,448.22	6,41,692.22	49619308
Selfemployed	85,42,826.40	11,41,510.40	77659921
Total	5,65,17,010.81	79,82,479.81	587599783

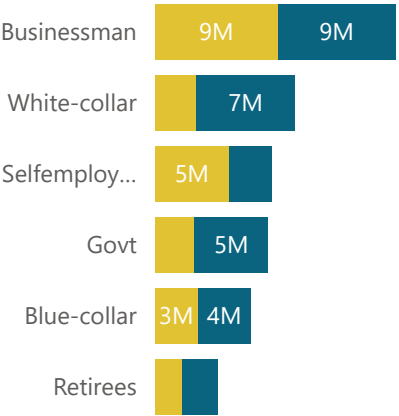
Total Revenue by Income Group



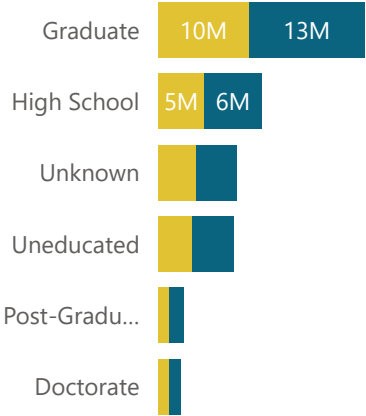
Total Revenue by Marital Status



Total Revenue by Customer Job



Total Revenue by Education Level



Top 5 states

