

# Summary

709K

Latest Month Wait List

640K

PY Latest Month Wait List

Average

Median

Archive\_Date

1/31/2018

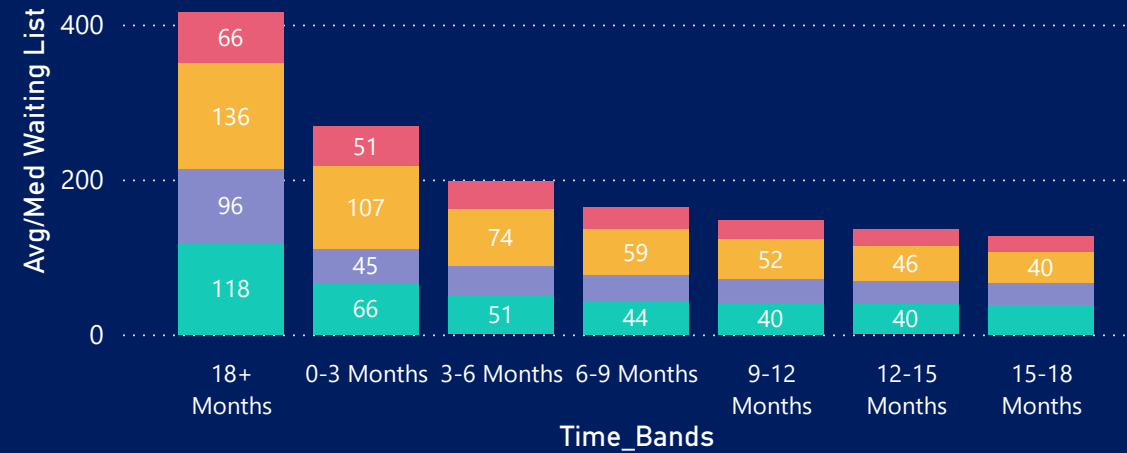


3/31/2021

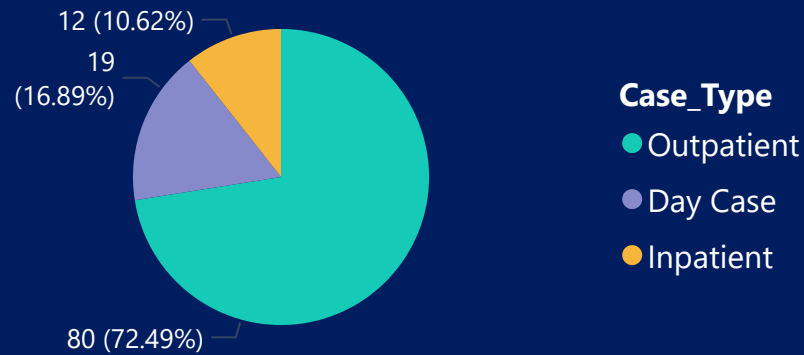


## Avg/Med Waiting List by Time\_Bands and Age\_Profile

Age\_Profile ● 0-15 ● 0-15 ● 16-64 ● 65+

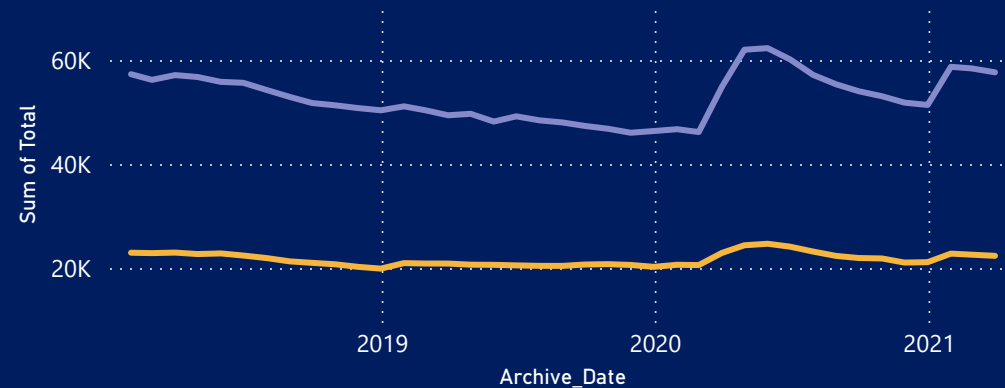


## Avg/Med Waiting List by Case\_Type



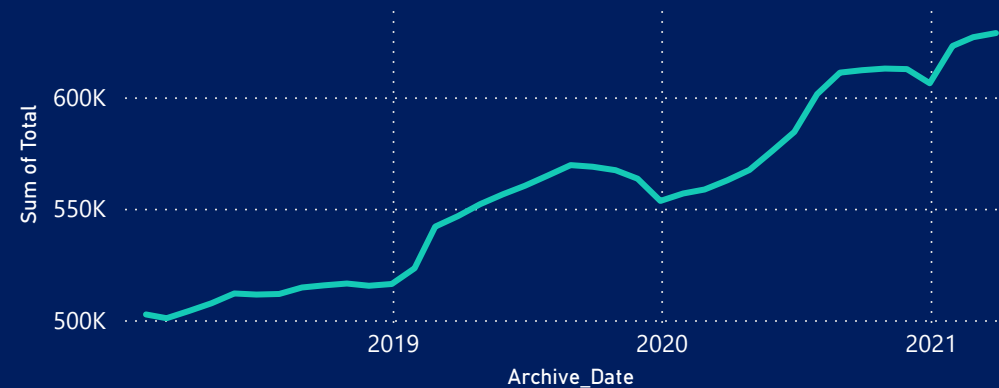
## Sum of Total by Archive\_Date and Case\_Type

Case\_Type ● Day Case ● Inpatient



## Sum of Total by Archive\_Date and Case\_Type

Case\_Type ● Outpatient



## Filters

Case\_Type

All

Speciality\_Name

All

Otolaryngology (ENT)

159

Avg/Med Waiting List

Paed Orthopaedic

264

Avg/Med Waiting List

Paediatric Dermatology

233

Avg/Med Waiting List

Paediatric ENT

272

Avg/Med Waiting List

Paediatric Surgery

163

Avg/Med Waiting List

# Detailed View

Archive\_Date

1/31/2018



3/31/2021



Archive\_Date



Day Case Inpatient Outpatient Total

<input type="checkbox"/> Wednesday, March 31, 2021	57631	22342	628756	708729
<input type="checkbox"/> 65+	19237	6576	151579	177392
<input type="checkbox"/> 9-12 Months	835	271	8572	9678
Vascular Surgery			398	398
Urology			647	647
Small Volume Specialities			2	2
Rheumatology			257	257
Respiratory Medicine			338	338
Psychiatry			2	2
Plastic Surgery			224	224
Pathology			3	3
Pain Relief			179	179
Otolaryngology (ENT)			600	600
Orthopaedics			1402	1402
Total	2059882	845348	21735739	24640969

## Filters

Case\_Type

Day Case

Inpatient

Outpatient

Speciality\_Name

All

Time\_Bands

All

Age\_Profile

☐ 0-15

☐ 0-15

☐ 16-64

☐ 65+

☐ No Input