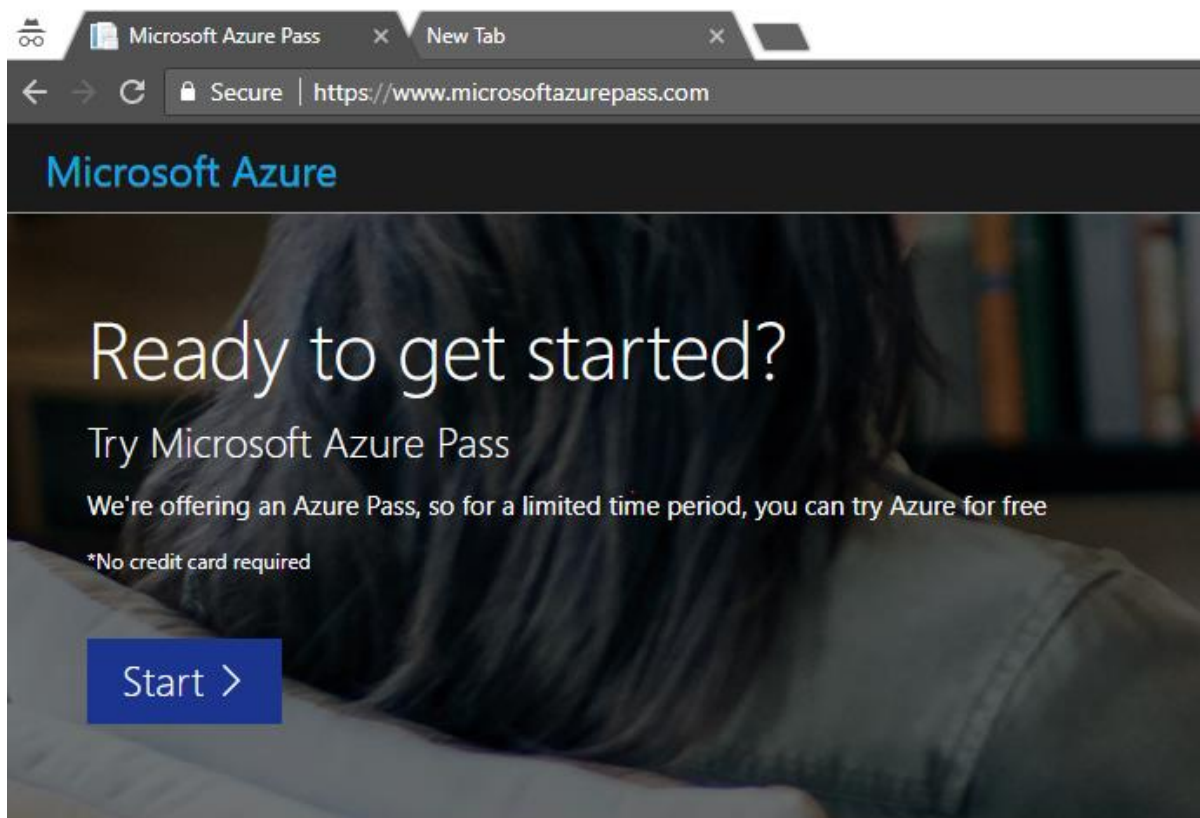


How to activate an Azure Pass Vouchers

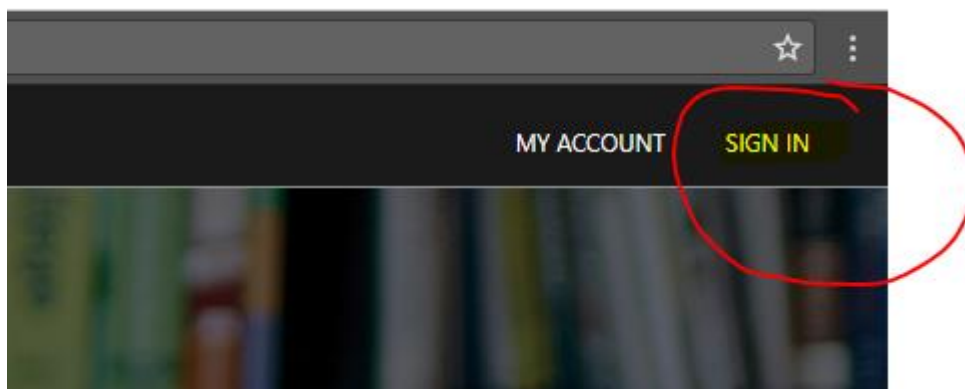
- Need an outlook.com account
- Need to be an outlook.com account that does not have an Azure subscription associated

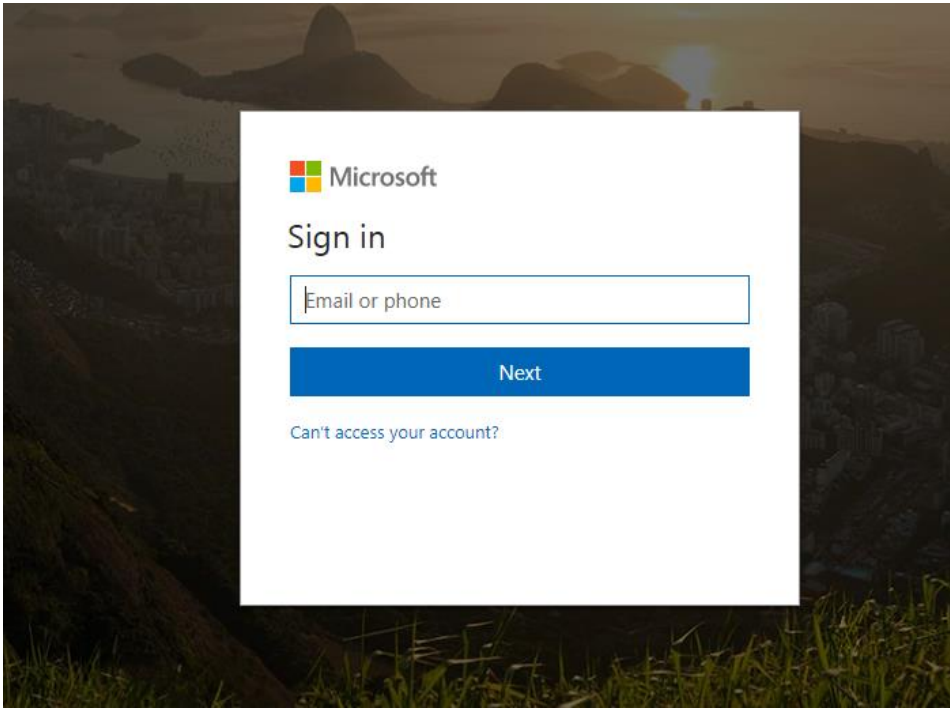
① : Open Edge or Chrome in private

Past following URL: <https://www.microsoftazurepass.com/>



② : get person to sign into their outlook.com account





Continue

Is your security info still accurate?

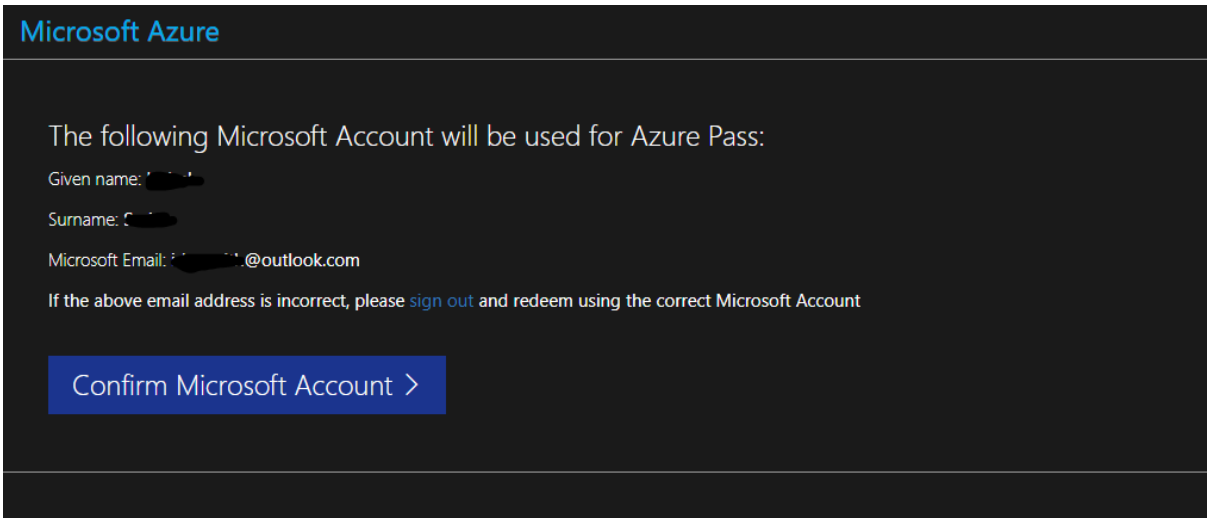
We just want to make sure this [security info](#) is up-to-date, so we can use it to verify your identity or alert you if there's ever a problem with your account.

[Redacted]
[Redacted]

[Looks good!](#) [Update now](#)

[Remind me later](#)

Press “Looks good” to confirm Microsoft Account and then select “Activate”



Add your promo code and press “Claim Promo Code”

Microsoft Azure

The following Microsoft Account will be used for Azure Pass:

Given name: [REDACTED]

Surname: [REDACTED]

Microsoft Email: [REDACTED]@outlook.com

If the above email address is incorrect, please [sign out](#) and redeem using the correct Microsoft Account

Enter Promo code:

[Claim Promo Code](#)

It will validate, and next step is to activate your subscription

Microsoft Azure

Thank you for redeeming an Azure Pass

This Azure Pass offer provides the following:

- \$250 USD monthly credits (converted to local currency)
- 12 months duration
- [View offer details](#)


Get started now:

[Activate](#) ➔

Use the links below to explore Azure

Microsoft might ask you for a few more additional questions, please continue and press “Next”


1 About you

* Country/Region 

South Africa

* First Name

* Last Name

* Email address for important notifications 

@outlook.com

Organization

- Optional -

Next

2 Contact phone number

South Africa (+27)

Example: 10 123 4567

Next

Finally press “Sign up”


1 About you

2 Contact phone number


3 Agreement

☒ I agree to the [subscription agreement](#), [offer details](#), and [privacy statement](#).

☒ Microsoft may use my email and phone to provide special Microsoft Azure offers.

Sign up 

③ : Finally Azure will take a few minutes to provision and once done press “get started with you Azure subscription”



Your subscription is ready for you!

Before you get started, buy a support plan

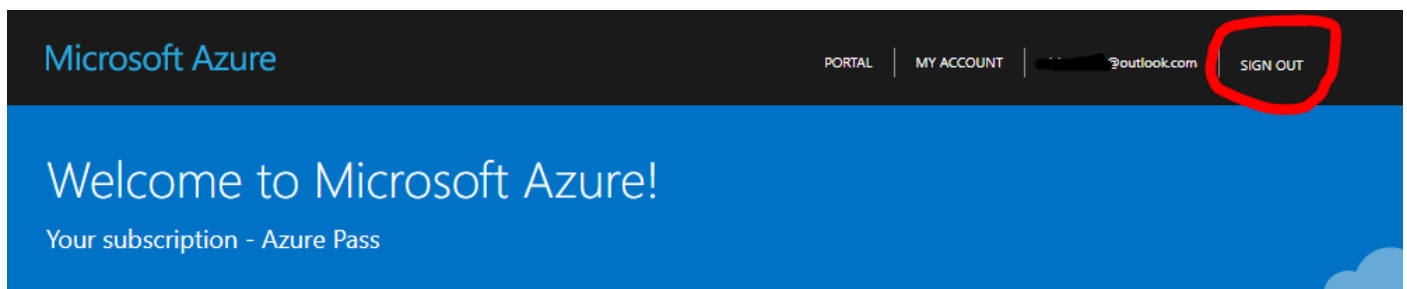
Our support plans provide expert guidance from Azure engineers who will work with you to prevent and solve problems.

Choose your plan >

Or get started with your Azure subscription >



Remember to sign customer out again



Your subscription is ready for you!

Before you get started, buy a support plan

Our support plans provide expert guidance from Azure engineers who will work with you to prevent and solve problems.

Choose your plan >

Or get started with your Azure subscription >