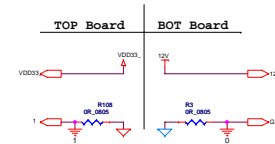
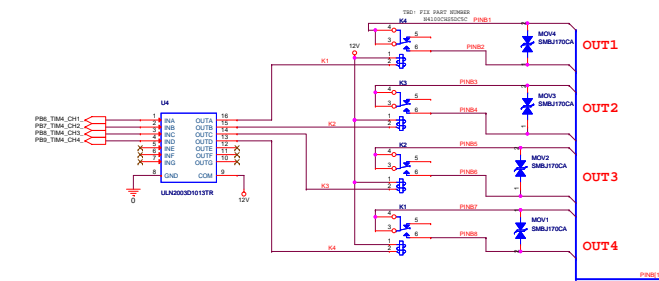
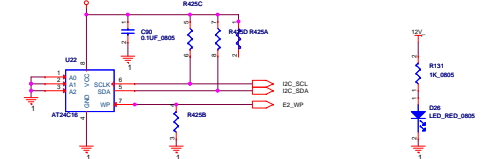
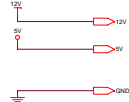
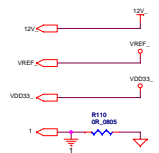
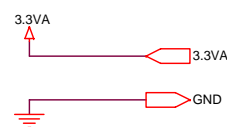
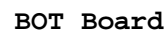


TOP Board

BOT Board

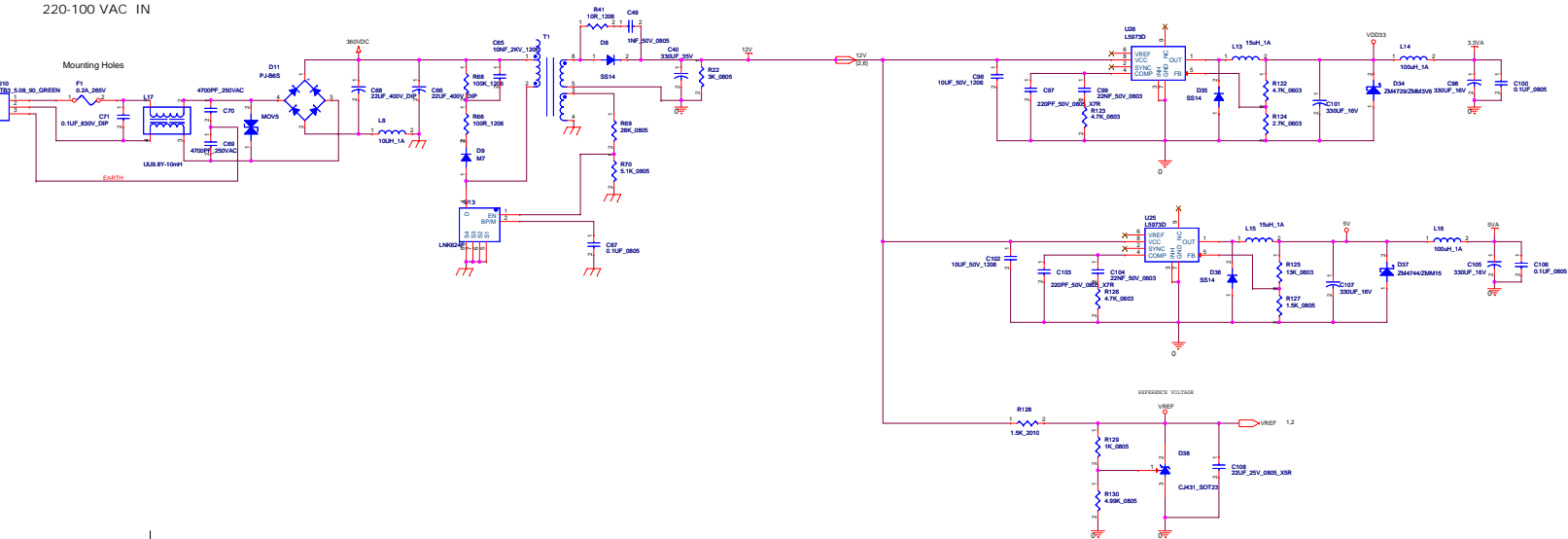






Title MP8_COREBOARD			
Size B	Document Number Ethernet		Rev 03
Date:	Friday, March 23, 2018	Sheet	2 of 7

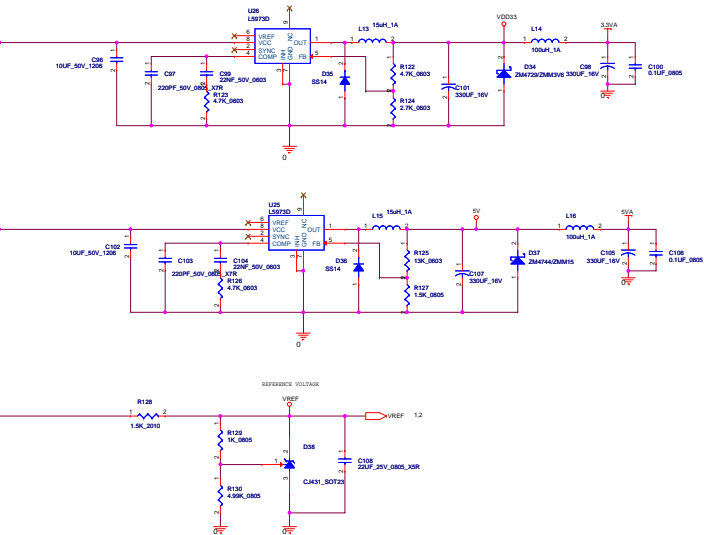
220-100 VAC IN



TOP Board	BOT Board
	VDD33
	3.3V
	5V
	12V
	VREF
	GND



3.3V POWER SUPPLY



File	<Title>		
Rev	Doc Number	Rev	Doc Code
D	Doc		
Date	Monday, March 04, 2019	Sheet	3 of 7



# TSTAT6

REV 0

REV 1

REV 2

REV 3

REV 4

DNE: add new cpu  
DNE: add extern ram chip  
DNE: change the rs485 isolate chip  
DNE: add the io to control the relay  
DNE:wifi mode has two wire disconnect

Title		
<Title>		
Size B	Document Number <Doc>	Rev <RevCode>
Date:	Friday, January 12, 2018	Sheet 6 of 8