



Data Source

Year

Month

Province

City

Branch ID

Product Name

☒ branch_name

☒ Kimia Farma - Klinik...

☒ Kimia Farma - Klinik...

☒ Kimia Farma - Apotek

Performance Analytics Dashboard

Kimia Farma Business Performance 2020-2023

Total Transaction

672.5K

Nett Sales

321.2B

Net Profit

91.2B

Avg Profit per Trans.

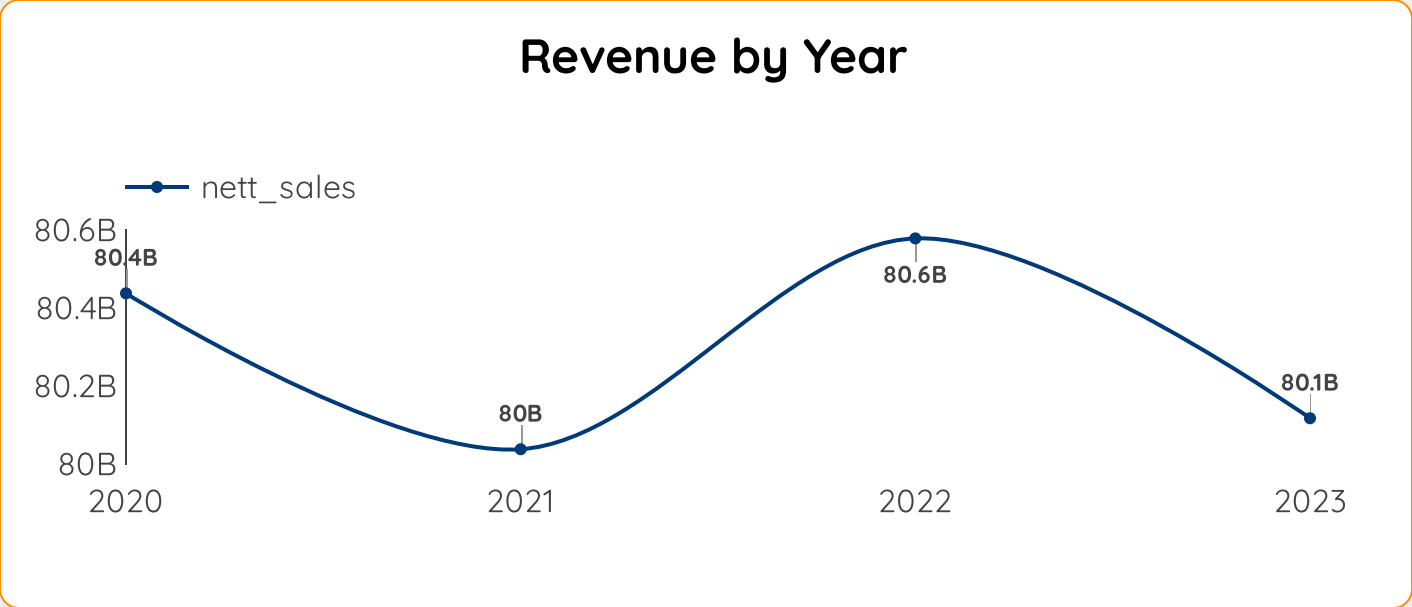
135.6K

Total Customer

264.6K

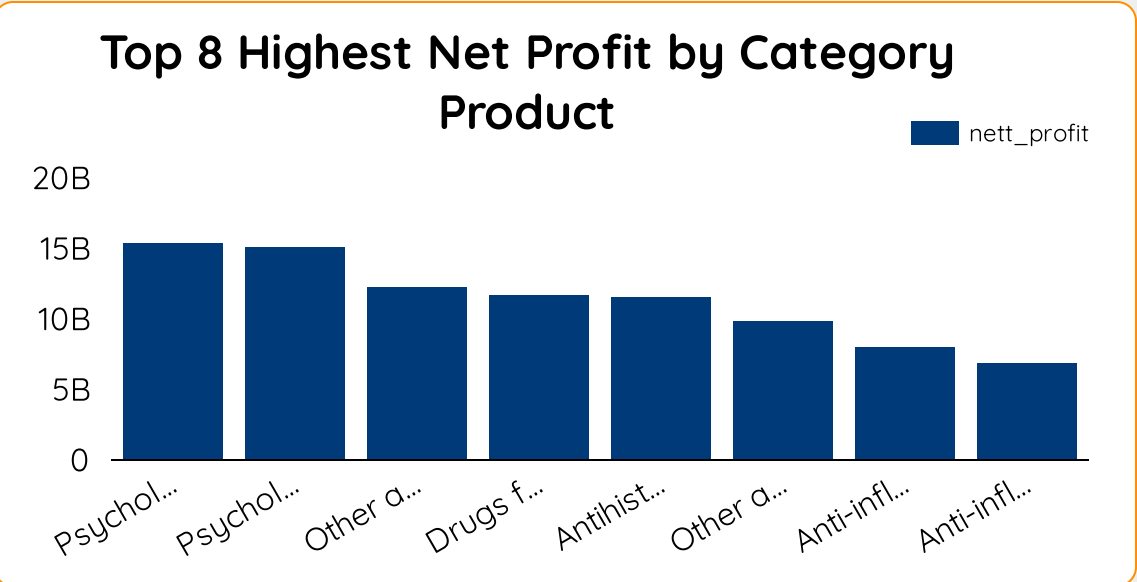
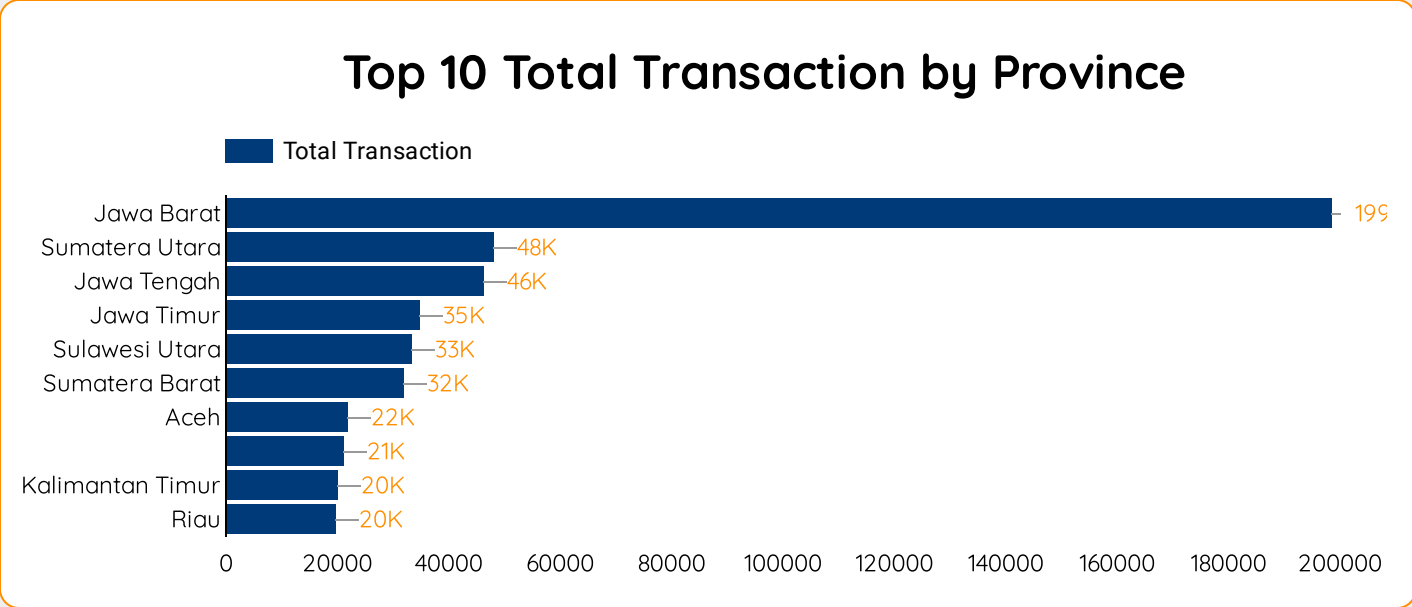
Total Branch

1.7K



Top 5 Highest Branch Rating but Lowest Transaction Rating

	branch_id	branch_name	kota	provinsi	rating_ca... ① ▾	rating_trans... ② ▴
1.	82157	Kimia Farma - Klinik &...	Tarakan	Kalimantan Utara	5	3.91
2.	44567	Kimia Farma - Klinik &...	Batam	Kepulauan Riau	5	3.93
3.	13775	Kimia Farma - Apotek	Tomohon	Sulawesi Utara	5	3.93
4.	31872	Kimia Farma - Klinik &...	Pangkalpi...	Bangka Belitung	5	3.93
5.	62707	Kimia Farma - Apotek	Mataram	Nusa Tenggara ...	5	3.96



Customer Resume

	customer_name	nett_sales ▾
1.	Michael Smith	150.5M
2.	David Smith	111.7M
3.	Michael Johnson	101.9M
4.	John Smith	97.9M
5.	Jennifer Smith	97.7M

1 - 100 / 264601

