


OPEN PAdS - V0

Soldering instructions


1/ 4 digits led display:

- Shall be soldered as shown below, color doesn't really matter.
- Make sure the power connector is tightly attached to the wire.
- Wires length to be approximately 11 centimeters




2/ HC-SR04

- Simple wiring, no soldering, color doesn't really matter
- wires' length 6cm



3/ Led ring:

- Solder as shown
- Wires' length 6cm



4/ Battery holder

- GND wire shall end with female pin header connector, wire length 9cm
- 4V wire shall end with power connector, wire length 9cm



