

User Manual for Web Scrapper for LinkedIn Bulk Connections

Requirements

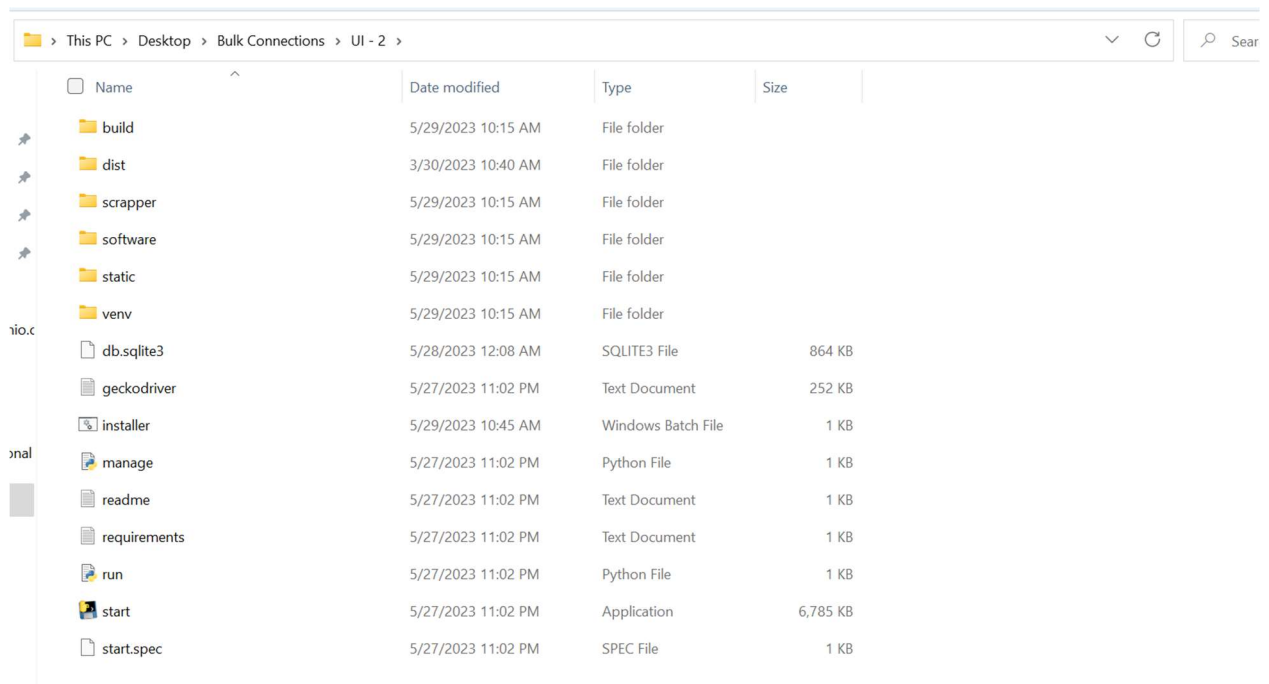
The Bulk Connection Software has the following requirements:

- Microsoft Windows operating system
- Python 3.10 or higher installed from Microsoft App Store
- Google Chrome web browser installed
- Selenium 4.1.0 or higher installed
- Zip file containing the web scrapper

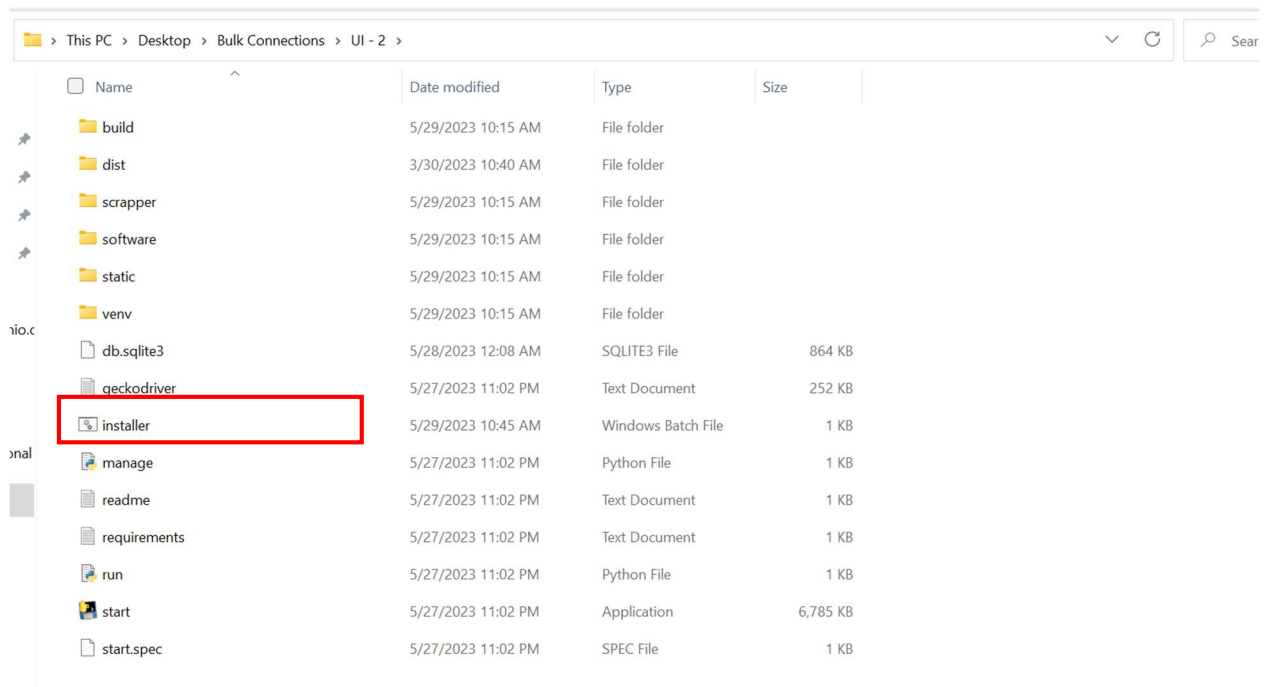
Installation

To install the Bulk Connection Software, follow these steps:

1. Download & Extract the zip folder.



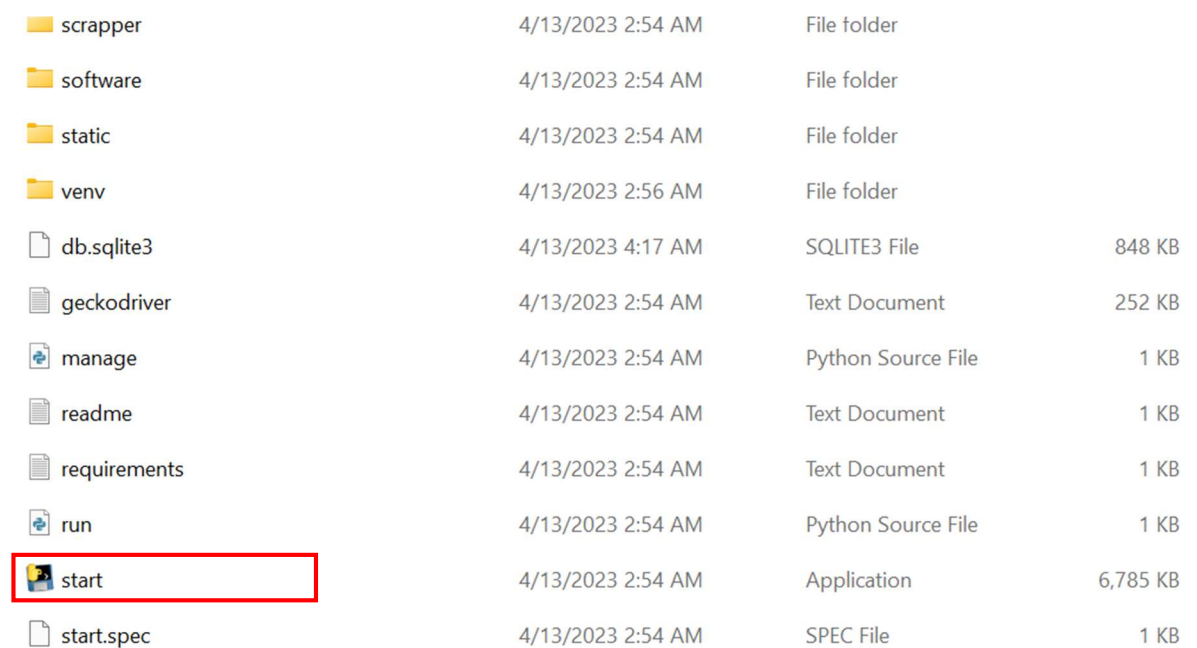
2. If you don't have python installed. You can run installer.batch. Else jump to 3



File Explorer window showing the contents of a folder named 'UI - 2' on the Desktop. The 'installer' file is highlighted with a red rectangle.

Name	Date modified	Type	Size
build	5/29/2023 10:15 AM	File folder	
dist	3/30/2023 10:40 AM	File folder	
scraper	5/29/2023 10:15 AM	File folder	
software	5/29/2023 10:15 AM	File folder	
static	5/29/2023 10:15 AM	File folder	
venv	5/29/2023 10:15 AM	File folder	
db.sqlite3	5/28/2023 12:08 AM	SQLITE3 File	864 KB
geckodriver	5/27/2023 11:02 PM	Text Document	252 KB
installer	5/29/2023 10:45 AM	Windows Batch File	1 KB
manage	5/27/2023 11:02 PM	Python File	1 KB
readme	5/27/2023 11:02 PM	Text Document	1 KB
requirements	5/27/2023 11:02 PM	Text Document	1 KB
run	5/27/2023 11:02 PM	Python File	1 KB
start	5/27/2023 11:02 PM	Application	6,785 KB
start.spec	5/27/2023 11:02 PM	SPEC File	1 KB

3. Secondly, there you can find start.exe double click it.



File Explorer window showing the contents of a folder. The 'start' file is highlighted with a red rectangle.

Name	Date modified	Type	Size
scraper	4/13/2023 2:54 AM	File folder	
software	4/13/2023 2:54 AM	File folder	
static	4/13/2023 2:54 AM	File folder	
venv	4/13/2023 2:56 AM	File folder	
db.sqlite3	4/13/2023 4:17 AM	SQLITE3 File	848 KB
geckodriver	4/13/2023 2:54 AM	Text Document	252 KB
manage	4/13/2023 2:54 AM	Python Source File	1 KB
readme	4/13/2023 2:54 AM	Text Document	1 KB
requirements	4/13/2023 2:54 AM	Text Document	1 KB
run	4/13/2023 2:54 AM	Python Source File	1 KB
start	4/13/2023 2:54 AM	Application	6,785 KB
start.spec	4/13/2023 2:54 AM	SPEC File	1 KB

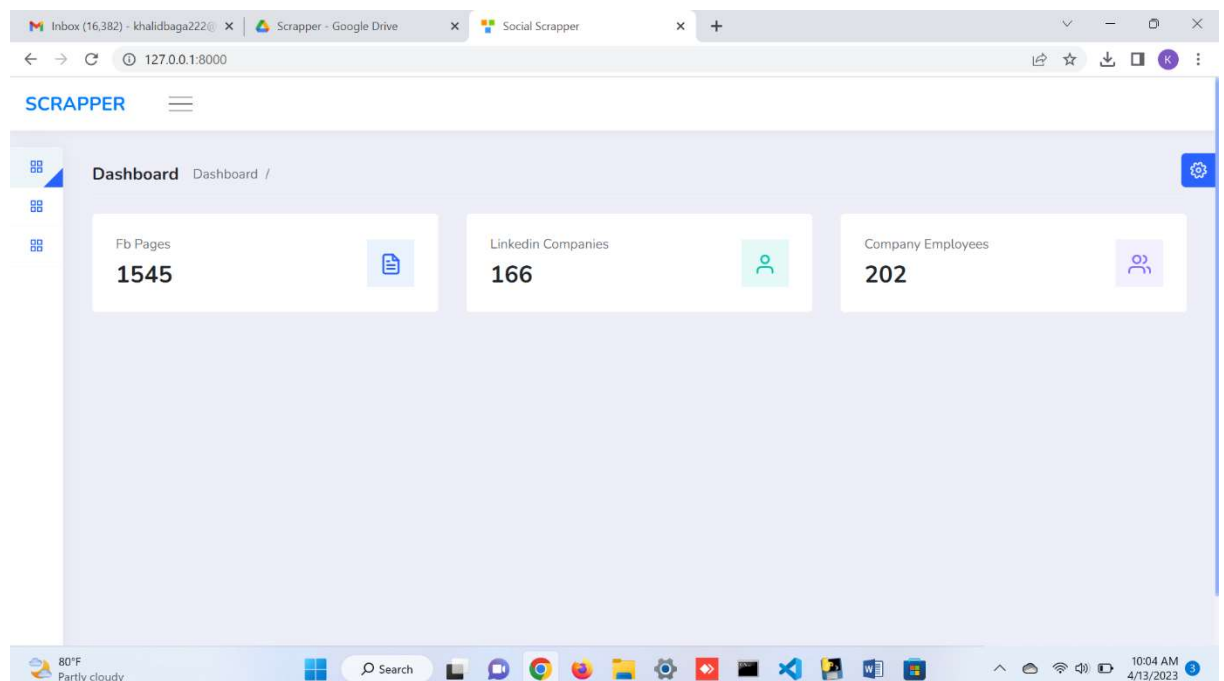
4. After some time when it installed all the dependencies you will see a URL

```
C:\Users\Dell\Downloads\UI\UI - 2\UI - 2\start.exe
.11_qbz5n2kfra8p0\localcache\local-packages\python311\site-packages (from -r requirements.txt (line 15)) (4.8.3)
Requirement already satisfied: sniffio==1.3.0 in c:\users\dell\appdata\local\packages\pythonsoftwarefoundation.python.3.
11_qbz5n2kfra8p0\localcache\local-packages\python311\site-packages (from -r requirements.txt (line 16)) (1.3.0)
Requirement already satisfied: sortedcontainers==2.4.0 in c:\users\dell\appdata\local\packages\pythonsoftwarefoundation.
python.3.11_qbz5n2kfra8p0\localcache\local-packages\python311\site-packages (from -r requirements.txt (line 17)) (2.4.0)
Requirement already satisfied: sqlparse==0.4.3 in c:\users\dell\appdata\local\packages\pythonsoftwarefoundation.python.3
.11_qbz5n2kfra8p0\localcache\local-packages\python311\site-packages (from -r requirements.txt (line 18)) (0.4.3)
Requirement already satisfied: trio==0.22.0 in c:\users\dell\appdata\local\packages\pythonsoftwarefoundation.python.3.11
_qbz5n2kfra8p0\localcache\local-packages\python311\site-packages (from -r requirements.txt (line 19)) (0.22.0)
Requirement already satisfied: trio-websocket==0.10.2 in c:\users\dell\appdata\local\packages\pythonsoftwarefoundation.p
ython.3.11_qbz5n2kfra8p0\localcache\local-packages\python311\site-packages (from -r requirements.txt (line 20)) (0.10.2)
Requirement already satisfied: tzdata==2023.2 in c:\users\dell\appdata\local\packages\pythonsoftwarefoundation.python.3.
11_qbz5n2kfra8p0\localcache\local-packages\python311\site-packages (from -r requirements.txt (line 21)) (2023.2)
Requirement already satisfied: urllib3==1.26.15 in c:\users\dell\appdata\local\packages\pythonsoftwarefoundation.python.
3.11_qbz5n2kfra8p0\localcache\local-packages\python311\site-packages (from -r requirements.txt (line 22)) (1.26.15)
Requirement already satisfied: wsproto==1.2.0 in c:\users\dell\appdata\local\packages\pythonsoftwarefoundation.python.3.
11_qbz5n2kfra8p0\localcache\local-packages\python311\site-packages (from -r requirements.txt (line 23)) (1.2.0)

[notice] A new release of pip available: 22.3.1 -> 23.0.1
[notice] To update, run: C:\Users\Dell\AppData\Local\Microsoft\WindowsApps\PythonSoftwareFoundation.Python.3.11_qbz5n2kf
ra8p0\python.exe -m pip install --upgrade pip
Watching for file changes with StatReloader
Performing system checks...

System check identified no issues (0 silenced).
April 13, 2023 - 10:00:23
Django version 4.1.7, using settings 'software.settings'
Starting development server at http://127.0.0.1:8000/
Quit the server with CTRL-BREAK.
```

5. Copy paste this URL in the chrome browser.



NOTE:

- Add your linkedin credentials
- URL of linkedin with filtered as people
- You can use @username to call people by their name