

REGION

- ☐ Select all
- ☐ Central
- ☐ East
- ☐ South
- ☐ West

SOUTH
391.72K

EAST
678.78K

WEST
725.46K

CENTRAL
501.24K

superstore sales 2025

TOTAL SALES

2.30M

REVENUE

764.78M

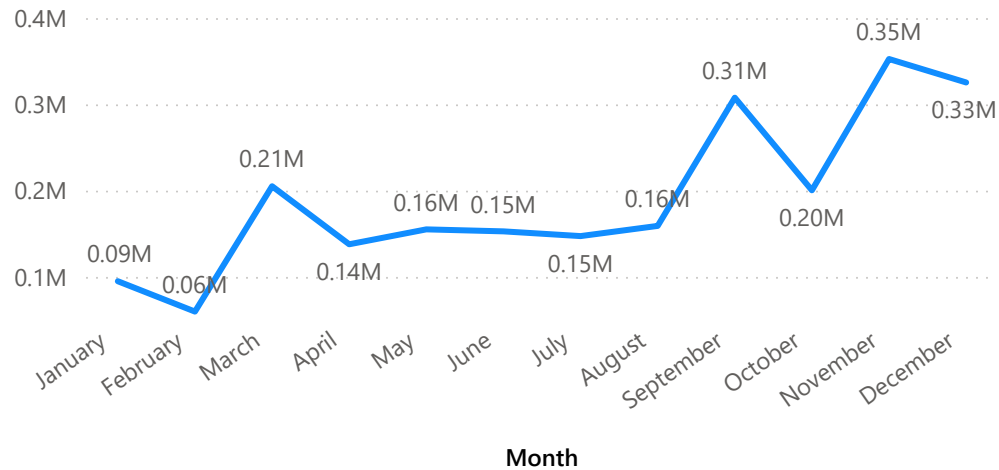
TOTAL PROFIT

286.40K

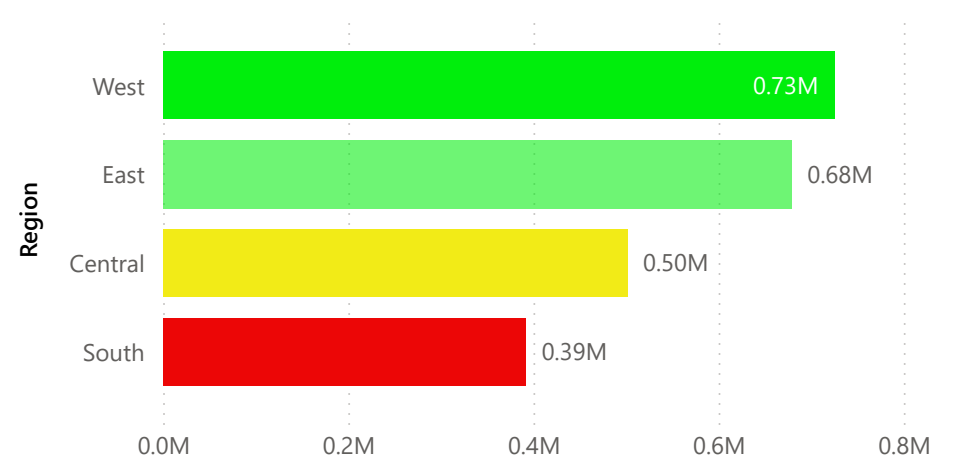
CATEGORY

- ☐ Select all
- ☐ Furniture
- ☐ Office Supplies
- ☐ Technology

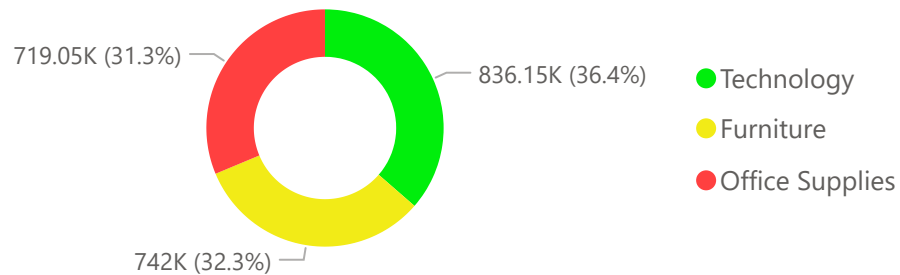
TOTAL SALES by Month



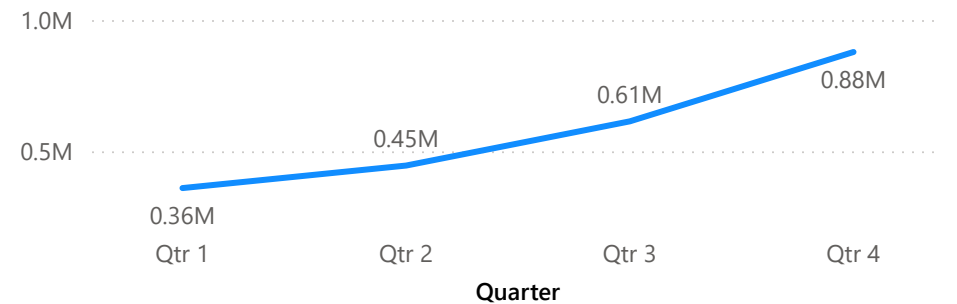
TOTAL SALES by Region



TOTAL SALES by Category



TOTAL SALES by Quarter



Superstore Sales 2025 — Key Insights

1. East and West are top-performing regions...
2. Technology is the highest-selling category...
3. Sales peak in Q4 due to seasonal demand...