

Total number of vehicles

Total number of vehicles

150,446

Avg electric range

AVG Electric Range

67.86miles

Total BEV vehicle

Total BEV vehicles

116,771

% of Total: 77.62%

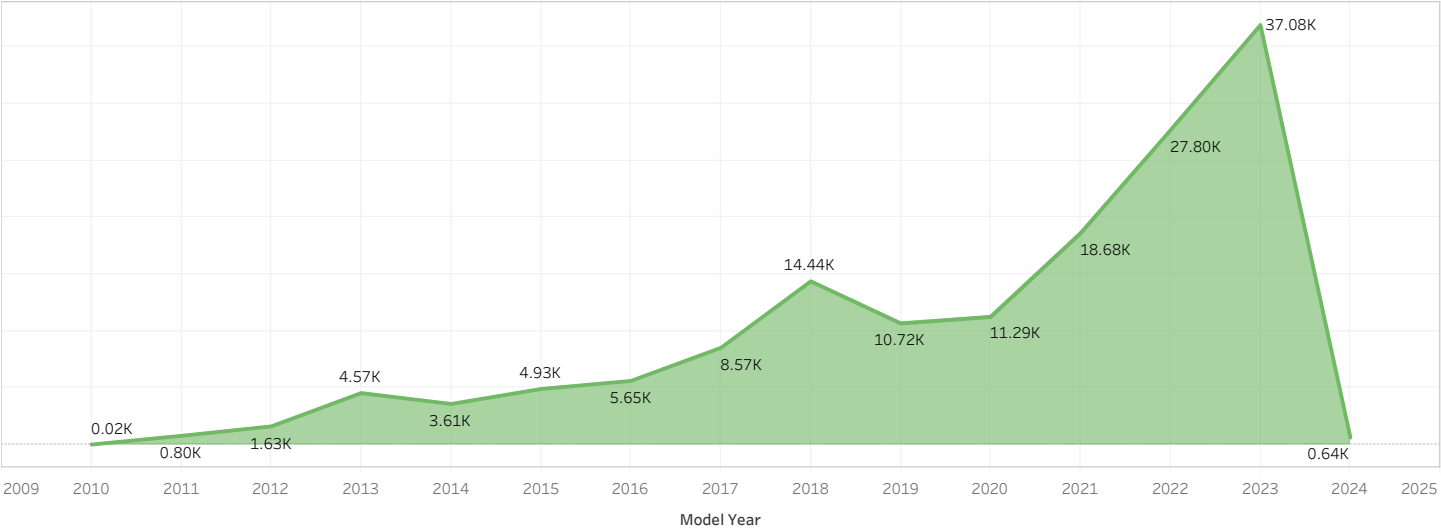
Total PHEV vehicle

Total PHEV vehicles

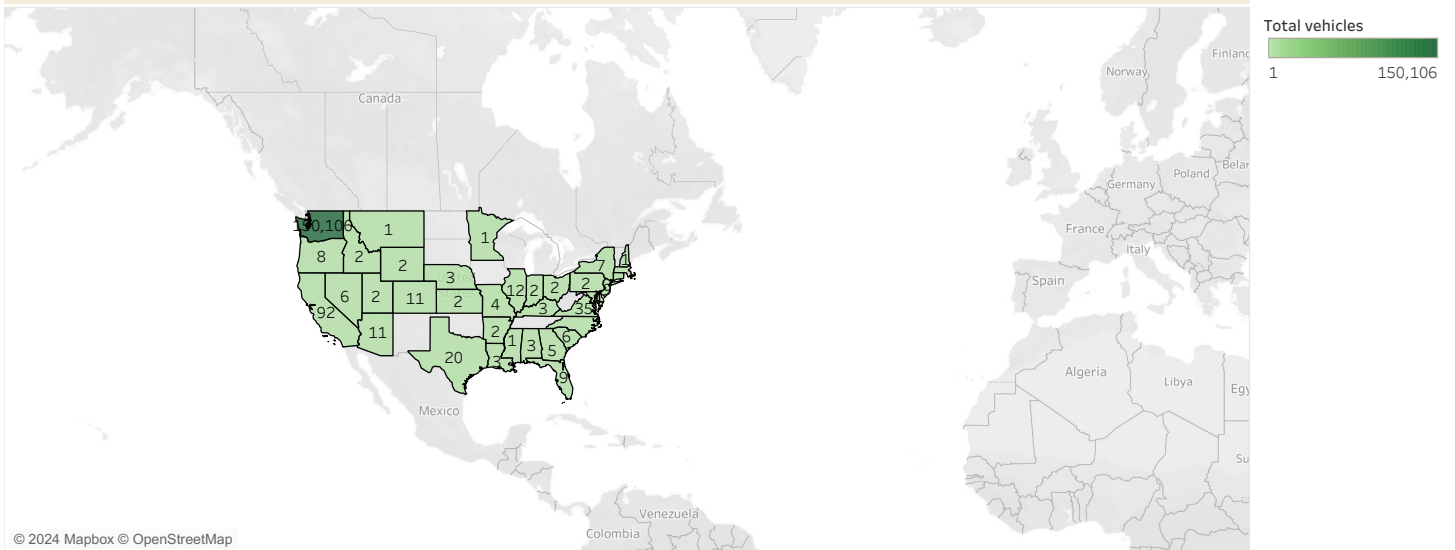
33,675

% of Total :22.38%

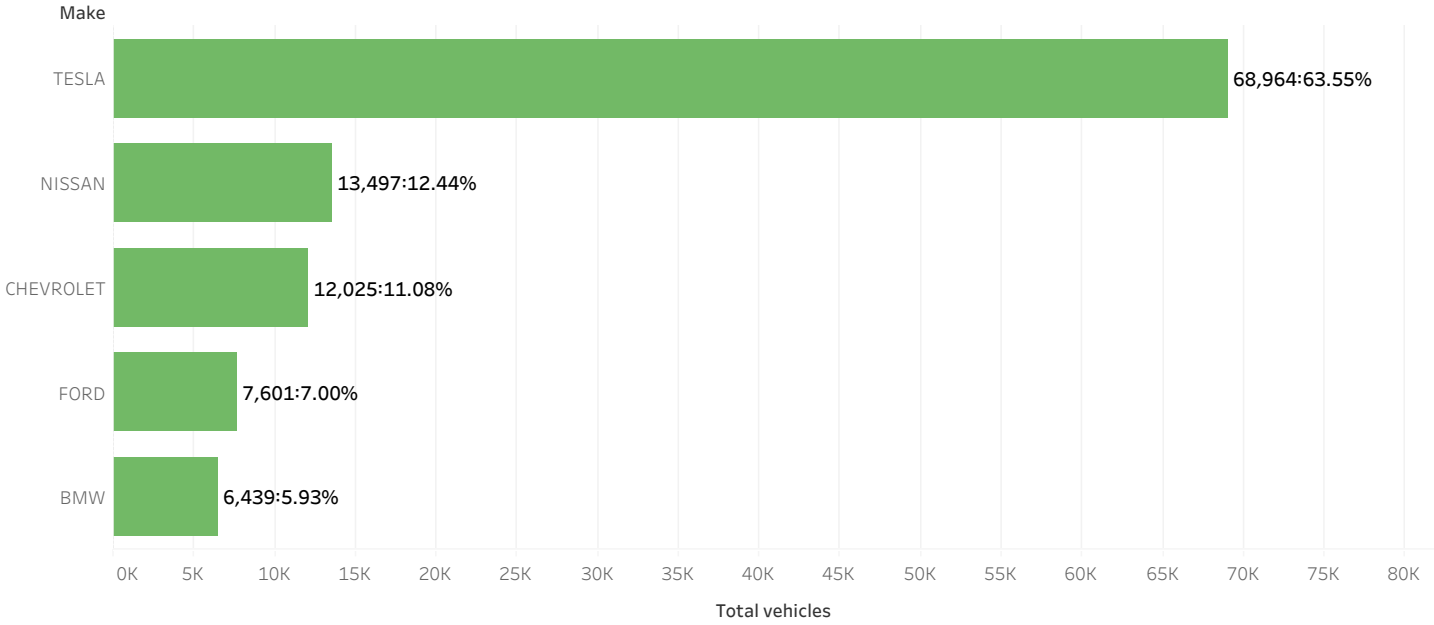
Total vehicles by model year




Total vehicles by state



Top 10 vehicles by make



Total vehicles by CAFV eligibility



Total vehicles



Clean Alternative Fuel Vehicle (CAFV) Eligibility

- CAFV Eligible
- CAFV NOT ELIGIBLE
- CAFV Unknown

Total vehicles by CAFV eligibility

Total vehicles

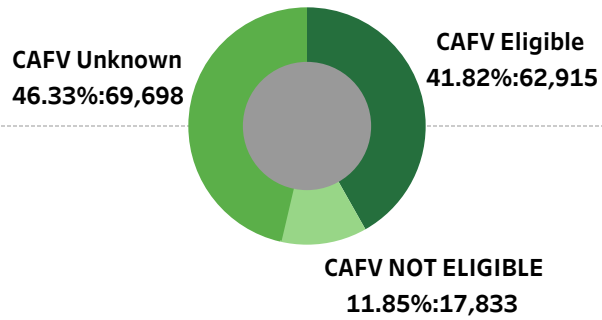
150,446

Clean Alternative Fuel Vehicle (CAV) Eligibility


CAFV Eligible

CAFV NOT ELIGIBLE

CAFV Unknown



Total vehicles by CAFV eligibility



Total vehicles



Clean Alternative Fuel Vehicle (CAFV) Eligibility

- CAFV Eligible
- CAFV NOT ELIGIBLE
- CAFV Unknown

Total vehicle by model

Model	Make	EV Type	Total vehicles	% of Total Total ..
MODEL Y	TESLA	BEV	28,502	18.95%
MODEL 3	TESLA	BEV	27,709	18.42%
LEAF	NISSAN	BEV	13,187	8.77%
MODEL S	TESLA	BEV	7,611	5.06%
BOLT EV	CHEVROLET	BEV	5,733	3.81%
MODEL X	TESLA	BEV	5,114	3.40%
VOLT	CHEVROLET	PHEV	4,890	3.25%
ID.4	VOLKSWAGEN	BEV	2,999	1.99%
NIRO	KIA	BEV	1,854	1.23%
		PHEV	1,022	0.68%
PACIFICA	CHRYSLER	PHEV	2,642	1.76%
WRANGLER	JEEP	PHEV	2,629	1.75%
MUSTANG MACH-E	FORD	BEV	2,619	1.74%
PRIUS PRIME	TOYOTA	PHEV	2,527	1.68%
X5	BMW	PHEV	2,068	1.37%
I3	BMW	BEV	592	0.39%
		PHEV	1,325	0.88%
FUSION	FORD	PHEV	1,829	1.22%
EV6	KIA	BEV	1,644	1.09%
IONIQ 5	HYUNDAI	BEV	1,638	1.09%
C-MAX	FORD	PHEV	1,546	1.03%
RAV4 PRIME	TOYOTA	PHEV	1,525	1.01%
R1T	RIVIAN	BEV	1,357	0.90%
XC90	VOLVO	PHEV	1,233	0.82%
BOLT EUV	CHEVROLET	BEV	1,153	0.77%
E-GOLF	VOLKSWAGEN	BEV	1,075	0.71%
E-TRON	AUDI	BEV	979	0.65%
XC60	VOLVO	PHEV	949	0.63%
PRIUS PLUG-IN	TOYOTA	PHEV	942	0.63%
XC40	VOLVO	BEV	840	0.56%
R1S	RIVIAN	BEV	812	0.54%
500	FIAT	BEV	806	0.54%
CLARITY	HONDA	PHEV	801	0.53%
OUTLANDER	MITSUBISHI	PHEV	790	0.53%
F-150	FORD	BEV	768	0.51%
PS2	POLESTAR	BEV	764	0.51%
I4	BMW	BEV	713	0.47%
GRAND CHEROKEE	JEEP	PHEV	663	0.44%
KONA ELECTRIC	HYUNDAI	BEV	624	0.41%
Q5 E	AUDI	PHEV	615	0.41%
HARDTOP	MINI	BEV	579	0.38%
A3	AUDI	PHEV	574	0.38%
SOLTERRA	SUBARU	BEV	559	0.37%
TAYCAN	PORSCHE	BEV	547	0.36%
SORENTO	KIA	PHEV	526	0.35%
IX	BMW	BEV	491	0.33%
330E	BMW	PHEV	427	0.28%

Total vehicles

1



28,502

Total vehicle by model

Model	Make	EV Type	Total vehicles	% of Total Total ..
SOUL	KIA	BEV	421	0.28%
530E	BMW	PHEV	408	0.27%
SPORTAGE	KIA	PHEV	401	0.27%
CAYENNE	PORSCHE	PHEV	356	0.24%
C40	VOLVO	BEV	341	0.23%
ESCAPE	FORD	PHEV	331	0.22%
EDV	RIVIAN	BEV	314	0.21%
ARIYA	NISSAN	BEV	310	0.21%
Q4	AUDI	BEV	290	0.19%
X3	BMW	PHEV	287	0.19%
TRANSIT	FORD	BEV	269	0.18%
SPARK	CHEVROLET	BEV	249	0.17%
FOCUS	FORD	BEV	239	0.16%
SOUL EV	KIA	BEV	229	0.15%
I-PACE	JAGUAR	BEV	228	0.15%
IONIQ	HYUNDAI	BEV	73	0.05%
		PHEV	140	0.09%
COUNTRYMAN	MINI	PHEV	212	0.14%
KONA	HYUNDAI	BEV	208	0.14%
GLC-CLASS	MERCEDES-BENZ	PHEV	192	0.13%
AIR	LUCID	BEV	190	0.13%
EQS-CLASS SUV	MERCEDES-BENZ	BEV	176	0.12%
EQS-CLASS SEDAN	MERCEDES-BENZ	BEV	171	0.11%
E-TRON SPORTBACK	AUDI	BEV	165	0.11%
EQB-CLASS	MERCEDES-BENZ	BEV	164	0.11%
IONIQ 6	HYUNDAI	BEV	152	0.10%
FORTWO ELECTRIC DRIVE	SMART	BEV	151	0.10%
AVIATOR	LINCOLN	PHEV	143	0.10%
Q5	AUDI	PHEV	140	0.09%
CX-90	MAZDA	PHEV	136	0.09%
SANTA FE	HYUNDAI	PHEV	131	0.09%
BZ4X	TOYOTA	BEV	129	0.09%
TUCSON	HYUNDAI	PHEV	128	0.09%
PANAMERA	PORSCHE	PHEV	124	0.08%
E-TRON GT	AUDI	BEV	121	0.08%
EQE-CLASS SUV	MERCEDES-BENZ	BEV	119	0.08%
S60	VOLVO	PHEV	118	0.08%
OPTIMA	KIA	PHEV	101	0.07%
I8	BMW	PHEV	89	0.06%
B-CLASS	MERCEDES-BENZ	BEV	88	0.06%
CORSAIR	LINCOLN	PHEV	86	0.06%
LYRIQ	CADILLAC	BEV	84	0.06%
NX	LEXUS	PHEV	84	0.06%
Q8	AUDI	BEV	80	0.05%
GV60	GENESIS	BEV	79	0.05%
ELR	CADILLAC	PHEV	77	0.05%
SONATA	HYUNDAI	PHEV	77	0.05%

Total vehicles

1  28,502

Total vehicle by model

Model	Make	EV Type	Total vehicles	% of Total	Total ..
EQE-CLASS SEDAN	MERCEDES-BENZ	BEV	72	0.05%	
FORTWO	SMART	BEV	67	0.04%	
CROSSTREK	SUBARU	PHEV	64	0.04%	
I-MIEV	MITSUBISHI	BEV	59	0.04%	
RAV4	TOYOTA	BEV	57	0.04%	
EQ FORTWO	SMART	BEV	56	0.04%	
RZ 450E	LEXUS	BEV	54	0.04%	
GLE-CLASS	MERCEDES-BENZ	PHEV	45	0.03%	
PRIUS	TOYOTA	PHEV	40	0.03%	
740E	BMW	PHEV	30	0.02%	
ROADSTER	TESLA	BEV	28	0.02%	
V60	VOLVO	PHEV	28	0.02%	
RANGE ROVER SPORT	LAND ROVER	PHEV	27	0.02%	
RS E-TRON GT	AUDI	BEV	27	0.02%	
S90	VOLVO	PHEV	27	0.02%	
RANGE ROVER	LAND ROVER	PHEV	20	0.01%	
G80	GENESIS	BEV	17	0.01%	
KARMA	FISKER	PHEV	17	0.01%	
C-CLASS	MERCEDES-BENZ	PHEV	16	0.01%	
CT6	CADILLAC	PHEV	15	0.01%	
A7	AUDI	PHEV	12	0.01%	
TONALE	ALFA ROMEO	PHEV	12	0.01%	
GV70	GENESIS	BEV	11	0.01%	
S-CLASS	MERCEDES-BENZ	PHEV	11	0.01%	
ACCORD	HONDA	PHEV	9	0.01%	
TRANSIT CONNECT ELECT..	AZURE DYNAMICS	BEV	9	0.01%	
745E	BMW	PHEV	7	0.00%	
CITY	TH!NK	BEV	5	0.00%	
A8 E	AUDI	PHEV	3	0.00%	
WHEEGO	WHEEGO ELECTRIC CARS	PHEV	3	0.00%	
745LE	BMW	PHEV	2	0.00%	
918	PORSCHE	PHEV	1	0.00%	
BENTAYGA	BENTLEY	PHEV	1	0.00%	
FLYING SPUR	BENTLEY	PHEV	1	0.00%	

Total vehicles

1  28,502