

# HR ANALYTICS DASHBOARD

Overall Employees

1470

Attrition

237

Attrition Rate

16.12%

Active Employees

1233

Average Age

36.92

Associates Degree

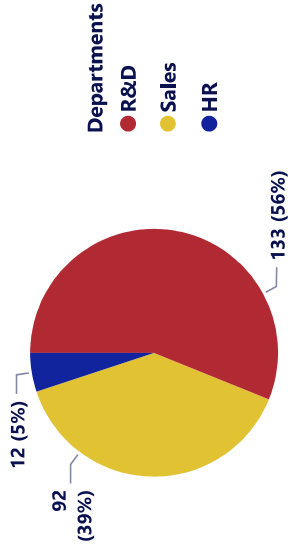
Bachelor's Degree

Doctoral Degree

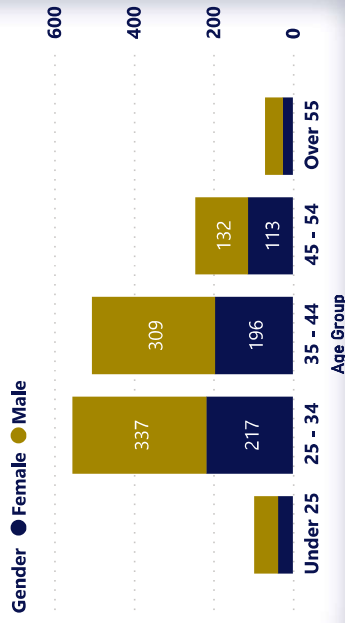
High School

Master's Degree

Attrition by Department



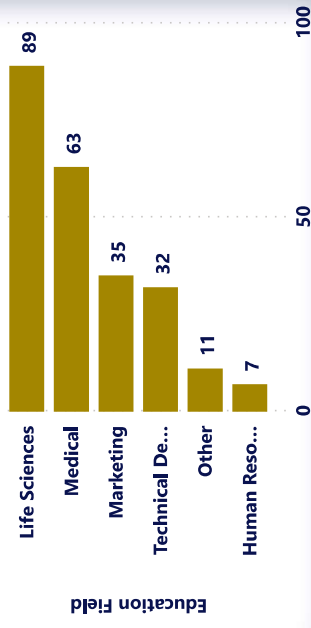
No. of Employees by Age Group



Job Satisfaction

Job Role	1	2	3	4	Total
Healthcare Representative	26	19	43	43	131
Human Resources	10	16	13	13	52
Laboratory Technician	56	48	75	80	259
Manager	21	21	27	33	102
Manufacturing Director	26	32	49	38	145
Research Director	15	16	27	22	80
Research Scientist	54	53	90	95	292
Sales Executive	69	54	91	112	326
Sales Representative	12	21	27	23	83
Total	289	280	442	459	1470

Attrition Rate by Education Field



Attrition Rate by Gender and Age Group

Under 25      25 - 34      35 - 44      45 - 54      Over 55

